CHAPTER

Linear **Functions**

2A Linear Equations and Inequalities

- 2-1 Solving Linear Equations and Inequalities
- 2-2 Proportional Reasoning
- 2-3 Graphing Linear Functions
- Lab Explore Graphs and Windows
- 2-4 Writing Linear Functions
- 2-5 Linear Inequalities in Two **Variables**



2B Applying Linear Functions

- 2-6 Transforming Linear Functions
- 2-7 Curve Fitting with Linear Models
- 2-8 Solving Absolute-Value Equations and Inequalities
- Lab Solve Absolute-Value Equations
- 2-9 Absolute-Value Functions

MULTI-STEP TEST PREP

You can use linear functions to compare data sets based on the tallest buildings in the world, including the Taipei 101 tower.

> go.hrw.com **Chapter Project Online** KEYWORD: MB7 ChProj



W Vocabulary

Match each term on the left with a definition on the right.

- **1.** absolute value
- 2. function
- 3. transformation
- 4. scatter plot
- **A.** a relation in which each first coordinate is paired with exactly one second coordinate
- **B.** a change in the position, size, or shape of a figure
- **C.** the distance from a number to zero on the number line
- **D.** a symbol used to represent a quantity that can change
- **E.** a graph on a coordinate plane with points plotted to represent relationships between data sets

OVER SECTION OF SECTI

Write an equation for each phrase.

- **5.** The sum of a number and 4 times another number is 25.
- **6.** The difference of 3 times a number and 20 is greater than 10.
- **7.** A number divided by 12 is less than 15 divided by the same number.

Solve One-Step Equations

Solve each equation for x.

8.
$$-8 + x = -20$$

9.
$$-12 = -3x$$

10.
$$x - 19 = -12$$

9.
$$-12 = -3x$$
 10. $x - 19 = -12$ **11.** $0.75 = \frac{x}{5}$

Percent Problems

Solve each percent problem.

- **12.** Fifteen is 30% of what number?
- **14.** What percent of 140 is 105?
- **13.** What number is 40% of 140?
- **15.** What number is 150% of 90?

Convert Units of Measure

Convert the units of measure.

- **16.** 12 quarts to gallons
- **17.** 15 feet to yards
- **18.** 1.5 hours to minutes

- **19.** 3.5 gallons to quarts
- **20.** 17 yards to feet
- **21.** 200 minutes to hours

- **22.** 107 centimeters to meters
- **23.** 2.5 kilometers to meters **24.** 50 milliliters to liters

M Absolute Value

Find the absolute value of each expression.

27.
$$|8 - 17 + 9|$$

27.
$$|8 - 17 + 9|$$
 28. $|-0.75 + 0.625|$

Study Guide: Preview

Where You've Been

Previously, you

- used the properties of real numbers and properties of exponents.
- studied relations and functions.
- graphed parent functions.
- explored transformations.

In This Chapter

You will study

- using properties of equality to write and solve linear equations.
- writing and graphing linear functions.
- solving problems involving transformations of the linear parent function.
- transformations of the absolute-value parent function.

Where You're Going

You can use the skills learned in this chapter

- to model data and make predictions in sports, travel, and financial affairs.
- in fields such as health, chemistry, physics, and economics.
- in your future math classes, including Calculus and Statistics.

Key Vocabulary/Vocabulario

absolute-value function	función de valor absoluto
correlation	correlacíon
identity	identidad
indirect measurement	medición indirecta
line of best fit	línea de mejor ajuste
linear function	función lineal
proportion	proporción
rate	tasa
regression	regresión
scale factor	factor de escala
slope	pendiente
<i>y</i> -intercept	intersección con el eje y

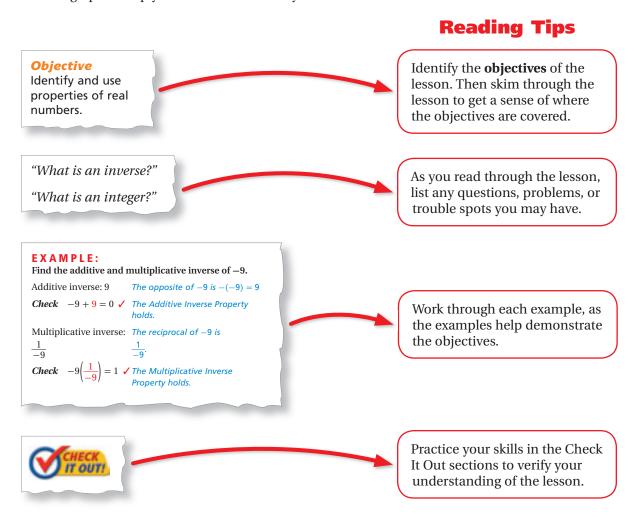
Vocabulary Connections

To become familiar with some of the vocabulary terms in the chapter, consider the following. You may refer to the chapter, the glossary, or a dictionary if you like.

- **1.** What does the word *identical* mean? When do you think an equation might be called an **identity**?
- **2.** How is the word **rate** related to the word **ratio**?
- **3.** What does it mean to *intercept* a message? Why would the value at the crossing location for a line and an axis be called an intercept?
- **4.** The word *regress* means "to go back." How can you use the definition of *regress* to understand **regression** in mathematics?

Reading Strategy: Read a Lesson for Understanding

As you read a lesson, read with a purpose. Lessons are centered on one or two specific objectives given at the top of the first page. Reading with the objectives in mind will help guide you through the lesson. You can use some of the following tips to help you follow the math as you read.



Try This

Use Lesson 1-4 in your textbook to answer each question.

- **1.** What is the objective of the lesson?
- 2. What new terms are defined in the lesson?
- **3.** Fraction bars, square root symbols, and absolute value symbols are all forms of what type of symbol?
- **4.** What skill is being practiced in the first Check It Out problem in the lesson?



Solving Linear Equations

and Inequalities



Objectives

Solve linear equations using a variety of methods.

Solve linear inequalities.

Vocabulary

equation solution set of an equation linear equation in one variable identity contradiction inequality

Who uses this?

A hot-air balloonist can use linear equations to calculate the average speed needed to set a world record. (See Example 1.)

An **equation** is a mathematical statement that two expressions are equivalent. The solution set of an **equation** is the value or values of the variable that make the equation true. A linear equation in one **variable** can be written in the form ax = b, where a and b are constants and $a \neq 0$.



Linear Equations in One Variable

$$4x = 8$$
$$3x - \frac{2}{3}x = -9$$

$$2x - 5 = 0.1x + 2$$

Nonlinear Equations

$$3\sqrt{x} + 1 = 32$$

$$\frac{2}{r^2} = 41$$

$$3 - 2^{x} = -5$$

Notice that the variable in a linear equation is not under a radical sign and is not raised to a power other than 1. The variable is also not an exponent and is not in a denominator.

Solving a linear equation requires isolating the variable on one side of the equation by using the properties of equality.



Properties of Equality

For all real numbers a, b and c,

WORDS	NUMBERS	ALGEBRA
Addition		
If you add the same quantity to both sides of an equation, the equation will still be true.	3 = 3 $3 + 2 = 3 + 2$	a = b $a + c = b + c$
Subtraction		
If you subtract the same quantity from both sides of an equation, the equation will still be true.	3 = 3 $3 - 2 = 3 - 2$	a = b $a - c = b - c$
Multiplication		
If you multiply both sides of an equation by the same quantity, the equation will still be true.	3 = 3 3(2) = 3(2)	a = b a c = b c
Division		
If you divide both sides of an equation by the same nonzero quantity, the equation will still be true.	$3 = 3$ $\frac{3}{2} = \frac{3}{2}$	$a = b$ If $c \neq 0$, $\frac{a}{c} = \frac{b}{c}$

To isolate the variable, perform the inverse, or opposite, of every operation in the equation on both sides of the equation. Do inverse operations in the reverse order of the order of operations.

EXAMPLE



Travel Application

Steve Fossett set a 24-hour hot-air balloon record of 3186.8 miles on July 1, 2002. Suppose a balloonist has traveled 1239 miles in 10.5 hours. What speed would the balloonist need to average during the remaining 13.5 hours to tie the record?

Let *v* represent the speed in miles per hour the balloonist will need to average.

Model

distance already traveled plus average speed times time remaining hours =
$$\frac{\text{total}}{\text{distance}}$$
 = $\frac{1239}{\text{total}}$ + $\frac{v}{\text{total}}$ + $\frac{13.5}{\text{total}}$ = $\frac{3186.8}{\text{total}}$

Solve
$$1239 + 13.5v = 3186.8$$

 -1239 -1239 Subtract 1239 from both sides.
 $\frac{13.5v}{13.5} = \frac{1947.8}{13.5}$ Divide both sides by 13.5.
 $v \approx 144.3$

The balloonist must average about 144.3 mi/h for the remaining 13.5 hours.



1. Stacked cups are to be placed in a pantry. One cup is 3.25 in. high and each additional cup raises the stack 0.25 in. How many cups fit between two shelves 14 in. apart?

EXAMPLE 2

Solving Equations with the Distributive Property

Solve
$$5(y-7) = 25$$
.

Method 1

The quantity (y-7) is multiplied by 5, so divide by 5 first.

by 5, so divide by 5 lifst.

$$\frac{5(y-7)}{5} = \frac{25}{5}$$
 Divide both sides by 5.

$$y-7 = 5$$

$$\frac{+7}{5} + \frac{7}{4}$$
 Add 7 to both sides.

$$y = 12$$

$$5y-35 = 25$$
 Distribute 5.

$$\frac{+35}{5} + \frac{43}{5}$$
 Add 35 to both sides.

$$\frac{5y}{5} = \frac{60}{5}$$
 Divide both sides by 5.

$$y = 12$$

Check
$$5(y-7) \mid 25$$

 $5(12-7) \mid 25$
 $5(5) \mid 25$
 $25 \mid 25 \checkmark$

Method 2

Distribute before solving.

$$5y - 35 = 25$$

$$+35$$

$$5y = 60$$

$$5y = 60$$

$$5y = 60$$

$$\frac{5y}{5} = \frac{60}{5}$$

$$y = 12$$
Divide both sides by 5.



Solve. **2a.**
$$3(2-3p)=42$$
 2b. $-3(5-4r)=-9$

2b.
$$-3(5-4r)=-9$$

If there are variables on both sides of the equation, (1) simplify each side. (2) collect all variable terms on one side and all constant terms on the other side. (3) isolate the variable as you did in the previous problems.

EXAMPLE 3 Solving Equations with Variables on Both Sides

Solve 6y + 21 + 7 = 4y - 20 + 5y.

$$6y + 28 = 9y - 20$$
 Simplify each side by combining like terms.

$$28 = 3y - 20$$
 Subtract.

$$\frac{48}{3} = \frac{3y}{3}$$
 Isolate the variable.
$$16 = y$$

Check Substitute 16 for y on both sides of the the original equation. You can use a calculator to make sure they are equal.



3. Solve
$$3(w+7) - 5w = w + 12$$

You have solved equations that have a single solution. Equations may also have infinitely many solutions or no solution.

An equation that is true for all values of the variable, such as x = x, is an **identity**. An equation that has no solution, such as 3 = 5, is a contradiction because there are no values that make it true.

EXAMPLE

4 Identifying Identities and Contradictions

Solve.

A
$$3x + 4x + 5 = 7x + 5$$

 $7x + 5 = 7x + 5$ Simplify.
 $-7x = -7x$
 $5 = 5$ Identity

The solution set is all real numbers, or \mathbb{R} .

$$8(y+7) = 6y - 8 + 2y$$

$$8y + 56 = 8y - 8$$

$$-8y = -8y$$

$$56 = -8 \times Contradiction$$

The equation has no solution. The solution set is the *empty* set, which is represented by the symbol Ø.



4a.
$$5(x-6) = 3x - 18 + 2x$$

4a.
$$5(x-6) = 3x - 18 + 2x$$
 4b. $3(2-3x) = -7x - 2(x-3)$

An **inequality** is a statement that compares two expressions by using the symbols <, >, \le , \ge , or \ne . The graph of an inequality is the solution set, the set of all points on the number line that satisfy the inequality.

The properties of equality are true for inequalities, with one important difference. If you multiply or divide both sides by a negative number, you must reverse the inequality symbol.



For all real numbers a, b, and c,

WORDS	NUMBERS	ALGEBRA
If you multiply both sides of an inequality by the same negative quantity and reverse the inequality symbol, the inequality will still be true.	4 < 6 $4(-2) > 6(-2)$ $-8 > -12$	a < b If c < 0, ac > bc
If you divide both sides of an inequality by the same negative quantity and reverse the inequality symbol, the inequality will still be true.	$ \begin{array}{c} 4 < 6 \\ \hline 4 > \frac{6}{-2} \\ -2 > -3 \end{array} $	$a < b$ If $c < 0$, $\frac{a}{c} > \frac{b}{c}$

These properties also apply to inequalities expressed with >, \geq , and \leq .

EXAMPLE

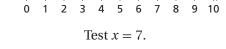
Solving Inequalities

Solve and graph 9x + 4 < 12x - 11.

To check an inequality,

- the value being compared with x (5 in Example 5),
- a value less than that, and
- a value greater than that.

Check Test values in the original inequality:



$$9(0) + 4 \stackrel{?}{<} 12(0) - 11 \quad 9(5) + 4 \stackrel{?}{<} 12(0)$$

$$9(0) + 4 \stackrel{?}{<} 12(0) - 11$$
 $9(5) + 4 \stackrel{?}{<} 12(5) - 11$ $9(7) + 4 \stackrel{?}{<} 12(7) - 11$

$$4 < -11 \, \text{X}$$
 $49 < 49 \, \text{X}$ $67 < 73 \, \checkmark$

Test x = 5.

So 0 is not a solution. So 5 is not a solution. So 7 is a solution.



Test x = 0.

5. Solve and graph $x + 8 \ge 4x + 17$.

THINK AND DISCUSS

- **1.** Give an example of an equation containing 3x that has no solution and another containing 3x with all real numbers as solutions.
- **2.** Explain why you must reverse the inequality symbol in an expression when you multiply by a negative number. Use the inequality -3 < 3 as an example.



GET ORGANIZED Copy and complete the graphic organizer. Note the similarities and differences in the properties and methods you use.

Similarities

Solving Equations and Inequalities

Differences



GUIDED PRACTICE

1. Vocabulary The statement 4 = 4 is a(n)? . (*identity* or *contradiction*)

SEE EXAMPLE p. 91

2. Consumer Economics Shanti has just joined a DVD rental club. She pays a monthly membership fee of \$4.95, and each DVD rental is \$1.95. If Shanti's budget for DVD rentals in a month is \$42, how many DVDs can Shanti rent in her first month if she doesn't want to go over her budget?

SEE EXAMPLE

Solve.

3.
$$8(x-5)=72$$

4.
$$1.5(x-4) = 9.6$$
 5. $-27 = 3(x-3)$

5.
$$-27 = 3(x - 3)$$

6.
$$5 - 4c = c + 20$$

7.
$$24 + 7x = -4x - 9$$

SEE EXAMPLE 3 6.
$$5-4c=c+20$$
 7. $24+7x=-4x-9$ **8.** $3(x-5)=5x+9$

2 **9.**
$$x =$$

9.
$$x = -2(x - 3)$$

10.
$$(t-3)7 = 6t + 21$$

9.
$$x = -2(x-3)$$
 10. $(t-3)7 = 6t + 21$ **11.** $-0.5(r-2) = -r - 2$

12.
$$-4t + 1 = 3t + 1 - 7$$

13.
$$2(3x+1) = 3(2x+1)$$

12.
$$-4t+1=3t+1-7t$$
 13. $2(3x+1)=3(2x+1)$ **14.** $2(3n+3)-9=6n$

15.
$$2h + 4 - 5h = -3h + 6$$

16.
$$4(2-6m)=6(2-4m)$$

15.
$$2h + 4 - 5h = -3h + 4$$
 16. $4(2 - 6m) = 6(2 - 4m)$ **17.** $0.5(-8p + 1) = -4p + 1$

SEE EXAMPLE 5

Solve and graph.

p. 93 **18.**
$$5x - 12 > 8$$

19.
$$62 - 18x < 20$$

20.
$$23 + 3x \le 15 - x$$

PRACTICE AND PROBLEM SOLVING

- **Independent Practice** See **Exercises** Example 1 21 22-26 2 3 27-31 32-36 4 37-39 5
- **Extra Practice** Skills Practice p. S6 Application Practice p. \$33

21. Aerospace A pen floating in the weightlessness of space is 30 inches above the floor of the space capsule and is rising at 1.5 inches per second. In how many seconds will it reach the 6-foot-high ceiling?

Solve.

22.
$$-30 = 6(x - 3)$$

23.
$$5(x-8) - (x+6) = 18$$

24.
$$2(x+4) - 5(x-3) = 32$$

25.
$$\frac{1}{3}(2x-7)=4$$

26.
$$3x - 8(3 - x) = 53$$

27.
$$6n - 7 = 2n + 17$$

28.
$$3n - 40 = \frac{1}{2}n + 35$$

29.
$$5(x-4)-1=-7x+3$$

30.
$$12x + 20 = 6(x + 4)$$

31.
$$8t + 11 - 6t = 5t + 35$$

22.
$$-30 = 6(x - 3)$$
 23. $5(x - 8) - (x + 6) = 18$ **24.** $2(x + 4) - 5(x - 3) = 32$ **25.** $\frac{1}{3}(2x - 7) = 4$ **26.** $3x - 8(3 - x) = 53$ **27.** $6n - 7 = 2n + 17$ **28.** $3n - 40 = \frac{1}{2}n + 35$ **29.** $5(x - 4) - 1 = -7x + 3$ **30.** $12x + 20 = 6(x + 4)$ **31.** $8t + 11 - 6t = 5t + 35$ **32.** $2x + 4(x + 1) = 6\left(x + \frac{2}{3}\right)$ **33.** $8 = -8x + 4(4 + 2x)$

34.
$$-4(2n-5) = -8n-20$$

34.
$$-4(2n-5) = -8n-20$$
 35. $9(3-2x) = -6(3x-5)$ **36.** $4x-2(3+2x) = -6$

36.
$$4x - 2(3 + 2x) = -6$$

Solve and graph.

37.
$$-3x + 8 \le 14$$

38.
$$3(x-1) > 7(x+3)$$

38.
$$3(x-1) > 7(x+3)$$
 39. $5(x-2) \ge 4(2x+6) + 2$

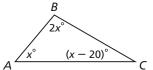
- **40.** Business Pat is paid a salary of \$500 a month plus a commission of 15% of the value of the jewelry she sells. Find the value of the jewelry Pat must sell in a month to earn at least \$2000.
- **41. Economics** In 1902, 44 loaves of bread cost the same amount as 1 loaf of bread in 2006. If a loaf of bread in 2006 costs \$1.72 more than in 1902, find the cost of a loaf of bread in 1902.
- **42. Football** In 2004, three wide receivers for the Indianapolis Colts caught a total of 37 touchdown passes. Reggie Wayne caught 2 more than Brandon Stokely, and Marvin Harrison caught 3 more than Reggie Wayne. How many touchdown passes did each receiver catch?

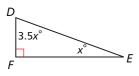
- **43.** Technology A digital answering machine has a total capacity of 32 min for the personal announcement and incoming messages. Incoming messages are limited to 3 min each, and the announcement is 30 s long.
 - **a.** Find the possible number of 3 min messages the machine can record.
 - **b.** The average length of an incoming message is 1.5 min. How many messages of average length can the machine record?
 - c. What If...? A friend has left 2 maximum length messages on your machine. In addition you have 5 minutes worth of saved messages. How many more average length messages can your machine record?

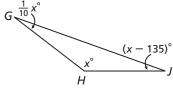
Geometry Find the measure of each angle in the triangles below. (*Hint:* The sum of angle measures in a triangle is 180°.)















Shakespeare's plays have been made into more than 500 movies and television shows. Source: IMDB.com

- Literature William Shakespeare wrote 37 plays, including tragedies, comedies, and histories. He wrote the same number of tragedies and histories, but the number of comedies he wrote is 3 less than twice the number of tragedies. How many of each type of play did Shakespeare write?
- **48.** Chemistry As an experiment, a student filled a water glass with 5 in. of water. The chart shows the height of the water after each day.
 - a. How much water evaporates each day?
 - **b.** When will the height of the water drop below 2.5 in.?
 - **c.** If the pattern continued, what would the height of the water be after 30 days? Is this reasonable in the context of the problem?
- **49.** Critical Thinking What values of k make the equation 2(x-k) = 2x + 20 an identity? What
- Height of water (in.) 4.6 2 Day

Evaporation of Water

- values of *k* make the equation a contradiction? **50. Critical Thinking** Does an inequality of the
- form ax > b always, sometimes, or never give a solution of the form x > c? Give examples to support your answer.



51. Write About It How do you recognize when an equation has no real solution or an infinite number of solutions?



- **52.** This problem will prepare you for the Multi-Step Test Prep on page 132. There are 360° of longitude at the equator.
 - **a.** The length of a nautical mile initially represented $\frac{1}{60}$ degree of longitude at the equator, and is very close to that measurement today. How many nautical miles is the circumference of the earth at the equator?
 - **b.** The circumference of the earth at the equator is 24,901.55 common or *statute* miles. Is the length of a nautical mile longer or shorter than a statute mile? Explain.



53. If 5 + 3x = 17, then which equation is true?

(A) $x = \frac{5 - 17}{3}$ (B) $x = \frac{17 - 3}{5}$ (C) $x = \frac{17 - 5}{3}$ (D) $x = \frac{3 - 17}{5}$

(A)
$$x = \frac{5-17}{3}$$

- **54.** Which expression does NOT simplify to a? (for $a \neq 0$, for $b \neq 0$)

$$\bullet$$
 $(a \div b) \cdot b$

$$(\mathbf{H} \cdot (\mathbf{a} \cdot \mathbf{b}) \div \mathbf{b})$$

$$\bigcirc$$
 $(a+b)-b$

55. Bob has 3 times as much money as Amy has, and Sam has \$5 more than Bob has. Bob, Amy, and Sam have a total of \$75. Which equation can be used to find out how much money Amy has?

$$(A)$$
 $x + 3x + (x - 5) = 75$

(A)
$$x + 3x + (x - 5) = 75$$
 (C) $x + 3x + (3x - 5) = 75$ (B) $x + 3x + (x + 5) = 75$ (D) $x + 3x + (3x + 5) = 75$

B
$$x + 3x + (x + 5) = 75$$

①
$$x + 3x + (3x + 5) = 75$$

56. If the perimeter of the rectangle can be at most 100 feet, which inequality can be used to find the width?

(F)
$$W + (W + 5) \le 100$$

$$\mathbf{H}$$
 w + (w + 5) \geq 100

G
$$2w + 2(w + 5) \le 100$$

(F)
$$w + (w + 5) \le 100$$
 (H) $w + (w + 5) \ge 100$ (G) $2w + 2(w + 5) \le 100$ (J) $2w + 2(w + 5) \ge 100$



57. Gridded Response If 12 = 15 - 2x, find the value of 8x.

CHALLENGE AND EXTEND

Solve and graph.

58.
$$\frac{3x-5}{8} - \frac{4-5x}{5} > \frac{3-2x}{4}$$

59.
$$8(x-1) \le 4(2+2x)$$

- **60.** Is the statement $4(x-2) \neq 2(-4+2x)$ an identity or a contradiction? Explain.
- **61. Estimation** There are 90 people in line at a theme park ride. Every 5 minutes, 40 people get on the ride and 63 join the line. Estimate how long it would take for 600 people to be in line. About how long will the 600th person have to wait?

SPIRAL REVIEW

Simplify each expression. (Lesson 1-3)

62.
$$\sqrt{75}$$

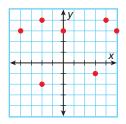
63.
$$\sqrt{90} + \sqrt{250}$$
 64. $\frac{\sqrt{68}}{22}$

64.
$$\frac{\sqrt{68}}{22}$$

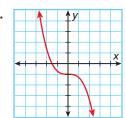
65.
$$\frac{5\sqrt{12}}{\sqrt{5}}$$

Determine whether each relation is a function. (Lesson 1-6)

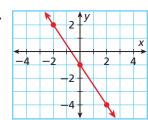
66.



67.



68.



69. Economics The table shows the federal minimum wage at four-year intervals. Is minimum wage a function of year? Explain. (Lesson 1-6)

Federal Minimum Wage					
Year	1988	1992	1996	2000	2004
Minimum Wage	\$3.35	\$4.25	\$4.75	\$5.15	\$5.15



Proportional Reasoning

Objective

Apply proportional relationships to rates, similarity, and scale.


Vocabulary

ratio proportion rate similar indirect measurement

Who uses this?

Rock climbers can use proportions to indirectly measure the height of cliffs. (See Example 5.)

Recall that a **ratio** is a comparison of two numbers by division and a **proportion** is an equation stating that two ratios are equal. In a proportion, the cross products are equal.





Cross Products Property


WORDS	NUMBERS	ALGEBRA
The cross products of a proportion are equal.	$\frac{3}{5} = \frac{9}{15}$ $3(15) = 5(9)$ $45 = 45$	For real numbers a , b , c , and d , where $b \neq 0$ and $d \neq 0$: If $\frac{a}{b} = \frac{c}{d}$, then $ad = bc$.

If a proportion contains a variable, you can cross multiply to solve for the variable. When you set the cross products equal, you create a linear equation that you can solve by using the skills that you learned in Lesson 2-1.

EXAMPLE

Solving Proportions

Solve each proportion.



In $a \div b = c \div d$, b and c are the means, and a and d are the extremes. In a proportion, the product of the means is equal to the product of the extremes.



$$\begin{array}{c|c}
9 & 13.5 \\
\hline
22 & x \\
\hline
9 & 13.5
\end{array}$$

$$297 = 9x$$
 Set cross products equal.

$$\frac{97}{9} = \frac{9x}{9}$$
 Divide both sides.
$$33 = x$$

$$\frac{512}{16} = \frac{64}{w}$$

$$\frac{512}{16} = \frac{64}{w}$$

$$\frac{512w}{512} = \frac{1024}{512}$$

$$w = 2$$



Solve each proportion.

1a.
$$\frac{y}{12} = \frac{77}{84}$$

1b.
$$\frac{15}{x} = \frac{2.5}{7}$$

Because percents can be expressed as ratios, you can use the proportion $\frac{\text{percent}}{100} = \frac{\text{part}}{\text{whole}}$ to solve percent problems.

EXAMPLE 2 Solving Percent Problems

A college brochure states that 11.5% of the students attending the college are majoring in engineering. If 2400 students are attending the college, how many are majoring in engineering?

You know the percent and the total number of students, so you are trying to find the part of the whole (the number of students who are majoring in engineering).

Percent is a ratio that means per hundred. For example:

$$30\% = 0.30 = \frac{30}{100}$$

$$\frac{\text{Method 1 Use a proportion.}}{100} = \frac{\frac{\text{part}}{\text{whole}}}{\text{whole}}$$

$$\frac{11.5}{100} = \frac{x}{2400}$$

$$11.5(2400) = 100x$$
 Cross

$$\frac{27600}{100} = x \qquad \begin{array}{c} \text{multiply.} \\ \text{Solve for x.} \end{array}$$

$$x = 276$$

Method 2 Use a percent equation

$$11.5\% = 0.115$$
 Divide the percent by 100.

$$0.115 \cdot 2400 = x$$

$$276 = x$$

So 276 students at the college are majoring in engineering.



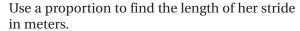
2. At Clay High School, 434 students, or 35% of the students, play a sport. How many students does Clay High School have?

A rate is a ratio that involves two different units. You are familiar with many rates, such as miles per hour (mi/h), words per minute (wpm), or dollars per gallon of gasoline. Rates can be helpful in solving many problems.

EXAMPLE

Fitness Application

A pedometer measures how far a jogger has run. To set her pedometer, Rita must know her stride length. Rita counts 328 strides as she runs once around a 400 m track. A meter is about 39.37 in. How long is her stride in inches?



$$\frac{400 \text{ m}}{328 \text{ strides}} = \frac{x \text{ m}}{1 \text{ stride}}$$

Write both ratios in the form meters

$$400 = 328 x$$

Find the cross products.

$$x \approx 1.22 \text{ m}$$

Convert the stride length to inches.

$$\frac{1.22\,\text{m}}{1\,\text{stride length}}$$
 • $\frac{39.37\,\text{in.}}{1\,\text{m}} \approx \frac{48\,\text{in.}}{1\,\text{stride length}}$ $\approx \frac{39.37\,\text{in.}}{1\,\text{m}}$ is the conversion factor.

factor.

Rita's stride length is approximately 48 inches.



3. Luis ran the same 400 m track in 297 strides. Find his stride length in inches.

Similar figures have the same shape but not necessarily the same size. Two figures are **similar** if their corresponding angles are congruent and corresponding sides are proportional.

EXAMPLE

Geometry

Reading Math

The ratio of the corresponding side lengths of similar figures is often called the *scale factor*.

Scaling Geometric Figures in the Coordinate Plane

 $\triangle ABC$ has vertices A(0,0), B(8,4), and C(8,0). $\triangle ADE$ is similar to $\triangle ABC$ with a vertex at E(2,0). Graph $\triangle ABC$ and $\triangle ADE$ on the same grid.

Step 1 Graph $\triangle ABC$. Then draw \overline{AE} .

Step 2 To find the height of $\triangle ADE$, use a proportion.

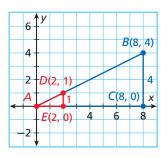
$$\frac{\text{width of }\triangle ADE}{\text{width of }\triangle ABC} = \frac{\text{height of }\triangle ADE}{\text{height of }\triangle ABC}$$

$$\frac{2}{8} = \frac{x}{4}$$

$$8x = 8$$
, so $x = 1$

Step 3 To graph $\triangle ADE$, first find the coordinates of *D*.

The height is 1 unit, and the width is 2 units, so the coordinates of D are (2, 1).





4. $\triangle DEF$ has vertices D(0, 0), E(-6, 0), and F(0, -4). $\triangle DGH$ is similar to $\triangle DEF$ with a vertex at G(-3, 0). Graph $\triangle DEF$ and $\triangle DGH$ on the same grid.

Indirect measurement uses known lengths, similar figures, and proportions to measure objects that cannot easily be measured.

EXAMPLE

Recreation Application

A rock climber wants to know the height of a cliff. The climber measures the shadow of her friend, who is 5 feet tall and standing beside the cliff, and measures the shadow of the cliff. If the friend's shadow is 4 feet long and the cliff's shadow is 60 feet long, how tall is the cliff?

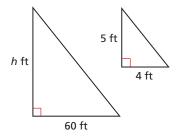
Sketch the situation. The triangles formed by using the shadows are similar, so the rock climber can use a proportion to find h the height of the cliff.

$$\frac{4}{5} = \frac{60}{h}$$
 shadow of friend height of friend height of cliff

$$4h = 300$$

$$h = 75$$

The cliff is 75 feet high.





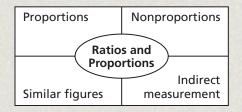
5. A 6-foot-tall climber casts a 20-foot-long shadow at the same time that a tree casts a 90-foot-long shadow. How tall is the tree?

THINK AND DISCUSS

- 1. Use algebra to explain why equal cross products imply that two ratios are equal.
- **2.** How is it possible to find a length or distance without physically measuring it?



3. GET ORGANIZED Copy and complete the graphic organizer. In each box, write examples of each item that relate to the concept of proportion.



Exercises



GUIDED PRACTICE

1. Vocabulary Miles per hour is a(n) ? . (rate, ratio, or indirect measurement)

SEE EXAMPLE

Solve each proportion.

2.
$$\frac{6.4}{x} = \frac{2}{3}$$

3.
$$\frac{2}{13} = \frac{n}{52}$$

2.
$$\frac{6.4}{x} = \frac{2}{3}$$
 3. $\frac{2}{13} = \frac{n}{52}$ **4.** $\frac{4}{14} = \frac{24}{x}$ **5.** $\frac{\frac{1}{3}}{3} = \frac{6}{t}$

5.
$$\frac{\frac{1}{3}}{3} = \frac{6}{t}$$

6.
$$\frac{8}{x} = \frac{5}{12}$$

7.
$$\frac{4}{9} = \frac{x}{45}$$

8.
$$\frac{-2}{5} = \frac{18}{x}$$

6.
$$\frac{8}{x} = \frac{5}{12}$$
 7. $\frac{4}{9} = \frac{x}{45}$ **8.** $\frac{-2}{5} = \frac{18}{x}$ **9.** $\frac{x}{-15} = \frac{63}{45}$

SEE EXAMPLE p. 98

10. School A college brochure claims that 24% of the students attending the college are majoring in business. If there are 420 students at the college who are majoring in business, how many students are attending the college?

SEE EXAMPLE

11. Travel Jesse drove from Los Angeles to Las Vegas, a distance of 463 km. He used 12 gal of gas on the trip. Find the gas mileage in miles per gallon of Jesse's car. (Hint: $1 \text{ km} \approx 0.62 \text{ mi}$

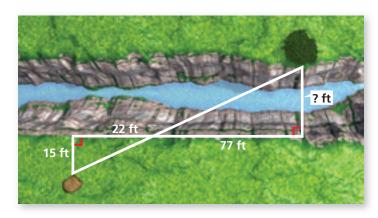
SEE EXAMPLE

p. 98

12. Geometry $\triangle ABC$ has vertices A(0,0), B(0,8), and C(-6,8). $\triangle ADE$ is similar to $\triangle ABC$ with a vertex at D(0,4). Graph $\triangle ABC$ and $\triangle ADE$ on the same grid.

SEE EXAMPLE p. 99

13. Surveying A surveyor uses similar triangles to measure the distance across a canyon. What is the distance across the canyon, according to the diagram?



PRACTICE AND PROBLEM SOLVING

Independent Practice See For **Exercises** Example 14-17 1 18 2 19 3 20 4

Solve each proportion.

14.
$$\frac{55}{200} = \frac{143}{n}$$
 15. $\frac{1.24}{3} = \frac{y}{15}$ **16.** $\frac{22}{11} = \frac{7}{x}$ **17.** $\frac{0.1}{x} = \frac{1.1}{110}$

16.
$$\frac{22}{11} = \frac{7}{x}$$

17.
$$\frac{0.1}{x} = \frac{1.1}{110}$$

18. Business A quality control inspector has found that 3.2% of the garments produced at Standard Garments contain a defect. If Standard Garments produces 4117 garments in one day, how many of those garments are expected to have a defect?

Extra Practice Skills Practice p. S6 Application Practice p. S33

5

21

19. Communication Latanya made a 17-minute phone call from her hotel in France and was charged 17 euro. At the time, \$1 was worth 0.82 euro. Find the cost per minute of the call in dollars.



- **20.** Geometry $\triangle ABC$ has vertices A(0,0), B(6,0), and C(6,-4.5). $\triangle ADE$ is similar to $\triangle ABC$ with a vertex at D(8, 0). Graph $\triangle ABC$ and $\triangle ADE$ on the same grid.
 - 21. Measurement A basketball rim 10 ft high casts a shadow 15 ft long. At the same time, a nearby building casts a shadow that is 54 ft long. How tall is the building?

22.
$$\frac{4}{9} = \frac{r+3}{45}$$

23.
$$\frac{2.8}{1.5} = \frac{t}{0.09}$$

22.
$$\frac{4}{9} = \frac{r+3}{45}$$
 23. $\frac{2.8}{1.5} = \frac{t}{0.09}$ **24.** $\frac{9+m}{5} = \frac{15}{4}$ **25.** $\frac{2}{u-5} = \frac{6}{9}$

25.
$$\frac{2}{u-5} = \frac{6}{9}$$

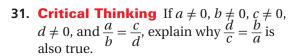
26.
$$\frac{12}{27} = \frac{3r}{3}$$

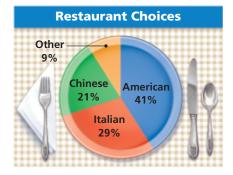
26.
$$\frac{12}{27} = \frac{3r}{3}$$
 27. $\frac{-11}{0.11h} = \frac{10}{3}$ **28.** $\frac{25}{75} = \frac{80}{5x}$ **29.** $\frac{0}{17} = \frac{0.5x}{170}$

28.
$$\frac{25}{75} = \frac{80}{5x}$$

29.
$$\frac{0}{17} = \frac{0.5x}{170}$$

30. Food A sample of students was asked what type of restaurant they visit most often. Their answers are shown in the circle graph. If 126 students chose Chinese restaurants. how many students were polled?

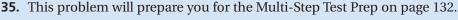




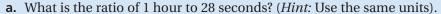
- **32. What if...?** Suppose you double the lengths of the sides of a rectangle.
 - a. What is the relationship between the perimeter of the new rectangle and the perimeter of the original rectangle?
 - **b.** What is the relationship between the area of the image and the area of the preimage?
- **33. Critical Thinking** In a film, the 555-feet-tall Washington Monument casts a 100-feet-long shadow, whereas the main character in the film casts a 4 feet-long shadow nearby. Why is this considered a film "goof"?
- **34. Estimation** The distance from La Paz to Cabo San Lucas on Mexico's Baja Peninsula is 92 miles, or 148 kilometers.
 - **a.** The red bar representing the scale of the map represents approximately how many miles?
 - **b.** About how many kilometers is El Pescadero from Los Barilles?

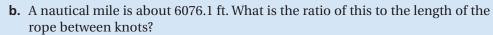




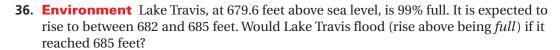


Nautical speed was once measured by throwing a rope into the water from the ship. The rope had knots every 47 ft 3 in., and its wedge-shaped end would "grab" the water. The speed was the number of rope knots that went into the water while a 28 s hourglass ran down.

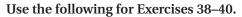




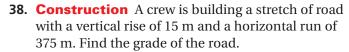
c. What proportion might have been set up to determine the correct length of rope between knots?



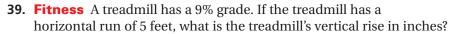
37. Chemistry There are about 1,400,000 drops in 25 gallons of a liquid. What percent of a gallon is a single drop?



Grade is a measure of the steepness of surfaces, such as roads and ramps. Grade is expressed as a percent based on the ratio $\frac{\text{vertical rise}}{\text{horizontal run}}$. For example, a ramp that is 5 feet long and rises 1 foot has a grade of $\frac{1}{5}$, or 20%.








40. Accessibility The Americans with Disabilities Act set the maximum grade for wheelchair-accessible ramps at $8\frac{1}{3}\%$. What is the minimum horizontal run in feet required for a ramp designed to rise 30 inches?

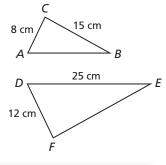
41. Geometry In the diagram shown, $\triangle ABC$ is similar to $\triangle DEF$. Find the lengths of sides \overline{AB} and \overline{EF} .



model train gauge in the United States. The name may have originally meant "Half-O," because it was thought to be about half the size of an O gauge, another model train gauge.

Hobbies Use the information about model trains to complete the table.

	Railroad Gauge	Scale Length (in.)	Actual Length (ft)
42.	0	96	
43.		36	261
44.	S		80
45.	НО	20	



Model Trains				
Railroad Gauge	НО	0	S	
Model Scale	<u>1</u> 87	1 48	<u>1</u> 64	

- **46.** Show that if $b \neq 0$, $d \neq 0$, and $\frac{a}{b} = \frac{c}{d}$, then $\frac{a+b}{b} = \frac{c+d}{d}$.
- **47. Write About It** Explain how to justify the Cross Products Property by using the Multiplication Property of Equality.



48. Chemistry The energy output from a chemical reaction depends on the amount of chemicals used. The table shows this relationship. What is a reasonable amount of energy from the reaction of 40 moles of the chemical?

Energy Output of a Chemical Reaction						
Amount of Chemical (moles) 5 8 12 15						
Energy Output (joules)	29.89	48.01	71.96	90.12		

- A 120 joules
- **B** 160 joules
- © 240 joules
- ① 300 joules
- **49. Technology** A 38 MB file is downloading from the Internet at a constant rate. After 1 min, 18% of the file has downloaded. About how much more time should the download take?
 - (F) 5.6 min
- **G** 4.6 min
- (H) 6.75 min
- ① 2.1 min
- **50.** A blueprint uses a scale of $\frac{1}{4}$ inch equals 1 foot. A wall on the drawing measures $4\frac{1}{2}$ inches long. How long will the wall be in the actual building?
 - $\stackrel{-}{\mathbb{A}}$ $\frac{11}{8}$ feet
- B 9 feet
- © 16 feet
- D 18 feet

- **51. Geometry** In a circle graph, how many degrees does 1% represent?
 - (F) 1°
- **G** 3.6°
- (H) 6°

CHALLENGE AND EXTEND

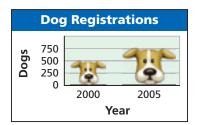
52.
$$\frac{-2}{x+5} = \frac{8}{x-3}$$

53.
$$\frac{h+4}{9} = \frac{h-3}{4}$$

52.
$$\frac{-2}{x+5} = \frac{8}{x-3}$$
 53. $\frac{h+4}{9} = \frac{h-3}{4}$ **54.** $\frac{n-2}{4} = \frac{3n+3}{18}$ **55.** $\frac{z}{12.8} = \frac{5}{z}$

55.
$$\frac{z}{12.8} = \frac{5}{z}$$

- **56.** Construction A concrete mix has the ratio 1 part cement, 2 parts water, and 3 parts sand. How much water can be used if 78 kg of sand and 21 kg of cement are available? How much concrete can be made?
- **57. Critical Thinking** The graph intends to show the increase in the number of dogs registered. Do the icons accurately represent the data? Justify your answer.



SPIRAL REVIEW

Convert each measure using the given units.

(Previous course)

58.
$$\frac{1}{5}$$
 h = \mathbf{m} min

61.
$$3.5 \text{ m} = \boxed{\text{cm}}$$

63.
$$25 \text{ mL} = \Box \text{ L}$$

Name the three-dimensional figure that each real-world object models. (Previous course)

- 64. tennis ball
- 65. megaphone
- 66. pad of paper
- **67**. unsharpened pencil

Identify the parent function for h from its function rule. Describe what transformation of the parent function it represents. (Lesson 1-9)

68.
$$h(x) = x^2 - 10$$

69.
$$h(x) = 3x + 4$$

70.
$$h(x) = 2x^3$$

71.
$$h(x) = -\sqrt{x+1}$$



Percent Increase and Decrease

See Skills Bank page S56 Recall that a percent is a ratio that compares a number to 100. A proportion is a statement of two equal ratios. Review the percent change formulas below.

Percent Increase

$\frac{\text{new measure}}{\text{original measure}} = \frac{100 + \text{percent increase}}{100}$

Percent Decrease

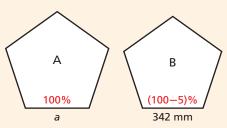
$$\frac{\text{new measure}}{\text{original measure}} = \frac{100 - \text{percent increase}}{100}$$

When solving problems involving percent change, first check to see if the change is an increase or a decrease. Then write the proportion and solve.

Example

The side lengths of Figure A are decreased by 5% to form figure B. What is the corresponding side length of figure A?

Let *a* represent the side length of figure A. Then 342 represents the corresponding side length of figure B. Use this information to write a proportion for percent decrease:



new measure
$$\rightarrow \frac{342}{a} = \frac{100 - 5}{100} \leftarrow 100 - \%$$
 decrease original measure $\rightarrow \frac{342 \cdot 100}{a} = \frac{100 - 5}{100} \leftarrow 100$

$$342 \cdot 100 = a \cdot (100 - 5)$$

$$34,200 = 95a$$

$$\frac{34,200}{95} = \frac{95a}{95}$$

$$360 = a$$

$$Cross multiply.$$
Divide both sides by 95.

The corresponding length of figure A is 360 mm.

Try This

The side lengths of figure A are changed as indicated to form a similar figure B. Find the missing measure.

- **1.** A side length of A is decreased by 30%. A side length of B is 91 in. What is the corresponding side length of A?
- **2.** A side length of A is increased by 10%. The perimeter of B is 4200 mm. What is the perimeter of A?
- **3.** A side length of A is increased by 75%. The area of A is 28 cm². What is the area of B? Is the area of B 75% greater than the area of A? (*Hint*: Consider a rectangle and look at more than one side.)



Graphing Linear

Functions

Objectives

Determine whether a function is linear.

Graph a linear function given two points, a table, an equation, or a point and a slope.

Vocabulary


linear function slope y-intercept x-intercept slope-intercept form



Meteorologists can use linear functions to predict when a hurricane will reach land.

Meteorologists begin tracking a hurricane's distance from land when it is 350 miles off the coast of Florida and moving steadily inland.

The meteorologists are interested in the rate at which the hurricane is approaching land.



Reading Mat

The differences in the y-values for equally-spaced x-values are called first differences.

		·1_+	17/+	1 \ / +	-1
Time (h)	0	1	2	3	4
Distance from Land (mi)	350	325	300	275	250
	\25\\25\\25\\25\\				

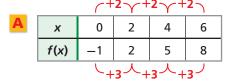
This rate can be expressed as $\frac{\text{change in distance}}{\text{change in time}}$ $=\frac{-25 \text{ miles}}{100 \text{ miles}}$. Notice that the rate of change is constant. The hurricane moves 25 miles closer each hour.

Functions with a constant rate of change are called *linear functions*. A **linear function** can be written in the form f(x) = mx + b, where x is the independent variable and m and b are constants. The graph of a linear function is a straight line made up of the set of all points that satisfy y = f(x).

EXAMPLE

Recognizing Linear Functions

Determine whether each data set could represent a linear function.



The rate of change, $\frac{\text{change in } f(x)}{\text{change in } x}$, is constant $\frac{3}{2}$. So the data set is linear.



The rate of change, $\frac{\text{change in } f(x)}{\text{change in } x}$ is not constant. $\frac{1}{3} \neq \frac{2}{3} \neq \frac{3}{3}$. The data set is not linear.



Determine whether each data set could represent a linear function.

la.

х	4	11	18	25
f(x)	-6	-15	-24	-33

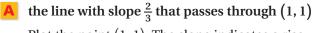
1b.						
х	10	8	6	4		
f(x)	7	5	1	- 7		

The constant rate of change for a linear function is its *slope*. The **slope** of a linear function is the ratio $\frac{\text{change in } f(x)}{\text{change in } x}$, or $\frac{\text{rise}}{\text{run}}$. The slope of a line is the same between any two points on the line. You can graph lines by using the slope and a point.

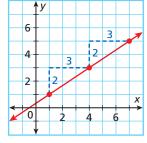
EXAMPLE

Graphing Lines Using Slope and a Point

Graph each line.



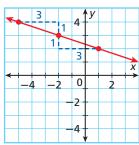
Plot the point (1, 1). The slope indicates a rise of 2 and a run of 3. Move up 2 and right 3 to find another point. Repeat. Then draw a line through the points.



the line with slope
$$-\frac{1}{3}$$
 that passes through $(-2,3)$

Plot the point (-2, 3). The negative slope can be viewed as $\frac{-1}{3}$ or $\frac{1}{-3}$.

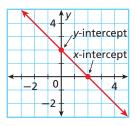
You can move down 1 unit and right 3 units, or move up 1 unit and left 3 units. Notice that all three points are on the same line.





2. Graph the line with slope $\frac{4}{3}$ that passes through (3, 1).

Recall from geometry that two points determine a line. Often the easiest points to find are the points where a line crosses the axes. The **y-intercept** is the y-coordinate of a point where the line crosses the y-axis. The **x-intercept** is the x-coordinate of a point where the line crosses the x-axis.



EXAMPLE

Caution!

The intercept is a

ordered pair or a

point.

single value, not an

Graphing Lines Using the Intercepts

Find the intercepts of 2x - 3y = 12, and graph the line.

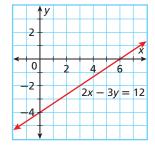
Find the *x*-intercept: 2x - 3y = 12

$$2x - 3(0) = 12$$
 Substitute 0 for y.
 $2x = 12$

$$x = 6$$
 The x-intercept is 6.

Find the *y*-intercept: 2x - 3y = 12

$$2(0) - 3y = 12$$
 Substitute 0 for x.
- 3y = 12



$$-3y = 12$$

$$y = -4$$

The y-intercept is -4.

Draw the line through (6, 0) and (0, -4).



3. Find the intercepts of 6x - 2y = -24, and graph the line.

Linear functions can also be expressed as linear equations of the form y = mx + b. When a linear function is written in the form y = mx + b, the function is said to be in **slope-intercept form** because m is the slope of the graph and b is the y-intercept. Notice that slope-intercept form is the equation solved for y.

EXAMPLE 4

Graphing Functions in Slope-Intercept Form

Write each function in slope-intercept form. Then graph the function.



$$3x + y = 5$$

Solve for γ first.

$$3x + y = 5$$

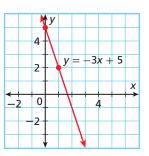
$$-3x$$


$$y = -3x + 5$$
Add -3x to both sides.

The line has *y*-intercept 5 and slope -3, which is $\frac{-3}{1}$. Plot the point (0, 5). Then move down 3 and right 1 to find other points.

You can also use a graphing calculator to graph. Choose the standard square window to make your graph look like it would on a regular grid. Press

ZOOM, choose 6:ZStandard, press
again, and then choose 5:ZSquare.





Most graphing

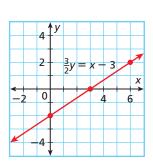
Most graphing calculators require equations to be solved for y, so slope-intercept form is the easiest to enter.

$$\frac{3}{2}y = x - 3$$

Solve for *y* first.

$$\frac{2}{3}\left(\frac{3}{2}y\right) = \frac{2}{3}(x-3)$$
Multiply both sides by $\frac{2}{3}$.
$$y = \frac{2}{3}(x) - \frac{2}{3}(3)$$
Distribute.
$$y = \frac{2}{3}x - 2$$

The graph of the line has *y*-intercept -2 and slope $\frac{2}{3}$. Plot the point (0, -2). Then move up 2 and right 3 to find other points.





Write each equation in slope-intercept form. Then graph the function.

4a.
$$2x - y = 9$$

4b.
$$5x = 15y + 30$$

An equation with only one variable can be represented by either a vertical or a horizontal line.

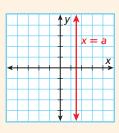


Vertical and Horizontal Lines

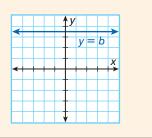
Vertical Lines

Horizontal Lines

The line x = a is a vertical line at a.



The line y = b is a horizontal line at b.



The slope of a vertical line is undefined. The slope of a horizontal line is 0.

EXAMPLE

Graphing Vertical and Horizontal Lines

Determine if each line is vertical or horizontal. Then graph.



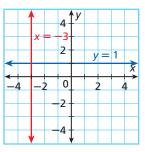
x = -3

This is a vertical line located at the *x*-value -3. (Note that it is not a function.)



y = 1

This is a horizontal line located at the *y*-value 1.





Determine if each line is vertical or horizontal. Then graph.

5a.
$$y = -5$$

5b.
$$x = 0.5$$

EXAMPLE 6

Travel Application

Suppose a road rises from 2500 ft above sea level to 7000 ft in 10 mi. Find the average slope of the road. Graph the elevation against distance.

Helpful Hint

Because the graph has different scales for the *x*- and *y*-axis, the slope of the graph appears steeper than the slope of the actual road.

Step 1 Find the slope.

The rise is 7000 - 2500, or 4500 ft. The run is 10 mi.

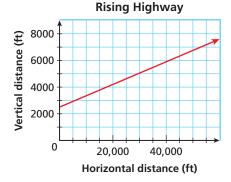
Convert miles to feet:

$$10 \text{ mi} = 10(5280) = 52,800 \text{ ft.}$$

The slope is
$$\frac{4500}{52,800} \approx 0.085$$
.

Step 2 Graph the line.

The *y*-intercept is the original altitude, 2500 ft. Use (0, 2500) and



(52,800, 7000) as two points on the line. Select a scale for each axis that will fit the data, and graph the function.



6. A truck driver is at mile marker 624 on Interstate 10. After 3 hours, the driver reaches mile marker 432. Find his average speed. Graph his location on I-10 in terms of mile markers.

THINK AND DISCUSS


- **1.** Explain two different ways to graph the equation 4x = 2y 12.
- **2.** Can a line have more than one slope? Explain.
- **3.** What are the slope and γ -intercept for the line that models the hurricane data at the beginning of this lesson? Explain.



GET ORGANIZED Copy and complete the graphic organizer for linear functions.

Definition	Characteristics			
Linear Function				
Examples	Nonexamples			

2-3 **Exercises**



GUIDED PRACTICE

Apply the vocabulary from this lesson to answer each question.

- **1. Vocabulary** How does the *y-intercept* differ from the *x-intercept*?
- **2. Vocabulary** The rate of change of a linear function is its ? . (*intercept* or *slope*)



Determine whether each data set could represent a linear function.

3.	х	2	5	8	11
	f(x)	9	17	25	33

1.	х	3	9	15	21
	f(x)	1	4	10	19

SEE EXAMPLE

Graph each line.

- p. 106
- **5.** slope $\frac{5}{2}$; passes through (0, 2) **6.** slope 2; passes through (4, -5) **7.** slope $-\frac{4}{3}$; passes through (-2, -1) **8.** slope $-\frac{2}{5}$; passes through (3, 0)

SEE EXAMPLE

Find the intercepts of each line, and graph the line.

- p. 106
- **9.** 5x + 6y = 30 **10.** 2x 3y = 24
- **11.** 5x 2y = -30 **12.** -4x + 5y = 10

SEE EXAMPLE

Write each function in slope-intercept form. Then graph the function.

- p. 107
- **13.** 5x + y = 4
- **14.** -y = -8x
- **15.** 3y = 15 6x
- **16.** 2x 5y = -6

SEE EXAMPLE

Determine if each line is vertical or horizontal. Then graph the line.

- p. 108
- **17.** x = 7
- **18.** $y = \frac{5}{4}$
- **19.** x = 0
- **20.** v = -4

SEE EXAMPLE

p. 108

21. Business Art's cash register contained \$150 when he opened the store. After 8 hours, the register contained \$738. Find the average sales per hour, and graph the hourly amount of cash in the register.

Independent Practice See For Exercises Example 22-23 1 24-27 2 28-31 3 32-35 4 36-39 5 6

Extra Practice Skills Practice p. S6 Application Practice p. S33

PRACTICE AND PROBLEM SOLVING

Determine whether each data set could represent a linear function.

22.	х	2	3	4	5
	f(x)	0	1	2	1

х	-3	-1	1	3
f(x)	1	1.5	2	2.5

Graph each line.

24. slope 2; passes through
$$(-3, 0)$$

25. slope
$$-2.5$$
; passes through $(1, 6)$

26. slope
$$-\frac{1}{4}$$
; passes through $(-1, -2)$ **27.** slope $\frac{1}{2}$; passes through $(0, -8)$

27. slope
$$\frac{1}{2}$$
; passes through $(0, -8)$

Find the intercepts of each line, and graph the line.

28.
$$x + y = -3$$

29.
$$2x - y = 8$$

30.
$$5x - 2y = 10$$

23

31.
$$-3x + 2y = 6$$

Write each function in slope-intercept form. Then graph the function.

32.
$$2x + y = 6$$

33.
$$-y = -3x + 2$$

34.
$$3y = -6 + x$$

35.
$$8x - 6y = -12$$

Determine if each line is vertical or horizontal. Then graph the line.

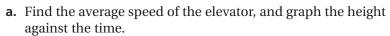
36.
$$x = -1$$

37.
$$y = 0$$

38.
$$x = 3.7$$

39.
$$y = -\frac{4}{5}$$

40. Architecture The fastest elevator in the world is in the Taipei 101 tower in Taiwan. Descending from the observation deck, the elevator travels between the two heights shown in about 7 seconds.



b. Use your graph to estimate when the elevator will reach ground level.



Graph each function.

41.
$$y = -\frac{1}{3}x + 2$$

42.
$$x + y = 8$$

43.
$$y = \frac{4}{7}x - 6$$

44.
$$2y = 3x - 1$$

45.
$$y = 4 - \frac{1}{9}x$$

46.
$$0.2x + 0.6y = 1.8$$

- **47.** The beverage prices for a diner are shown.
 - a. Are the beverage prices a linear function of the number of ounces?
 - b. How much should a 32 oz drink cost?
 - **c.** What is the y-intercept? What does it represent?
 - **d. What if...?** Suppose the prices are all decreased by \$0.20. How do your answers to parts a, b, and c change? What answers remain the same?



Tell whether each statement is sometimes, always, or never true.

- **48.** If the slope of a linear function is 0, then the line is parallel to the γ -axis.
- **49.** If the *y*-intercept and the *x*-intercept of a linear function are equal, then the slope is 1.
- **50.** If the *y*-intercept of a linear function is positive and the slope is negative, then the x-intercept is positive.



■51. This problem will prepare you for the Multi-Step Test Prep on page 132.

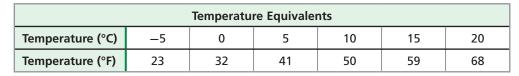
The deepest point in the world's oceans, in the Marianas Trench, is 35,840 ft deep. A nautical mile is about 6,076.1 ft.

- **a.** A league is 3 nautical miles. How many leagues deep is the Marianas Trench?
- **b.** Graph the relationship between leagues and feet, using feet as the independent variable. Show a point representing the Marianas Trench point on your graph.
- **c.** What does the slope of the line represent?
- **d.** The novel *20,000 Leagues Under the Sea* was written by Jules Verne in 1870. How many feet are in 20,000 leagues? Using this answer, find out how many times the depth of the Marianas Trench 20,000 leagues is.



- **52. Critical Thinking** If the *y*-intercept of a linear function is 0, what is the *x*-intercept? How do you know?
- **53.** Critical Thinking The standard form of a linear equation is Ax + By = C.
 - **a.** Find the slope and the γ -intercept of a line with this equation.
 - **b.** Use your answer to part **a** to quickly find the slope and the *y*-intercept for the line 12x 4y = 18.
- 54.

Meteorology The table shows temperatures in both degrees Fahrenheit and degrees Celsius.



- **a.** Explain why this data set is linear.
- **b.** Use Celsius temperature as the independent variable. Find the slope and the *y*-intercept of the line that passes through the points.
- c. Graph these data. Use your graph to estimate the Celsius equivalent of 55°F.
- **55. School** The revenue in dollars from a school play is given by the expression 5x + 2y, where x is the number of adult tickets sold and y is the number of student tickets sold.
 - a. How much does each type of ticket cost if the revenue is \$220?
 - **b.** Find the x- and y-intercepts. What do the intercepts represent?
 - **c. What if...?** Suppose that after the equation is modified and graphed, the *y*-intercept decreases and the *x*-intercept remains the same. What could this indicate in the context of the problem?
- **56.** Determine whether the data in the table are linear. Explain.

Time (s)	5	18	20	26	40
Distance (ft)	19.5	32.5	37.5	72	107

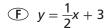
- 1
- **57.** Write About It Explain how to find the slope of a line from a table of data.
- **58. Building** A roof is 12 feet high at its edge and rises to a height of 20 feet at a point 10 feet horizontally from the edge. What is the slope of the roof?



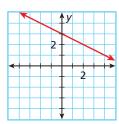
Swedish astronomer Anders Celsius (1701– 1744), for whom the Celsius temperature scale is named, published numerous observations of the aurora borealis.



- **59.** At what point does the *x*-intercept of the line 5x 4y = 40 occur?
 - \bigcirc (5, 0)
- (0, -10)
- \bigcirc (0, -4)
- (D) (8, 0)
- 60. The graph shown could be which of these functions?



- **G** y = 2x + 3
- (H) $y = -\frac{1}{2}x + 3$



61. If the slope of the line y = 7 - 3x were changed to 5, what would the new equation be?

(A)
$$y = 7 - 5x$$

B
$$y = 7 + 5x$$
 C $y = 5 - 3x$

$$(C)$$
 $v = 5 - 3x$

①
$$y = -5 - 3x$$

62. What is the slope of the line 5(y-4) = -8x?

(F) $-\frac{5}{9}$ (G) $\frac{5}{4}$ (H) $-\frac{8}{5}$

$$-\frac{5}{8}$$

$$\oplus$$
 $-\frac{8}{5}$

63. Gridded Response If the rise and run are reversed for the linear equation y = 8x + 4, what is the slope of the new line?

CHALLENGE AND EXTEND

- **64.** Find the slope and the y-intercept of the line y = -4. Does the line have an x-intercept? Explain.
- **65.** The *double-intercept form* of a linear equation is $\frac{x}{a} + \frac{y}{b} = 1$.
 - **a.** Find the slope, the *y*-intercept, and the *x*-intercept of the line $\frac{x}{4} \frac{y}{9} = 1$.
 - **b.** Using your answer to part **a**, explain the meaning of the values a and b in the double-intercept form of a line.
 - **c.** Write the equation of the line 5x + 2y = 30 in double-intercept form.
- **66.** What happens when you try to find the slope and *y*-intercept for the equation 3(y+2) + 6x = 3(4+2x+y)?

SPIRAL REVIEW

Multiply and simplify. (Previous course)

67.
$$\frac{3}{4} \left(\frac{2}{3} \right)$$

68.
$$\frac{4}{6} \left(\frac{8}{3} \right)$$

69.
$$-\frac{9}{12} \left(\frac{9}{8} \right)$$

Use the set of test scores for Exercises 70–72. Find each measure. {68, 72, 98, 80, 92, 76, 85, 90, 72, 86} (Previous course)

70. mode

71. mean

72. median

For each function, evaluate f(0) and f(-3). (Lesson 1-7)

73.
$$f(x) = \frac{1}{3}x + 7$$

74.
$$f(x) = -4x^2 - 1$$
 75. $f(x) = \frac{x^3}{3}$

75.
$$f(x) = \frac{x^3}{3}$$

Solve. (Lesson 2-1)

76.
$$7(x+9) = 8(x-3)$$

77.
$$\frac{3}{4}(x+12) + \frac{1}{2}(x+6) = -18$$

78.
$$7n + 4(n-1) = 3(n+4)$$

79.
$$9t - 3(t - 5) = 51$$



Explore Graphs and Windows



Use with Lesson 2-3

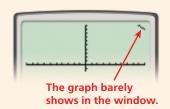
When using a graphing calculator to explore graphs, it is important to understand how the wisual settings affect the *visual* behavior of the graph. The standard window is usually not the best window and does not usually show the more accurate graph.

Activity 1

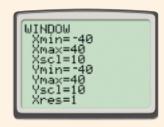
Graph y = 19 - x in a window that shows both x- and y-intercepts.

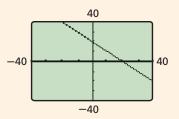
Enter 19 - x in Y1, and press **EXECUTE 6:ZStandard** to obtain the standard window, [-10, 10] by [-10, 10]. You see only a small piece of the graph.





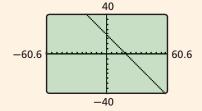
Press window and change the window settings as shown and graph again. By increasing the window dimensions, you can now see both intercepts, but the line looks flatter than the same line graphed on grid paper.





The graphing calculator screen is about 1.5 times as wide (95 pixels) as it is high (63 pixels), so it distorts graphs when the horizontal and vertical dimensions are the same. To correct for this, use a square viewing window.

3 Press **ZOOM 5:ZSquare**. **Xmin** and **Xmax** will change to show an accurate graph that displays both intercepts. Notice the change in the window settings.



Try This

Graph each function in a window that shows both the *x*- and *y*-intercepts.

1.
$$y = 2x - 25$$

2.
$$y = -3x - 50$$

3.
$$y = 20 + 0.8x$$

- **4.** When you enter and graph a function and only a piece of the graph is visible in the lower left, what adjustments can you make to see the key features of the graph?
- **5.** How can you see the graph of y = 0.01x?
- **6. What if...?** Suppose that you wanted to make y = 0.5x look very steep or y = 10x look flat in the calculator window. How would you change the window settings?

When you use the **TRACE** function, *x*-values are often long decimals. A *friendly* window allows you to trace along simpler *x*-values. There are several built-in windows that give friendly trace values, such as **ZInteger**, and **ZDecimal**.

Activity 2

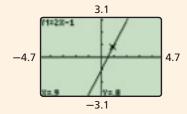
Find decimal values of the coordinates of points on y = 2x - 1.

- 1 Enter 2x 1 in Y1. Press **ZOOM** 4:**ZDecimal**.
- 2 TRACE right or left to find the decimal values.

Note the following in the decimal window:

Horizontal dimensions: **Xmax** – **Xmin** = 4.7 - (-4.7) = 9.4 and

Vertical dimensions: Ymax - Ymin = 3.1 - (-3.1) = 6.2



If you use multiples of 9.4 for the horizontal dimensions and multiples of 6.2 for the vertical dimensions, you will always have simple *x*-values and an undistorted graph.

Activity 3

Find integer values of the coordinates of points on y = -4x + 15.

- 1 Enter -4x + 15 in **Y1**.
- 2 Press ZOOM 8:ZInteger and press ENTER twice.

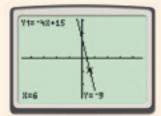
The window changes so that the x-values are integers and tracing to the right increases x-values by 1. The window is also square since $\mathbf{Xmax} - \mathbf{Xmin} = 94$ and $\mathbf{Ymax} - \mathbf{Ymin} = 62$.

3 TRACE to find the integer values.

After graphing the function, you can move to any location on the screen to act as the center of the next graph and use **Zinteger** again.







Try This

- 7. If you zoom out on the point (0.9, 0.8) shown in the graph in Activity 3, the window changes to [-8.5, 10.3] by [-5.4, 7]. Find Xmax Xmin and Ymax Ymin. Use TRACE and the arrow keys to view the coordinates of points on the line. Why is the window friendly?
- **8.** Explain how to graph y = 3x 50 so that the line "looks like" a line with a slope of 3 and allows you to trace to friendly *x*-values.
- **9.** Graph y = x + 0.5 in the standard window.
 - a. How can you make the slope of the graph appear to be 1?
 - **b.** Which window would create a space between the *y*-intercept and the origin while keeping an accurate representation of the slope?



Writing Linear Functions

Objectives

Use slope-intercept form and point-slope form to write linear functions.

Write linear functions to solve problems.

Vocabulary

Point-slope form

Remember!

To express a line as

a linear function, replace y with f(x).


 $y = -\frac{2}{5}x + 2$

 $f(x) = -\frac{2}{5}x + 2$

Why learn this?

When you play Monopoly, it's easy to calculate the rent of most properties by looking at the selling price. (See Example 4.)

Recall from Lesson 2-3 that the slopeintercept form of a linear equation is y = mx + b, where m is the slope of the line and *b* is its *y*-intercept.



In Lesson 2-3, you graphed lines when you were given the slope and y-intercept. In this lesson you will write linear functions when you are given graphs of lines or problems that can be modeled with a linear function.

EXAMPLE

Writing the Slope-Intercept Form of the Equation of a Line

Write the equation of the graphed line in slope-intercept form.

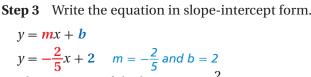
Step 1 Identify the *y*-intercept. The γ -intercept b is 2.

Step 2 Find the slope.

Choose any two convenient points on the line, such as (0, 2) and (5, 0). Count from (0, 2) to (5, 0) to find the rise and the run. The rise is -2 units and the run is 5 units.

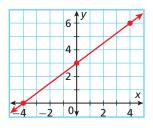
Slope is
$$\frac{\text{rise}}{\text{run}} = \frac{-2}{5} = -\frac{2}{5}$$
.

The equation of the line is $y = -\frac{2}{5}x + 2$.





1. Write the equation of the graphed line in slopeintercept form.



Notice that for two points on a line, the rise is the difference in the y-coordinates, and the run is the difference in the x-coordinates. Using this information, we can define the slope of a line by using a formula.



Slope Formula

WORDS	ALGEBRA	GRAPH
Given two points on a line, the slope is the ratio of the difference in the y-values to the difference in the corresponding x-values, or rise over run.	The slope of the line containing (x_1, y_1) and (x_2, y_2) is $m = \frac{y_2 - y_1}{x_2 - x_1}.$	(x_{1}, y_{1}) rise = $y_{2} - y_{1}$ run = $x_{2} - x_{1}$

EXAMPLE

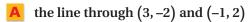
If you reverse the order of the points

in Example 2B, the slope is still the

 $m = \frac{6 - 16}{5 - 11} = \frac{-10}{-6}$

Finding the Slope of a Line Given Two or More Points

Find the slope of each line.



Let be (x_1, y_1) be (3, -2) and (x_2, y_2) be (-1, 2).

$$m = \frac{y_2 - y_1}{x_2 - x_1} = \frac{2 - (-2)}{-1 - 3} = \frac{4}{-4} = -1$$

Use the slope formula.

The slope of the line is -1.

Let (x_1, y_1) be (5, 6), and (x_2, y_2) be (11, 16). Choose any two points.

$$m = \frac{y_2 - y_1}{x_2 - x_1} = \frac{16 - 6}{11 - 5} = \frac{10}{6} = \frac{5}{3}$$

Use the slope formula.

The slope of the line is $\frac{5}{3}$.

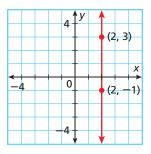
C The line shown.

Either point may be chosen as (x_1, y_1) .

Let (x_1, y_1) be (2, -1) and (x_2, y_2) be (2, 3).

$$m = \frac{y_2 - y_1}{x_2 - x_1} = \frac{3 - (-1)}{2 - 2} = \frac{4}{0}$$

Because division by zero is undefined, the slope of the line is undefined.





Find the slope of each line.

2b. the line through
$$(2, -5)$$
 and $(-3, -5)$

Because the slope of a line is constant, it is possible to use any point on a line and the slope of the line to write an equation of the line in **point-slope form**.



Point-Slope Form

The equation of a line with a slope of m and the point (x_1, y_1) is

$$y-y_1=m(x-x_1).$$

EXAMPLE

Writing Equations of Lines

In slope-intercept form, write the equation of the line that contains the points in the table.

х	-3	-1	1	3
У	1.5	1	0.5	0

First, find the slope. Let (x_1, y_1) be (-1, 1) and (x_2, y_2) be (3, 0).

$$m = \frac{y_2 - y_1}{x_2 - x_1} = \frac{0 - 1}{3 - (-1)} = \frac{-1}{3 + 1} = -\frac{1}{4}$$

Next, choose a point and use either form of the equation of a line.

Method A Point-Slope Form Using (3, 0):

$$y - y_1 = m(x - x_1)$$

$$y - (0) = -\frac{1}{4}(x - 3)$$
 Substitute. $0 = \left(-\frac{1}{4}\right)3 + b$ Substitute.

$$y = -\frac{1}{4}(x-3)$$
 Simplify. $0 = -\frac{3}{4} + b$ Simplify.

$$y = -\frac{1}{4}(x-3)$$

$$y = -\frac{1}{4}x + \frac{3}{4}$$
 Distribute.

Method B Slope-Intercept Form Using (3, 0), solve for b.

$$y = mx + b$$

$$\mathbf{0} = \left(-\frac{1}{4}\right)\mathbf{3} + b$$
 Substitute

$$0 = -\frac{3}{4} + b$$
 Simplify

Rewrite in slope-intercept form.
$$b = \frac{3}{4}$$
 Solve for b.

Rewrite the equation using m and b.

$$y = -\frac{1}{4}x + \frac{3}{4}$$
 Distribute. $y = -\frac{1}{4}x + \frac{3}{4}$ $y = mx + b$

The equation of the line is $y = -\frac{1}{4}x + \frac{3}{4}$.



Write the equation of each line in slope-intercept form.

- **3a.** with slope -5 through (1, 3)
- **3b.** through (-2, -3) and (2, 5)

Student to Student

Slope and Point-Slope Form



Jennifer Chang Jefferson High School

I learned the point-slope form by relating it to the formula for slope. The formula for slope and point-slope form are basically the same equation in different forms.

Begin with the slope formula: $m = \frac{y_2 - y_1}{x_2 - x_1}$

Substitute (x, y) for (x_2, y_2) : $m = \frac{y - y_1}{x - x_1}$

Multiply both sides by $(x - x_1)$: $m(x - x_1) = y - y_1$

Reverse the equation:

 $y - y_1 = m(x - x_1)$

EXAMPLE 4 Entertainment Application

In the game of Monopoly, a player who lands on a property that is owned by another player must pay rent to the owner of the property. For most color properties, the rent can be modeled by a linear function of the selling price.

Express the rent as a function of the selling price.

> Let x = selling price and y = rent.

Find the slope by choosing two points. Let (x_1, y_1) be (60, 2) and (x_2, y_2) be (100, 6).

$$m = \frac{y_2 - y_1}{x_2 - x_1} = \frac{6 - 2}{100 - 60} = \frac{4}{40} = \frac{1}{10}$$

To find the equation for the rent function, use point-slope form.

$$y - y_1 = m(x - x_1)$$

 $y - 2 = \frac{1}{10}(x - 60)$

$$y = \frac{1}{10}x - 4$$

Monopoly Prices and Rents Selling **Property Name** Price (\$) Rent (\$) Mediterranean Ave. 60 2 100 Vermont Ave. 180 Tennessee Ave. 14 Marvin Gardens 280 24 28 Pennsylvania Ave. 320

Use the data for Mediterranean Ave.

Graph the relationship between the selling price and the rent. How much is the rent for Illinois Ave., which has a selling price of \$240?

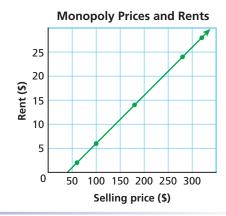
Graph the function using a scale that fits the data.

To find the rent for Illinois Avenue, use the graph or substitute its selling price of \$240 into the function.

$$y = \frac{1}{10}(240) - 4$$
 Substitute.
 $y = 24 - 4$

$$y = 20$$

The rent for Illinois Avenue is \$20.





- **4a.** Express the cost as a linear function of the number of items.
- **4b.** Graph the relationship between the number of items and the cost. Find the cost of 18 items.

Items	Cost (\$)
4	14.00
7	21.50
18	

By comparing slopes, you can determine if lines are parallel or perpendicular. You can also write equations of lines that meet certain criteria.



Parallel and Perpendicular Lines

WORDS	GRAPH	ALGEBRA
Parallel Lines If both slopes are defined, the slopes of parallel lines are equal. The slopes of parallel vertical lines are undefined.	y = 2x + 1 $y = 2x - 3$ $y = 2x - 3$	$y_1 = 2x + 1$, so $m_1 = 2$ $y_2 = 2x - 3$ so $m_2 = 2$ $m_1 = m_2$ 2 = 2
Perpendicular Lines		
If both slopes are defined, the slopes of perpendicular lines are opposite reciprocals. Their product is -1. A vertical line and a horizontal line are perpendicular.	$y = -\frac{3}{2}x + 4$ $y = \frac{2}{3}x - 3$ $y = \frac{2}{3}x - 3$	$y_1 = -\frac{3}{2}x + 4$, so $m_1 = -\frac{3}{2}$ $y_2 = \frac{2}{3}x - 3$, so $m_2 = \frac{2}{3}$ $(m_1)(m_2) = -1$ $\left(-\frac{3}{2}\right)\left(\frac{2}{3}\right) = -1$

Remember!

A vertical line has an undefined slope.

EXAMPLE

Writing Equations of Parallel and Perpendicular Lines

Write the equation of each line in slope-intercept form.

A parallel to
$$y = 1.5x + 6$$
 and through $(4, 5)$

$$m=1.5$$
 Parallel lines have equal slopes.
 $y-5=1.5(x-4)$ Use $y-y_1=m(x-x_1)$ with $(x_1,y_1)=(4,5)$.
 $y-5=1.5x-6$ Distributive property.
 $y=1.5x-1$ Simplify.

perpendicular to
$$y = -\frac{3}{4}x + 2$$
 and through $(6, -4)$

The slope of the given line is $-\frac{3}{4}$, so the slope of the perpendicular line is the opposite reciprocal, $\frac{4}{3}$.

$$y+4=rac{4}{3}(x-6)$$
 Use $y-y_1=m(x-x_1)$. $y+4$ is equivalent to $y-(-4)$. $y+4=rac{4}{3}x-8$ Distributive property. $y=rac{4}{3}x-12$ Simplify.



Write the equation of each line in slope-intercept form.

5a. parallel to
$$y = 5x - 3$$
 and through $(1, 4)$

5a. parallel to
$$y = 5x - 3$$
 and through $(1, 4)$
5b. perpendicular to $y = \frac{5}{6}x - 7$ and through $(0, -2)$

THINK AND DISCUSS

- **1.** Explain why the slope of a vertical line such as x = 2 is undefined.
- **2.** Describe the information that you need in order to write the equation of a line.



B. GET ORGANIZED Copy and complete the graphic organizer. In each box, write any appropriate formulas and examples of equations.

Slope-intercept form Lin	Point-slope form
Parallel	Perpendicular

2-4

Exercises

go.hrw.com

Homework Help Online

KEYWORD: MB7 2-4

Parent Resources Online

KEYWORD: MB7 Parent

GUIDED PRACTICE

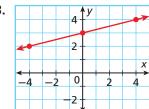
SEE EXAMPLE

Write the equation of each line in slope-intercept form.

р. 114

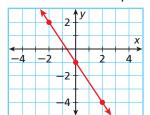
1. a line with slope 2 and intercept 1

3.



2. a line with slope $-\frac{1}{7}$ and *y*-intercept -2

4.



SEE EXAMPLE 2

Find the slope of each line.

p. 115

5.	х	2	7	12	17
	У	3	10	17	24

6. a line through (12, 3) and (3, -4)

SEE EXAMPLE

Write the equation of each line in slope-intercept form.

р. 116

7. a line with slope $-\frac{4}{3}$ passing through (4, -8)

8.

х	-2	2	6	10
У	-10	-7	-4	-1

SEE EXAMPLE

p. 117

- **9. Physics** The boiling point of water can be modeled as a linear function of altitude. The boiling point of water at sea level is 212°F, and the boiling point of water at 1100 ft above sea level is 210°F.
 - **a.** Express the boiling point as a function of altitude.
 - **b.** Graph the relationship between boiling point and altitude.
 - **c.** Find the boiling point of water at an altitude of 11,000 ft.

SEE EXAMPLE

Write the equation of each line in slope-intercept form.

р. 118

- **10.** parallel to y = 3x + 4 passing through (0, 9)
- **11.** perpendicular to $y = \frac{5}{9}x + 4$ passing through (0, -4)

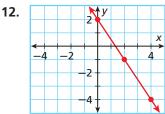
PRACTICE AND PROBLEM SOLVING

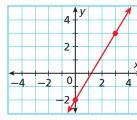
Write the equation of each line in slope-intercept form.

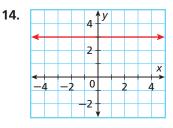
13.

Independent Practice		
For	See	
Exercises	Example	
12–14	1	

Exercises	Example
12-14	1
15–16	2
17–18	3
19	4
20-21	5







Extra Practice

Skills Practice: S6 Application Practice: S33

Math History

It is unknown why

have claimed that

the letter *m* is used to

represent slope. Some

French mathematician

René Descartes used it to represent the French

word *monter* (to climb).

However, this theory has

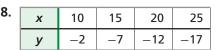
proven to be false.

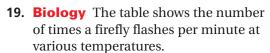
Find the slope of each line.

16. line \overrightarrow{AB} through A(-1, 3) and B(1, -4)

Write the equation of each line in slope-intercept form.

17. passing through
$$(3, 11)$$
 with slope $\frac{7}{3}$





- **a.** Express the flashing rate f(T) as a function of temperature T.
- **b.** Graph the relationship between temperature and the number of flashes per minute.

Firefly Flashing Rate		
Temperature (°F)	Flashes per Minute	
84	16	
93	20	
66	8	

- **c.** At what temperature would a firefly flash 25 times per minute?
- **d.** How many times per minute would a firefly flash at 35°F. Is this reasonable?

Write the equation of each line in slope-intercept form.

20. parallel to
$$y = -\frac{1}{5}x - 7$$
 and through (2, 3)

21. perpendicular to
$$y = 3x$$
 and through $(0, 3)$

22. Clothing Men's shoe sizes are a linear function of foot length.

- a. Write an equation for a man's shoe size as a function of foot length. What men's size shoe is needed for a foot that measures 9.5 in.?
- **b.** Women's shoe sizes are marked $1\frac{1}{2}$ sizes larger than men's sizes for the same foot length. What size shoe is needed for a women's foot that measures 8.5 in.?

Men's Shoe Sizes		
Foot Length (in.)	Shoe Size	
10	7 <u>1</u>	
11	11 <u>1</u>	

Determine if each pair of lines is parallel, perpendicular, or neither.

23.
$$y = \frac{1}{4}x + 9$$

24.
$$y = 5 - \frac{1}{8}x$$

 $y = 8x + 2$

25.
$$-3x + 4y = 15$$

$$y = 4x - 9$$

$$y = 8x + 2$$

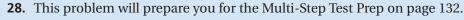
$$9x - 12y = 24$$

Write each linear function.

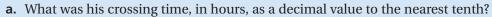
26.
$$f(x)$$
, where $f(3) = 3$ and $f(-1) = 4$

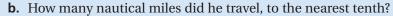
26.
$$f(x)$$
, where $f(3) = 3$ and $f(-1) = 4$ **27.** $f(x)$, where $f(-2) = -5$ and $f(1) = 1$





Steve Fossett, the balloonist in Lesson 2-1, holds the world sailing record for the fastest transatlantic crossing: 4 days, 17 hours, 28 minutes, 6 seconds, at an average speed of 25.78 knots (nautical mi/h).



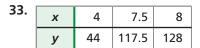


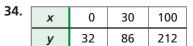
c. Recall that a nautical mile is about 1.15 statute miles. What was Fossett's average speed in statute mi/h, to the nearest tenth?

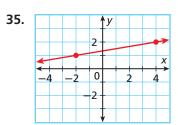


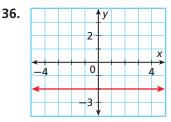
For Exercises 29–37, write the equation of the line with the given properties.

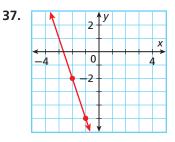
- **29.** a slope of 4 passing through (1, 7)
- **30.** a slope of $-\frac{1}{2}$ passing through (7, -3)
- **31.** passing through (-5, 7) and (3, -4)
- **32.** passing through (-3, 3) and (1, -1)









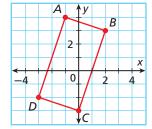


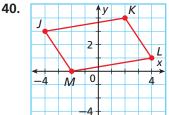
38. Critical Thinking Which of the Monopoly properties in the table does not conform to the rent function, $y = \frac{1}{10}x - 4$? Explain.

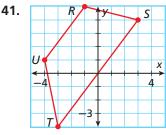
Monopoly Prices and Rents						
Property Name Selling Price (\$) Rent (\$						
Connecticut Ave.	120	8				
Kentucky Ave.	220	18				
Park Place	350	35				

Geometry Find the slope of each segment, and then classify each quadrilateral.

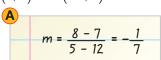


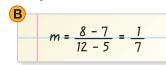






42. ///ERROR ANALYSIS Two attempts to find the slope of the line containing (5, 8) and (1 2, 7) are shown. Identify which calculation is incorrect. Explain the error.



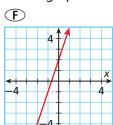


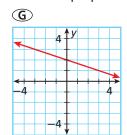


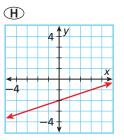
43. Write About It Explain how to write the equation of a line from its graph.

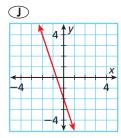


- **44.** A carpenter determines the cost of a job by using the formula C = 25 + 25h, where h is the number of hours he works. He has decided to increase the amount he charges per hour to \$30. Which formula will he use now?
 - \bigcirc C = 30 + 25h \bigcirc B C = 30 + 30h \bigcirc C = 25 + 30h
- \bigcirc C = 25h + 30
- **45.** Which graph best shows a line perpendicular to y = 3x 2?









- **46.** An equation can be used to relate the cost *c* of carpeting a room to the area a of the room in square feet. Which equation accurately reflects the data in the table?
 - **A** c = 2a 125
- c = a + 275
- **B** c = 1.5a + 75
- ① c = 2a 1500

Carpeting Costs					
Area (ft²)	Cost (\$)				
400	675				
550	900				
900	1425				

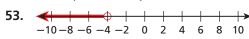
CHALLENGE AND EXTEND

- **47.** Show that $y = \frac{2}{5}x + \frac{1}{4}$ and $y \frac{25}{4} = \frac{2}{5}(x 15)$ represent the same line.
- **48.** Find the value of k so that the line containing (4, -3k) and (2k, 5) has a slope of $m = \frac{5}{2}$.
- **49.** Are the points (2, 6), (5, 10), and (9, 15) on the same line? Explain.
- **50.** The slope-intercept form of a linear equation can be derived from the point-slope form. Illustrate this statement by substituting the point (0, b) for (x_1, y_1) into the point-slope equation and solving for y.
- **51. Aeronautics** A rule that airline pilots use to estimate outside temperature in degrees Fahrenheit at an altitude of h thousand feet is to double h, subtract 15, and multiply the result by -1. State a rule for the altitude in feet based upon the outside temperature. At what altitude is outside temperature about -51°F?

SPIRAL REVIEW

Use interval notation to represent each set of numbers. (Lesson 1-1)

52.
$$-4 \le x \le 8 \text{ or } x > 12$$



Determine whether the ordered pair is a solution of both 2x + y = 5 and $\frac{3}{4}x < -5y$. (Lesson 2-1)

- **54.** (0, 0)
- **55.** (-1, 6)
- **56.** (2, 1)
- **57**. (3, -1)
- 58. Entertainment A scaled replica of the Eiffel Tower at Kings Island Amusement Park is 331 ft 6 in. tall. The Eiffel Tower in Paris is 994 ft 6 in. tall. What percent of the height of the Eiffel Tower is the replica's height? (Lesson 2-2)



Linear Inequalities in

Two Variables

Objectives

Graph linear inequalities on the coordinate plane.

Solve problems using linear inequalities.

Vocabulary

linear inequality boundary line

Helpful Hint

Think of the underlines in the symbols \leq and \geq as representing solid lines on the graph.

Who uses this?

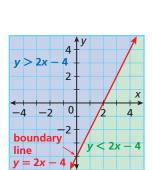
A movie theater manager may use linear inequalities to find the numbers of different-priced tickets that must be sold to make a profit. (See Example 3.)

Linear functions form the basis of linear inequalities. A linear inequality in two variables relates two variables using an inequality symbol, such as

y > 2x - 4. Its graph is a region of the coordinate plane bounded by a line. The line is a boundary line, which divides the coordinate plane into two regions.

For example, the line y = 2x - 4, shown at right, divides the coordinate plane into two parts: one where y > 2x - 4 and one where y < 2x - 4. In the coordinate plane higher points have larger y values, so the region where y > 2x - 4 is above the boundary line where y = 2x - 4.

To graph $y \ge 2x - 4$, make the boundary line solid, and shade the region above the line. To graph y > 2x - 4, make the boundary line dashed because y-values equal to 2x - 4 are not included.



EXAMPLE

Graphing Linear Inequalities

Graph each inequality.

A
$$y < \frac{1}{2}x + 1$$

The boundary line is $y = \frac{1}{2}x + 1$, which has a *y*-intercept of 1 and a slope of $\frac{1}{2}$.

Draw the boundary line dashed because it is not part of the solution. Then shade the region below the boundary line to show $y < \frac{1}{2}x + 1$.

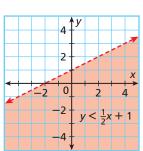
Check Choose a point in the solution region, such as (0,0) and test it in the inequality.

$$y < \frac{1}{2}x + 1$$

$$0 < \frac{1}{2}(0) + 1$$

$$0 \stackrel{?}{<} 1 \checkmark$$

The test point satisfies the inequality, so the solution region appears to be correct.



Graph each inequality.

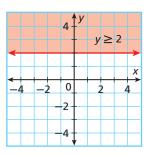
B $y \ge 2$

Recall that y = 2 is a horizontal line.

Step 1 Draw a solid line for y = 2 because the boundary line is part of the graph.

Step 2 Shade the region above the boundary line to show where y > 2.

Check The point (0, 4) is a solution because $4 \ge 2$. Note that any point on or above y = 2 is a solution, regardless of the value of x.





Graph each inequality.

1a.
$$y \ge 3x - 2$$

1b.
$$y < -3$$

If the equation of the boundary line is not in slope-intercept form, you can choose a test point that is not on the line to determine which region to shade. If the point satisfies the inequality, then shade the region containing that point. Otherwise, shade the other region.

EXAMPLE

Graphing Linear Inequalities Using Intercepts

Graph $2x + 3y \ge 6$ using intercepts.

Step 1 Find the intercepts.

Substitute x = 0 and then y = 0 into 2x + 3y = 6 to find the intercepts of the boundary line.

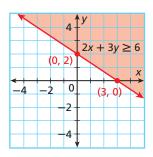
x-intercept	y-intercept
2x + 3y = 6	2x + 3y = 6
2x + 3(0) = 6	2(0) + 3y = 6
2x = 6	3y = 6
x = 3	y = 2

Step 2 Draw the boundary line.

The line goes through (0, 2) and (3, 0). Draw a solid line for the boundary because it is part of the graph.

Step 3 Find the correct region to shade.

Substitute (0,0) into the inequality. Because $0 + 0 \ge 6$ is false, shade the region that does *not* contain (0, 0).

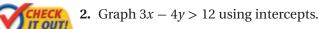




Helpful Hint

The point (0, 0) is

the easiest point to



Many applications of inequalities in two variables use only nonnegative values for the variables. Graph only the part of the plane that includes realistic solutions.

EXAMPLE



Problem-Solving Application

A local theater charges \$7.50 for adult tickets and \$5.00 for discount tickets. The theater needs to make at least \$240 to cover the rent of the building. How many of each type of ticket must be sold to make a profit? If 20 discount tickets are sold, how many adult tickets must be sold?



Understand the Problem

The **answer** will be in two parts: (1) an inequality graph showing the number of each type of ticket that must be sold to make a profit (2) the number of adult tickets that must be sold to make at least \$240 if 20 discount tickets are sold.

List the important information:

- The theater sells tickets for \$7.50 and \$5.00.
- The theater needs to make at least \$240.

Make a Plan

Let *x* represent the number of adult tickets and *y* represent the number of discount tickets that must be sold. Write an inequality to represent the situation.

Adult price	times	number of adult tickets	plus	discount price	times	number discour ticket	nt least	total.
7.50	•	\boldsymbol{x}	+	5.00	•	У	≥	240

An inequality that models the problem is $7.5x + 5y \ge 240$.

Solve

Find the intercepts of the boundary line.

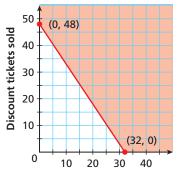
$$7.5(0) + 5y = 240$$
 $7.5x + 5(0) = 240$

$$x = 32$$

$$y = 48$$

$$x = 32$$

Graph the boundary line through (0, 48) and (32, 0) as a solid line. Shade the region above the line that is in the first quadrant, as ticket sales cannot be negative.



Adult tickets sold

Ticket Sales

Caution!

Don't forget which variable represents which quantity.

If 20 discount tickets are sold,

$$7.5x + 5(20) \ge 240$$

$$J\lambda + J(20) \ge 240$$

Substitute 20 for y in $7.5x + 5y \ge 240$.

$$7.5x + 100 \ge 240$$
 Multiply 5 by 20.

 $7.5x \ge 140$, so $x \ge 18.\overline{6}$ A whole number of tickets must be sold.

At least 19 adult tickets must be sold.

4 Look Back

19(\$7.50) + 20(\$5.00) = \$242.50, so the answer is reasonable.

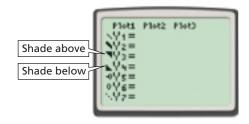


3. A café gives away prizes. A large prize costs the café \$125, and the small prize costs \$40. The café will not spend more than \$1500. How many of each prize can be awarded? How many small prizes can be awarded if 4 large prizes are given away?

You can graph a linear inequality that is solved for *y* with a graphing calculator.

Press Y= and use the left arrow key to move to the left side.

Each time you press you will see one of the graph styles shown here. You are already familiar with the line style.



EXAMPLE

Remember!

or dividing an inequality by a

reverse the

When multiplying

negative number,

inequality symbol.

Solving and Graphing Linear Inequalities

Solve $\frac{2}{3}(2x - y) < 2$ for y. Graph the solution.

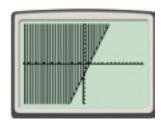
$$\frac{3}{2} \cdot \frac{2}{3} (2x - y) < \frac{3}{2} \cdot 2$$
 Multiply both sides by $\frac{3}{2}$.
$$2x - y < 3$$

$$-v < -2x + 3$$
 Subtract 2x from both sides.

$$y > 2x - 3$$
 Multiply by -1, and reverse the inequality symbol.

Use the calculator option to shade above the line y = 2x - 3.

Note that the graph is shown in the standard square window (**ZOOM 6:ZStandard** followed by **ZOOM 5:ZSquare**).

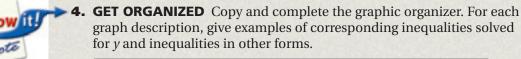




4. Solve 2(3x - 4y) > 24 for y. Graph the solution.

THINK AND DISCUSS

- **1.** Compare the open and closed circles in graphs of inequalities with the dashed and solid lines in graphs of linear inequalities.
- **2.** Describe what the graph of $x \ge 4$ would look like on a coordinate plane.
- **3.** Explain whether you can use (0, 0) to determine which side of the graph of $3x + 5y \le 0$ to shade.





Dashed Line,	Dashed Line,	Solid Line,	Solid Line,		
Shaded Above	Shaded Below	Shaded Above	Shaded Below		



GUIDED PRACTICE

1. Vocabulary Explain how the graph of y = 3x - 4 can be a boundary line.

SEE EXAMPLE

p. 124

Graph each inequality.

2.
$$v > -4$$

3.
$$y \le 2$$

4.
$$y \ge x - 3$$

4.
$$y \ge x - 3$$
 5. $y < -\frac{1}{3}x + 2$

SEE EXAMPLE

p. 125

Graph each inequality using intercepts.

6.
$$3x + 2y > 12$$

7.
$$5x - 2y \le 20$$

8.
$$-4x + 5y < -20$$

SEE EXAMPLE

p. 126

- **9.** Consumer Charisse is buying two different types of cereals from the bulk bins at the store. Granola costs \$2.29 per pound, and muesli costs \$3.75 per pound. She has \$7.00. Use x as the amount of granola and y as the amount of muesli.
 - **a.** Write and graph an inequality for the amounts of each cereal she can buy.
 - **b.** How many pounds of granola can she buy if she buys 1.5 pounds of muesli?
- 10. School The senior class sells hamburgers and hot dogs at a football game and makes a profit of \$1.75 on each hamburger and \$1.25 on each hot dog. The class would like a profit of at least \$280. Let x represent the number of hamburgers and y represent the number of hot dogs sold.
 - **a.** Write and graph an inequality for the profit the senior class wants to make.
 - b. If the senior class sells 100 hot dogs and 50 hamburgers, will the class make its goal?

p. 127

SEE EXAMPLE 4 Solve each inequality for y. Graph the solution.

11.
$$\frac{1}{2}(6x-2y) \ge 4$$

12.
$$-\frac{3}{5}x + y \ge 2$$

11.
$$\frac{1}{2}(6x - 2y) \ge 4$$
 12. $-\frac{3}{5}x + y \ge 2$ **13.** $3(3x - y) > -12$

PRACTICE AND PROBLEM SOLVING

Graph each inequality. **Independent Practice 14.** $y \ge 6$

For Exercises	See Example
14–16	1
17–18	2
19–21	3
22-24	4

15.
$$y < x + 4$$

16.
$$y > -\frac{2}{5}x - 3$$

Graph each inequality using intercepts.

17.
$$4x + 2y \ge 8$$

18.
$$3x - 6y < 12$$

- 19. Marketing Quarter page ads in the local papers cost \$200 per day, and one minute ads on the local radio stations cost \$500. Sheena's Lawn Care has an advertising budget of \$10,000. Let x be the number of quarter page ads in newspapers and y be the number of one minute radio ads. Write and graph an inequality for the advertising that Sheena's Lawn Care can afford.
- **20.** Astronomy The rockets of a Mars probe require oxygen to lift off from the surface and return to Earth. Suppose the probe can produce 0.78 L of oxygen for every kg of water and 0.32 L of oxygen for every kg of carbon dioxide. At least 56 L of oxygen are needed. Let x represent the kg of water available and y represent the kg of carbon dioxide.
 - a. Write and graph an inequality for the liters of oxygen that will be sufficient for liftoff.
 - **b.** If the probe collects 36 kg of water and 88 kg of carbon dioxide, will it be enough for liftoff?

Extra Practice Skills Practice p. S6 Application Practice p. S33

- 21. Recreation Amber has a \$200 gift card for boat rentals. She rents kayaks at \$8 and canoes at \$12 per hour. Let x be the number of hours of kayak rentals and v be the number of hours of canoe rentals.
 - **a.** Write and graph an inequality for the possible number of hours of each that she can rent.
 - **b.** If Amber rents kayaks for 10 hours, how many hours can she rent canoes for?



Solve each inequality for y. Graph the solution.

22.
$$-4y < 4(3x - 5)$$

23.
$$-3(-10x + 2y) \ge 24$$
 24. $-\frac{1}{2}x + \frac{1}{5}y \le -1$

24.
$$-\frac{1}{3}x + \frac{1}{5}y \le -1$$

Graph each inequality.

25.
$$-4y > 10x - 20$$

26.
$$y-5 \ge 4(x-2)$$
 27. $6x+3y<0$

27.
$$6x + 3y < 0$$

28.
$$y + \frac{3}{4} \le \frac{5}{2} \left(x - \frac{1}{2} \right)$$
 29. $\frac{9 - 3y}{2} \ge 6x$

29.
$$\frac{9-3y}{2} \ge 6x$$


30.
$$x \le 4$$

31.
$$4x - 5y < 7x - 3y$$

32.
$$2x - 5y \le -4x + 15$$
 33. $x > -2$

33.
$$x > -2$$

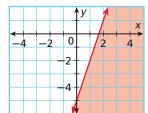
- **34.** School Tickets to the math club dance cost \$5 if bought in advance and \$6 at the door. The math club needs to make a total of at least \$600 from ticket sales for the dance.
 - **a.** Let x be the number of tickets sold in advance and y be the number of tickets sold at the door. Write and graph an inequality for the total amount in ticket sales that the math club needs.
 - **b.** If the math club sells 30 tickets in advance, how many tickets must be sold at the door for the math club to reach its goal?
- **35.** Fund-raising The junior class is selling pizza and beverages at a basketball game. The class makes a profit of \$1.25 on each slice of pizza and \$0.50 on each beverage. Let x be the number of pizza slices and y be the number of beverages.
 - a. Write and graph an inequality that shows the number of pizza slices and number of beverages the class must sell to make a profit of at least \$150.
 - **b.** If the junior class sells 75 slices of pizza and 150 beverages, will the class make its goal?
- **36.** Critical Thinking Tickets to an event cost \$5 for adults and \$2 for students. Total ticket sales were more than \$300. Jane and Erin graphed the situation as an inequality. Jane let x be the number of adult tickets sold, and Erin let x be the number of student tickets sold. How did their graphs differ? Which graph, if either, was incorrect?



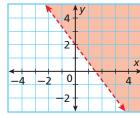
- **37.** This problem will prepare you for the Multi-Step Test Prep on page 132.
 - A ship starting 500 nautical miles from port can travel at a speed of 27 knots or less.
 - **a.** How long does the trip to port take?
 - **b.** Graph the ship's distance over the trip. What do the points above the boundary line represent?
 - c. What if...? Suppose the minimum speed at any point during the trip is 10 knots. How far from port is the ship after 12 hours?

Write an inequality for each graph.

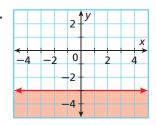
38.



39.



40.



- **41. Critical Thinking** Compare the graphs of 30y < 90 + x and 30y + x < 90. How are they alike? How are they different?
- **42. Home Economics** Omar uses almonds and raisins in a high-fiber recipe. Almonds have 3.3 g of fiber per ounce and raisins have 2.7 grams of fiber per ounce. He wants at least 5 grams of fiber from these ingredients in a recipe.
 - **a.** Let *x* be the number of ounces of almonds and *y* be the number of ounces of raisins. Write and graph an inequality for the amount of fiber from almonds and raisins that Omar wants in the recipe.



- **b.** If Omar uses 0.5 ounce of almonds, how many ounces of raisins can he use?
- **c. What if...?** Suppose Omar uses 2 ounces of almonds. What happens to the value of *y* in the inequality? What does this mean in the context of the problem?
- **43.** A banquet room is to be filled with round tables and rectangular tables. The round tables have 8 chairs each, and the rectangular tables have 6 chairs each. Let *x* be the number of round tables and *y* be the number of rectangular tables.
 - **a.** Write and graph an inequality for the number of each type of table needed to have at least 220 chairs.
 - **b.** Due to fire regulations, there can be no more than 300 chairs. Write and graph an inequality to reflect this.
 - c. Compare your graphs. How do they differ?



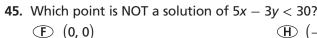
44. Which inequality best represents the set of points graphed here?

(A)
$$y < 2x + 3$$

©
$$y \ge 2x + 3$$

B
$$4x - 2y < -6$$

①
$$4x + 2y > 6$$





G
$$(3, -5)$$

$$\bigcirc$$
 $(-3,5)$



(A)
$$y \le \frac{7}{3}x - \frac{4}{3}$$

$$\bigcirc y \ge -\frac{7}{3}x - \frac{4}{3}$$

(B)
$$y \le -\frac{7}{3}x + \frac{4}{3}$$

①
$$y \ge \frac{7}{3}x + \frac{4}{3}$$

- **47.** What points represent the intercepts of the boundary line of the graph of $y \le 3x 9$?
 - **(**0, 9) and (3, 0)

 \oplus (0, 9) and (-3, 0)

G (0, 3) and (-9, 0)

- \bigcirc (0, -9) and (3, 0)
- **48.** Each dime adds 8 minutes to the time on a parking meter, and each quarter adds 20 minutes. The maximum time is 3 hours. The previous driver left 37 minutes of time. Adding which coins would NOT result in getting the maximum time?
 - A 3 dimes and 6 quarters
- © 8 dimes and 4 quarters
- **B** 13 dimes and 2 quarters
- **D** 5 dimes and 5 quarters
- **49. Short Response** Describe a problem situation using inequalities in which it would make sense to have negative *x* or *y*-values.


CHALLENGE AND EXTEND

Graph each inequality.

50.
$$4(4x - 3y) < 5(2 + 3x) - 10y$$

51.
$$\frac{4+3y-2x}{6} \ge \frac{3x-2-3y}{-4}$$

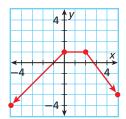
- **52. What if...?** Suppose when you graph a *y* > inequality on a graphing calculator, you find that the entire screen is shaded. What does this indicate about the inequality? What might you do to show the graph of the inequality more accurately?
- **53.** The graph of y = 500(x 1) is shown in the **ZDecimal** window.
 - **a.** Is the line really vertical? Explain.
 - **b.** For the graph of $y \le 500(x-1)$, which side of the line should be shaded? Justify your answer.



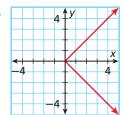
SPIRAL REVIEW

Use the vertical line test to determine whether each graph represents a function. (Lesson 1-6)

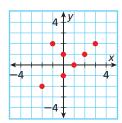




55.



56.



Give the coordinates of the translated point when the original point is (-4, 3). (Lesson 1-8)

- **57.** horizontal translation of –1
- **58.** reflection across the y-axis

59. vertical translation of 3

60. (x+7, y-5)

Write an equation of each line in slope-intercept form. Each line passes through the point (1,-7). (Lesson 2-4)

61. passing through (1, 3)

62. parallel to $y = \frac{1}{2}x - 5$

63. with a slope of 0.25

64. perpendicular to 3x - y = -4








Sailing Away Crossing the Atlantic Ocean in a sailboat is a prestigious feat that many sailors attempt. Some of the speed records for the west-to-east trip from New York to England are shown in the table.

Transatlantic Sailing Records (New York to England)							
Yacht	Year	Average Speed (knots)					
Atlantic	1905	USA	10.02				
Royale II	1986	France	15.47				
Jet Services V	1990	France	18.62				
PlayStation	2001	USA	25.78				

- **1.** The length of the course that each yacht sailed, from the Ambrose Light Tower in New York to Lizard Point in England, is 3364 statute miles. How much longer did the *Atlantic* take to complete the trip than the *PlayStation*?
- **2.** Dolphins can swim about 20 statute miles per hour. If a dolphin were racing against each of the yachts in the table, in which place would the dolphin finish?
- 3. Graph the distance in nautical miles that the *PlayStation* could cover over a period from 0 to 48 hours. The sailing distance from New York to Florida is 947 nautical miles. Use your graph to estimate how long it would take the *PlayStation* to make this trip.
- **4.** In 1980, the *Paul Ricard* broke the *Atlantic's* record for time crossing the Atlantic Ocean. The *Paul Ricard* finished the crossing in 10 days, 5 hours, and 14 minutes. Write a linear equation that describes the distance in nautical miles that the *Paul Ricard* covered as a function of time in hours.
- **5.** Write and graph an inequality to show the possible distance *d* in statute miles that the *Atlantic* could cover in *t* hours. Is the point (7.5, 85) a solution to the inequality? Explain the meaning of this point in the context of the problem.



Quiz for Lessons 2-1 Through 2-5

2-1 Solving Linear Equations and Inequalities

Solve.

1.
$$15 + 8x = 3x$$

3.
$$12 - 15x = 25 - 5x$$

2.
$$\frac{3}{2}(5x+7)=16$$

4.
$$3(x+5) - 8(x-3) = 20$$

Solve and graph.

5.
$$45 \ge -25 + 10x$$

7.
$$4(9-2x) \le 3(4x+2)$$

6.
$$12 - 4x < 24$$

8.
$$5x - 4(2x + 6) \ge 15$$

9. Marie has \$55 in her bank account, and she would like to buy a video game system that costs \$395. Marie saves \$6 for each hour she works. How many hours must Marie work to have enough money to buy the video game system?

2-2 Proportional Reasoning

Solve each proportion.

10.
$$\frac{x}{12} = \frac{8}{3}$$

11.
$$\frac{3}{5} = \frac{4x}{9}$$

12.
$$\frac{5}{-x} = \frac{2.5}{8}$$

11.
$$\frac{3}{5} = \frac{4x}{9}$$
 12. $\frac{5}{-x} = \frac{2.5}{8}$ **13.** $\frac{5}{9} = \frac{4}{2x - 3}$

14. A building casts a 24-foot shadow at the same time that a 6-foot-tall person casts an 8-foot shadow. How tall is the building?

2-3 Graphing Linear Functions

Find the intercepts and graph each line.

15.
$$2x + 3y = 18$$

16.
$$5x - 3y = -15$$

17.
$$\frac{1}{2}x + 2y = 0$$

16.
$$5x - 3y = -15$$
 17. $\frac{1}{2}x + 2y = 6$ **18.** $-x - y = \frac{7}{2}$

Write each function in slope-intercept form. Then graph the function.

19.
$$y - 3x = 1$$

20.
$$4x + 2y = 8$$

21.
$$3x - 10 - 5y = 0$$
 22. $5 - x = \frac{y}{3}$

22.
$$5 - x = \frac{y}{3}$$

2-4 Writing Linear Functions

Write an equation in slope-intercept form for each line.

24. slope
$$\frac{3}{4}$$
 and through $(4, -6)$

25. parallel to
$$y = \frac{3}{2}x - 6$$
 and through $(-6, 2)$

26. perpendicular to
$$5x + 2y = 8$$
 and through $(5, 3)$

2-5 Linear Inequalities in Two Variables

Solve for *y* in each inequality. Then graph.

27.
$$y - 1 \le 5$$

28.
$$2x + 5y > 10$$

29.
$$3x - 4y > 5x + 12$$

30.
$$3(2x-1) + y > 6x-4$$

31. Dorothy has \$30 to spend on holiday cards. Large cards cost \$2.50 each, and small cards cost \$1.50 each. Write and graph an inequality for the number of cards Dorothy can purchase.

Transforming Linear Functions

Objectives

Transform linear functions.

Solve problems involving linear transformations.

Why learn this?

Transformations allow you to visualize and compare many different functions at once.

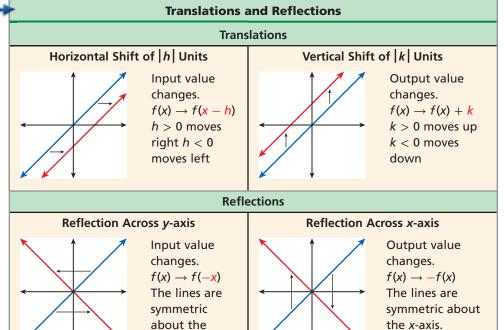
In Lesson 1-8, you learned to transform functions by transforming each point. Transformations can also be expressed by using function notation.





Helpful Hint

To remember the difference between vertical and horizontal translations, think: "Add to y, go high." "Add to x, go left."

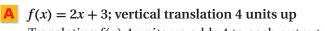


EXAMPLE

Translating and Reflecting Linear Functions

y-axis.

Let g(x) be the indicated transformation of f(x). Write the rule for g(x).




Translating f(x) 4 units up adds 4 to each output value.

g(x) = f(x) + 4 Add 4 to f(x). g(x) = (2x + 3) + 4 Substitute 2x + 3 for f(x).

g(x) = 2x + 7 Simplify.

Check Graph f(x) and g(x) on a graph

Check Graph f(x) and g(x) on a graphing calculator. The slopes are the same, but the *y*-intercept has moved 4 units up from 3 to 7. \checkmark



Let g(x) be the indicated transformation of f(x). Write the rule for g(x).

B linear function defined in the table; reflection across *y*-axis

Step 1 Write the rule for f(x) in slope-intercept form.

he <i>y</i> -intercept is 2.	The table contains
	(0, 2).

 x
 f(x)

 -1
 0

 0
 2

 1
 4

Find the slope:

$$m = \frac{2-0}{0-(-1)} = \frac{2}{1} = 2$$
 Use $(-1, 0)$ and $(0, 2)$.

$$y = mx + b$$
 Slope-intercept form

$$y = 2x + 2$$
 Substitute 2 for m and 2 for b.

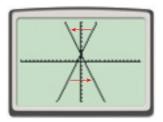
$$f(x) = 2x + 2$$
 Replace y with $f(x)$.

Step 2 Write the rule for g(x). Reflecting f(x) across the *y*-axis replaces each x with -x.

$$g(x) = 2(-x) + 2$$
 $g(x) = f(-x)$

$$g(x) = -2x + 2$$

Check Graph f(x) and g(x) on a graphing calculator. The graphs are symmetric about the y-axis. ✓





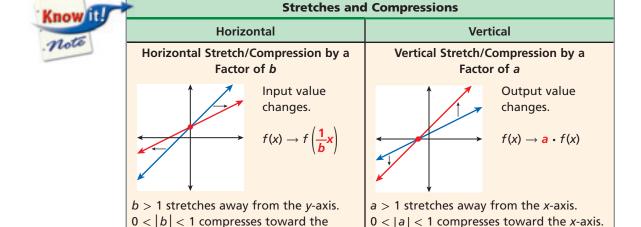
y-axis.

Let g(x) be the indicated transformation of f(x). Write the rule for g(x).

1a.
$$f(x) = 3x + 1$$
; translation 2 units right

1b. linear function defined in the table; a reflection across the *x*-axis

Stretches and compressions change the slope of a linear function. If the line becomes steeper, the function has been stretched vertically or compressed horizontally. If the line becomes flatter, the function has been compressed vertically or stretched horizontally.



Helpful Hint

These don't change!

 y-intercepts in a horizontal stretch or compression

 x-intercepts in a vertical stretch or

compression

EXAMPLE 2 Stretching and Compressing Linear Functions

Let g(x) be a horizontal compression of f(x) = 2x - 1 by a factor of $\frac{1}{3}$. Write the rule for g(x), and graph the function.

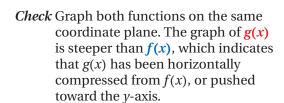
Horizontally compressing
$$f(x)$$
 by a factor of $\frac{1}{3}$ replaces each x with $\frac{1}{b}x$ where $b = \frac{1}{3}$.

$$g(x) = 2\left(\frac{1}{b}\right)x - 1$$
For horizontal compression, use $\frac{1}{b}$.

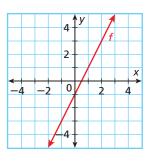
$$= 2\left(\frac{1}{\frac{1}{3}}\right)x - 1$$
Substitute $\frac{1}{3}$ for b .

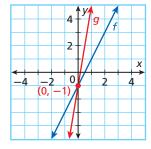
$$= 2(3x) - 1$$
Replace x with $3x$.

Simplify.



g(x) = 6x - 1







2. Let g(x) be a vertical compression of f(x) = 3x + 2 by a factor of $\frac{1}{4}$. Write the rule for g(x).

Some linear functions involve more than one transformation. Combine transformations by applying individual transformations one at a time in the order in which they are given.

For multiple transformations, create a temporary function—such as h(x) in Example 3 below—to represent the first transformation, and then transform it to find the combined transformation.

EXAMPLE

Combining Transformations of Linear Functions

Let g(x) be a vertical shift of f(x) = x down 2 units followed by a vertical stretch by a factor of 5. Write the rule for g(x).

Step 1 First perform the translation.

Translating f(x) = x down 2 units subtracts 2 from the function. You can use h(x) to represent the translated function.

$$h(x) = f(x) - 2$$
 Subtract 2 from the function.

$$h(x) = x - 2$$
 Substitute x for $f(x)$.

Step 2 Then perform the stretch.

Stretching h(x) vertically by a factor of 5 multiplies the function by 5.

$$g(x) = 5 \cdot h(x)$$
 Multiply the function by 5.

$$g(x) = 5(x-2)$$
 Because $h(x) = x - 2$, substitute $x - 2$ for $h(x)$.

$$g(x) = 5x - 10$$
 Simplify.



3. Let g(x) be a vertical compression of f(x) = x by a factor of $\frac{1}{2}$ followed by a horizontal shift 8 units left. Write the rule for g(x).

EXAMPLE 4 Fund-raising Application

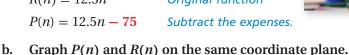
The Dance Club is selling beaded purses as a fund-raiser. The function R(n) = 12.5nrepresents the club's revenue in dollars where *n* is the number of purses sold.

The club paid \$75 for the materials needed to make the purses. Write a new function P(n) for the club's profit.

The initial costs must be subtracted from the revenue.

$$R(n) = 12.5n$$

Original function

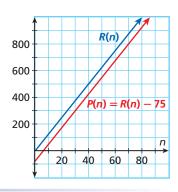


Graph both functions. The lines have the same slope but different y-intercepts.

Note that the profit can be negative but the number of purses sold cannot be less than 0.

Describe the transformation(s) that have been applied.

The graphs indicate that P(n) is a translation of R(n). Because 75 was subtracted, P(n) = R(n) - 75. This indicates a vertical shift 75 units down.





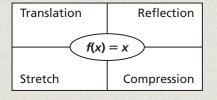
- **4. What if...?** The club members decided to double the price of each purse.
- **a.** Write a new profit function S(n) for the club.
- **b.** Graph S(n) and P(n) on the same coordinate plane.
- **c.** Describe the transformation(s) that have been applied.

THINK AND DISCUSS

- **1.** Identify the horizontal translation that would have the same effect on the graph of f(x) = x as a vertical translation of 6 units.
- **2.** Give an example of two different transformations of f(x) = 2x that would result in g(x) = 2x - 6.
- **3.** Describe the transformation that would cause all of the function values to double



GET ORGANIZED Copy and complete the graphic organizer. In each box, give an example of the indicated transformation of the parent function f(x) = x. Include an equation and a graph.





GUIDED PRACTICE

SEE EXAMPLE p. 134

Let g(x) be the indicated transformation of f(x). Write the rule for g(x).

1. linear function defined by the table; vertical translation 1.5 units up

х	-2	-1	0		
f(x)	3.5	2	0.5		

SEE EXAMPLE

p. 136

- **2.** f(x) = -x + 5; horizontal translation 2 units left
- **3.** $f(x) = \frac{1}{3}x 2$; vertical stretch by a factor of 3
 - **4.** f(x) = -2x + 0.5; horizontal stretch by a factor of $\frac{4}{3}$.

SEE EXAMPLE p. 136

Let g(x) be the indicated combined transformation of f(x) = x. Write the rule for g(x).

- **5.** vertical compression by a factor of $\frac{2}{3}$ followed by a vertical shift 6 units down
- **6.** horizontal shift right 4 units followed by a horizontal stretch by a factor of $\frac{3}{2}$

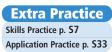
SEE EXAMPLE p. 137

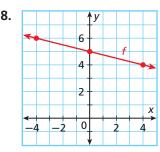
- **7. Advertising** An electronics company is changing its Internet ad from a banner ad to a pop-up ad. The cost of the banner ad in dollars is represented by C(n) = 0.30n + 5.00 where n is the average number of hits per hour. The cost of the pop-up ad will double the cost per hit.
 - **a.** Write a new cost function D(n) for the ads.
 - **b.** Graph C(n) and D(n) on the same coordinate plane.
 - **c.** Describe the transformation(s) that have been applied.

PRACTICE AND PROBLEM SOLVING

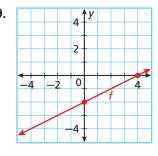
Let g(x) be the indicated transformation of f(x). Write the rule for g(x).



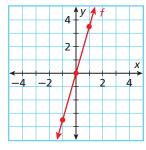




Reflection across the *x*-axis



Vertical translation 2 units down



10.

Horizontal compression by a factor of 0.5

11. linear function defined by the table; vertical stretch by a factor of 1.2 units

X	1	5	9
f(x)	0	-2	-4

12. f(x) = -3x + 7; vertical compression by a factor of $\frac{3}{4}$

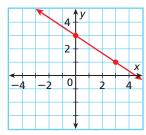
Let g(x) be the indicated combined transformation of f(x) = x. Write the rule for g(x).

- **13.** horizontal stretch by a factor of 2.75 followed by a horizontal shift 1 unit left
- **14.** vertical shift 6 units down followed by a vertical compression by a factor of $\frac{2}{3}$

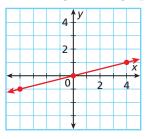
- **15. Consumer Economics** In 1997, Southwestern Bell increased the price for local pay-phone calls. Before then, the price of a call could be determined by f(x) = 0.15x + 0.25, where x was the number of minutes after the *first* minute. The company increased the cost of the first minute by 10 cents.
 - **a.** Write a new price function g(x) for a phone call.
 - **b.** Graph f(x) and g(x) on the same coordinate plane.
 - **c.** Describe the transformation(s) that have been applied.

Write the rule for the transformed function g(x) and graph.

16.

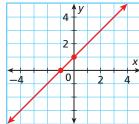


Reflection across the ν -axis



Vertical stretch by a factor of 8

18.



Horizontal stretch by a factor of 3

History



The Cumberland Road, built in the early 1800s from Cumberland, Maryland to St. Louis, Missouri, was the most ambitious road project of its time.

History Historic tolls for traveling on the Cumberland Road in Pennsylvania are shown on the sign. Toll was paid every 15 miles.

- **19.** Write a function to represent the cost for 1 horse and rider to travel *n* miles with a score of sheep. What transformation describes the change in cost if the sheep were replaced by cattle?
- **20.** Write a function to represent the cost for a carriage with 2 horses and 4 wheels to travel *n* miles. Name two different transformations that would represent a 6¢ increase in the toll rate.



- **21. Critical Thinking** Consider the linear function f(x) = x.
 - **a.** Shift f(x) 2 units up and then reflect it over the x-axis.
 - **b.** Perform the same transformations on f(x) again but in reverse order.
 - **c.** Make a conjecture about the order in which transformations are performed.



22. Write About It Which transformations affect the slope of a linear function, and which transformations affect the y-intercept? Support your answers.



- **23.** This problem will prepare you for the Multi-Step Test Prep on page 164. Use the data set $\{1, 5, 10, 17, 23, 23, 38, 60\}$. a. Find the mean, median, mode, and range.

 - **b.** How does adding 7 to each number affect the mean, median, mode, and range?
 - **c.** How does multiplying each number by 4 affect the mean, median, mode, and range?
 - **d.** How does multiplying each number by 2 and then adding 5 affect the mean, median, mode, and range?



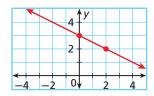


- 24. The cost function C of rent at an apartment complex increased \$50 last year and another \$60 this year. Which function accurately reflects these changes?
 - \bigcirc 60(C + 50)
- **B** 60(50C)
- (C) (C + 50) + 60 (D) 50C + 60
- **25.** Given f(x) = 28.5x + 45.6, which function decreases the *y*-intercept by 20.3?
 - (F) q(x) = 8.2x + 45.6

(H) q(x) = 28.5x + 25.3

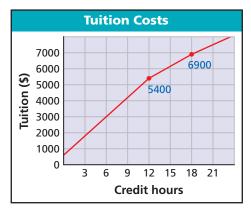
G q(x) = 8.2x + 66.1

- $\int g(x) = 28.5x + 66.1$
- **26.** Which transformation describes a line that is parallel to f(x)?
 - \bigcirc f(3x)
- $egin{array}{c} \mathbf{B} & f\left(\frac{x}{2}\right) \end{array}$
- \bigcirc f(-2x)
- 27. Which transformation of $f(x) = \frac{1}{2}x 1$ could result in the graph shown?
 - (F) vertical shift 2 units down and reflection across x-axis
 - (G) horizontal shift 2 units left and reflection across x-axis
 - H vertical shift 2 units up and reflection across x-axis
 - horizontal shift 2 units right and reflection across x-axis



CHALLENGE AND EXTEND

- **28.** Give two different combinations of transformations that would transform f(x) = 3x + 4 into g(x) = 15x - 10.
- **29.** Give an example of two transformations of f(x) = x that can be performed in any order and result in the same transformed function.
- **30. Education** The graph shows the tuition at a university based on the number of credit hours taken. The rate per credit hour varies according to the number of hours taken: less than 12 hours, 12 to 18 hours, and greater than 18 hours.
 - **a.** Write the linear function that represents each segment of the graph.
 - **b.** Write the linear functions that would reflect a 12% increase in all tuition costs.



SPIRAL REVIEW

Write each expression in expanded form. (Lesson 1-5)

31.
$$\left(\frac{3}{5}d^2\right)^3$$

33.
$$-(2n)^4$$

33.
$$-(2n)^4$$
 34. $-a^5(6a)^{-1}$

Determine if each line is vertical, horizontal, or neither, and graph the line. (Lesson 2-3)

35.
$$y = -6$$

36.
$$x = \frac{3}{7}$$

37.
$$y = -x$$

38.
$$5.1 = v$$

39. Money Express Henry's bonus as a function of the ads that Henry sells. How many ad spots must Henry sell to earn \$520 as a bonus? (Lesson 2-4)

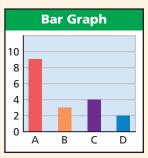
Henry	Henry's Bonus						
Ads Sold	Bonus (\$)						
12	65						
16	195						
21	357.50						



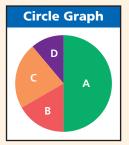
See Skills Bank page S69

Statistical Graphs

Statistical data may be displayed in bar graphs or circle graphs. Use a bar graph to compare numerical amounts. Use a circle graph to compare parts of a whole.



A bar graph compares numerical amounts.



A circle graph compares parts of a whole.

The bar graph shows the numbers of pets owned by a group of students in a pet owners club.

Example

Use the bar graph. Find the central angle measure for the named category in a related circle graph, to the nearest degree.

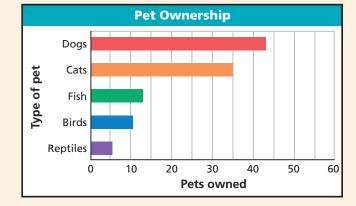
Category: birds

1 Compute the total number of pets. Add the number of dogs, cats, fish, reptiles, and birds.

$$6 + 11 + 43 + 35 + 13 = 108$$

2 Find the number of pets in the category.

11 birds



3 A circle consists of 360°. Write and solve a proportion.

Part →
$$\frac{11}{108} = \frac{n}{360}$$
 ← Circle part
 ← Circle whole

4 Solve for the central angle.

$$11 \cdot 360 = 108n$$
$$37^{\circ} \approx n$$

Try This

Find the central angle measure for each category, to the nearest degree.

- **1.** fish
- **2.** reptiles
- **3.** dogs
- 4. cats
- **5.** fish, birds, and reptiles combined
- **6.** What categories combined give a central angle of approximately 207°?



Curve Fitting with Linear Models

Objectives

Fit scatter plot data using linear models with and without technology.

Use linear models to make predictions.

Vocabulary

regression correlation line of best fit correlation coefficient

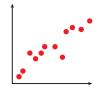
Who uses this?

Anthropologists can use linear models to estimate the heights of ancient people from bones that the anthropologists find. (See Example 2.)

Researchers, such as anthropologists, are often interested in how two measurements are related. The statistical study of the relationship between variables is called regression.

A *scatter plot* is helpful in understanding the form, direction, and strength of the relationship between two variables.

Correlation is the strength and direction of the linear relationship between the two variables.



Positive correlation, positive slope



Negative correlation, negative slope



Relatively no correlation

If there is a strong linear relationship between two variables, a line of best fit, or a line that best fits the data, can be used to make predictions.

EXAMPLE

Try to have about

the same number

below the line of

best fit.

of points above and

Meteorology Application

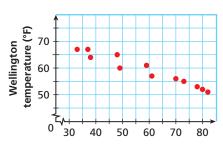
Akron, Ohio, and Wellington, New Zealand, are about the same distance from the equator. Make a scatter plot for the temperature data, identify the correlation, and then sketch a line of best fit and find its equation.

Average High Temperatures (°F) Aug Jan Feb Mar Mav Jun Jul Sep Oct Nov Dec Apr Akron 33 37 48 59 70 78 82 80 73 61 49 38 51 52 Wellington 67 65 61 56 53 55 57 60 64

Step 1 Plot the data points.

 $\label{eq:Step2} \textbf{Step 2} \ \ \textbf{Identify the correlation}.$

Notice that the data set is negatively correlated—as the temperature rises in Akron, it falls in Wellington.



Step 3 Sketch a line of best fit. Draw a line that splits the data evenly above and below.

Step 4 Identify two points on the line. For this data, you might select (30, 70) and (80, 52).

Step 5 Find the slope of the line that models the data.

$$m = \frac{70 - 52}{30 - 80} = \frac{18}{-50} = -0.36$$

Use the point-slope form.

$$y - y_1 = m(x - x_1)$$
 Point-slope form

$$y - 70 = -0.36(x - 30)$$
 Substitute.

$$y = -0.36x + 80.8$$
 Simplify.

An equation that models the data is y = -0.36x + 80.8.



1. Basketball Make a scatter plot for this set of data. Identify the correlation, sketch a line of best fit, and find its equation.

Wellington temperature (°F)

70

60

(30, 70)

40

50

60 70

-0.36x + 80.8

(80, 52)

Points Scored in Ten Games										
Minutes Played	28	35	8	20	39	23	19	27	15	30
Points Scored	16	13	2	12	31	10	9	15	4	19

The **correlation coefficient** *r* is a measure of how well the data set is fit by a model.



Properties of the Correlation Coefficient *r*

r is a value in the range $-1 \le r \le 1$.

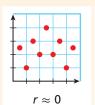
If r = 1, the data set forms a straight line with a positive slope.

If r = 0, the data set has no correlation.

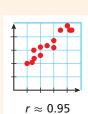
If r = -1, the data set forms a straight line with a negative slope.







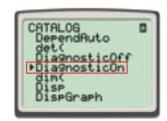




Caution!

Don't confuse slope with the *value* of *r*. Whether a line has a slope of 10 or a slope of $\frac{1}{10}$, it can have an *r*-value of 1. The *r*-value and the slope have the same sign.

You can use a graphing calculator to perform a linear regression and find the correlation coefficient *r*. To display the correlation coefficient, you may have to turn on the diagnostic mode. To do this, press 2nd 0 and choose the **DiagnosticOn** mode.



EXAMPLE 2 Anthropology Application

Anthropologists use known relationships between the height and length of a woman's humerus bone, the bone between the elbow and the shoulder, to estimate a woman's height. Some samples are shown in the table.

Bone Length and Height in Women											
Humerus Length (cm)	35	27	30	33	25	39	27	31			
Height (cm)	167	146	154	165	140	180	149	155			

a. Make a scatter plot of the data with humerus length as the independent variable.

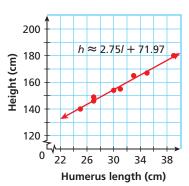
The scatter plot is shown at right.

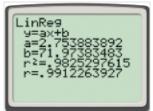
b. Find the correlation coefficient r and the line of best fit. Interpret the slope of the line of best fit in the context of the problem.

Enter the data into lists **L1** and **L2** on a graphing calculator. Use the linear regression feature by pressing STAT, choosing CALC, and selecting 4:LinReg. The equation of the line of best fit is $h \approx 2.75\ell + 71.97$.

The slope is about 2.75, so for each 1 cm increase in humerus length, the predicted increase in a woman's height is 2.75 cm.

The correlation coefficient is $r \approx 0.991$, which indicates a strong positive correlation.





c. A humerus 32 cm long was found. Predict the woman's height.

The equation of the line of best fit is $h \approx 2.75\ell + 71.97$. Use the equation to predict the woman's height. For a 32-cm-long humerus,

$$h \approx 2.75(32) + 71.97$$
 Substitute 32 for ℓ .

 $h \approx 159.97$

The height of a woman with a 32-cm-long humerus would be about 160 cm.



2. The gas mileage for randomly selected cars based upon engine horsepower is given in the table.

	Gas Mileage and Horsepower of Cars												
Horsepower	175	255	140	165	115	120	190	180	110	125			
Mileage (mi/gal)	22	13	25	18	32	28	15	21	35	30			

- **a.** Make a scatter plot of the data with horsepower as the independent variable.
- **b.** Find the correlation coefficient *r* and the line of best fit. Interpret the slope of the line in the context of the problem.
- **c.** Predict the gas mileage for a 210-horsepower engine.



To enter data into lists on a graphing calculator, press STAT and select 1:Edit. Enter the x-values in the **L1** column and the y-values in the

L2 column.

EXAMPLE 3

Readina

a trend line.

A line of best fit may

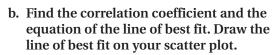
also be referred to as

Nutrition Application

Find the following information for this data set on the number of grams of fat and the number of calories in sandwiches served at Dave's Deli.

Dave	Dave's Deli Sandwiches Nutritional Information												
Fat (g)	5	9	12	15	12	10	21	14					
Calories	360	455	460	420	530	375	580	390					

a. Make a scatter plot of the data with fat as the independent variable. The scatter plot is shown below.



The correlation coefficient is r = 0.682. The equation of the line of best fit is $y \approx 11.1x + 309.8$.



c. Predict the amount of fat in a sandwich with 500 Calories. How accurate do you think your prediction is?

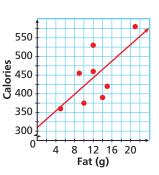
$$500 \approx 11.1x + 309.8$$

Calories is the dependent variable.

$$190.2\approx 11.1x$$

$$17.1 \approx x$$

The line predicts 17.1 grams of fat, but the scatter plot and the value of *r* show that fat content by itself is *not* a good predictor of the number of calories in a sandwich at Dave's.





3. What If...? Use the equation of the line of best fit to predict the number of grams of fat in a sandwich with 420 Calories. How close is your answer to the value given in the table?

THINK AND DISCUSS

- **1.** Explain whether the *r*-value is positive or negative if the line of best fit for data from two variables is y = 3.2x 12.5.
- **2.** Tell which correlation coefficient, r = 0.65 or r = -0.75, indicates a stronger linear relationship between two variables. Justify your answer.



3. GET ORGANIZEDCopy and complete the graphic organizer.
Make a scatter plot for each type of correlation and estimate the *r*-value.

Correlation	Scatter Plot	Estimated <i>r</i> -value
Strong positive		
Weak positive		
No correlation		
Weak negative		
Strong negative		

GUIDED PRACTICE

- **1. Vocabulary** Explain what the following *correlation coefficients* tell you about two sets of data.
 - a. r = 0.4
- **b.** r = -0.96
- **c.** r = -0.02

SEE EXAMPLE

p. 142

2. Driving Make a scatter plot for this data set using gallons as the independent variable. Identify the correlation, sketch a line of best fit, and find its equation.

	Distance Traveled											
Gallons	11.2	9.8	10.6	10.1	12.3	8.7	10.1					
Distance (mi)	338	296	332	324	368	263	305					

SEE EXAMPLE

p. 144

3. Home Economics Use the data relating the average temperature in a month to the heating bill at Claire's house that month.

(Claire's Heating Bills										
Mean Temperature (°F)	Mean Temperature (°F) 38 42 44 36 42 49 38										
Heating Bill (\$)	93	79	75	83	74	67	86				

- a. Make a scatter plot using mean temperature as the independent variable.
- **b.** Find the correlation coefficient and the equation of the line of best fit. Draw the line of best fit on your scatter plot.
- **c.** Predict the heating bill for a month in which the average temperature is 40° F. How accurate do you think your prediction is?

SEE EXAMPLE

p. 145

4. School Here are the number of teachers and the number of students at a randomly selected sample of high schools in a city.

	Teach	ers and	Stude	nts at S	elected	School	s	
Teachers	92	52	114	49	110	62	76	84
Students	1050	653	753	381	1312	813	496	910

- **a.** Make a scatter plot of the data using teachers as the independent variable.
- **b.** Find the correlation coefficient and the equation of the line of best fit. Draw the line of best fit on your scatter plot.
- **c.** Predict the number of teachers in a high school that has 600 students. How accurate do you think your prediction is?

PRACTICE AND PROBLEM SOLVING

5. Chemistry Make a scatter plot for this data set using the atomic number as the independent variable. Identify the correlation, sketch a line of best fit, and find its equation.

	Selected Chemical Elements													
Atomic Number	89	13	95	51	18	33	85	56	97	4	83	107	5	35
Atomic Mass	227	27	243	122	40	75	210	137	247	9	209	264	11	80

Independer	nt Practice
For Exercises	See Example
5	1
6	2
7	3

Extra Practice
Skills Practice p. S7
Application Practice p. S33

6. Biology Hummingbird wing beat rates are much higher than those in other birds. Estimates for various species are given in the table.

	Hum	mingbi	rd Wing	Beats			/		
Mass (g) 3.1 2.0 3.2 4.0 3.7 1.9									
Wing Beats (per s)	60	85	50	45	55	90	40		

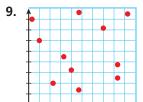
- **a.** Make a scatter plot of the data using mass as the independent variable.
- **b.** Find the correlation coefficient and the equation of the line of best fit. Draw the line of best fit on your scatter plot.
- **c.** Predict the wing beats rate for a Giant Hummingbird with a mass of 19 g. How accurate do you think your prediction is?
- **7. Ticket Pricing** The manager of a band has kept track of the price of tickets and the attendance at the band's recent concerts.

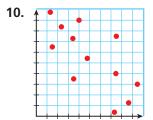
	Concert Attendance by Ticket Price											
Price (\$)	6	5	8.5	8	10	5.50	7	7.5	8			
Attendance	213	256	155	194	160	267	258	210	235			

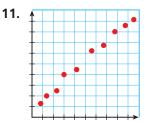
- **a.** Make a scatter plot of the data using price as the independent variable.
- **b.** Find the correlation coefficient and the equation of the line of best fit. Draw the line of best fit on your scatter plot.
- **c.** Predict the attendance at a concert where the price of tickets is \$9. How accurate do you think your prediction is?
- **8.** Make a scatter plot for this data set. Estimate to find the equation of the line of best fit.

х	2	8	15	21	24	30	33	37
У	71	63	64	194	160	267	258	210

Estimation Estimate the value of *r* for each scatter plot.







12. Aviation Make a scatter plot for the lengths and wingspans of planes in the American Airlines fleet. Sketch a line of best fit with length as the independent variable, and find its equation.

737	Super 80	757	767	A300	777
113 ft T 130 ft	108 ft 	124 ft 	147 ft	156 ft 180 ft	200 ft 209 ft



13. This problem will prepare you for the Multi-Step Test Prep on page 164.

The table gives the scores of the first 10 entries in a livestock show competition.

- **a.** What equation could you use to estimate the score from the place? Graph the equation.
- **b.** Suppose each score is increased by 5. How would this affect the equation and graph of the line?

Competition Results							
Place	Score	Place	Score				
1	95	6	90				
2	93	7	89				
3	92	8	87				
4	91	9	86				
5	90	10	85				

14. Athletics Use the data set relating the number of steps per second to speed for a group of top female runners at different speeds.

Steps Taken by Distance Runners							
Speed (ft/s)	15.86	16.88	17.5	18.62	19.97	21.06	22.11
Steps per second	3.05	3.12	3.17	3.25	3.36	3.46	3.55

Make a scatter plot of the data using speed as the independent variable. Find the correlation coefficient and the line of best fit, and draw it on your scatter plot. Use your equation to predict the number of steps per second taken by a runner going 18 feet per second. How accurate is your prediction? Explain.

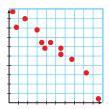
15. Paleontology The table below shows the lengths of the femur, a leg bone, and the humerus, an arm bone, for five fossil specimens of the archaeopteryx, an extinct animal that had feathers and characteristics of a reptile.

Archaeopteryx Bone Lengths					
Femur Length (cm)	38	56	59	64	74
Humerus Length (cm)	41	63	70	72	84

- **a.** Make a scatter plot of the data using femur length as the independent variable. Find the correlation coefficient and the line of best fit. Draw the line of best fit on your scatter plot.
- **b.** What does the slope of your line mean for the archaeopteryx?
- **c.** Use your equation to predict the length of the femur of an archaeopteryx whose humerus is 50 cm long. How accurate do you think your prediction is?
- **16. Critical Thinking** Does a strong linear relationship between two variables mean that one causes the other (for example, if higher daily bee stings correspond to higher ice cream sales)? Explain.
- **17. Data Collection** Use a graphing calculator and a motion detector. Stand in a doorway and measure the distance to a person as the person walks from the opposite side of the room toward the motion detector. Is a linear model a good model for distance versus time? Explain.
- 1
- **18.** Write About It Describe the process of finding a line of best fit.



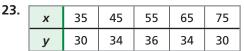
- **19.** The equation of the line of best fit for a set of data is y = 1.05x 1.3. Which of the following could be the correlation coefficient for the set of data?
 - (A) r = -1.3
- **B** r = -0.7
- (c) r = 0.8
- (D) r = 1.05
- 20. Which of the following best describes the correlation shown?
 - F Strong positive H Strong negative
 - **G** Weak positive **J** Weak negative



- 21. Which of the following relationships would likely have a negative correlation coefficient for an automobile?
 - (A) Age and total miles
- C Length and width
- **B** Age and resale value
- **D** Highway mileage and city mileage

CHALLENGE AND EXTEND

Are the data linear? Are the data related? Explain.



24. The following data sets were developed by statistician Frank Anscombe. Make a scatter plot of each set of data, and find r and a line of best fit. Why is it important to plot the data before using a linear model to make predictions?

	10										
у	9.14	8.14	8.74	8.77	9.29	8.1	6.13	3.1	9.13	7.26	4.74

				13								
l	У	7.46	6.77	12.74	7.11	7.81	8.84	6.08	5.39	8.15	6.42	5.73

SPIRAL REVIEW

Simplify each expression. (Lesson 1-4)

25.
$$3(x^2-2) + 4xy - 10x^2y + 5x^2$$
 26. $-a^4 + 3ab + (2a^2)^2$

26.
$$-a^4 + 3ab + (2a^2)^2$$

27.
$$-3g^2 + 3(g-4) - 2(g-g^2)$$

28.
$$n(4t^2-t)-10nt^2+nt$$

Solve and graph. (Lesson 2-1)

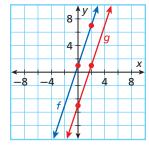
29.
$$3x < x - 12$$

30.
$$44 + 6x > -5x$$

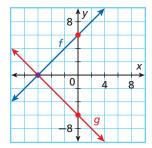
30.
$$44 + 6x > -5x$$
 31. $-2(q-4) + 3q \le 1 + q$

Write the equation for each function graphed. Describe g(x) as a transformation of f(x). (Lesson 2-6)

32.



33.





Solving Absolute-Value Equations and Inequalities

Objectives

Solve compound inequalities.

Write and solve absolutevalue equations and inequalities.

Vocabulary

disjunction conjunction absolute value

Reading Math

Dis- means "apart."
Disjunctions have
two separate pieces.
Con- means
"together."
Conjunctions
represent one piece.


Who uses this?

Absolute value can be used to represent the acceptable ranges for the dimensions of baseball bats classified by length or weight. (See Exercise 43.)

A compound statement is made up of more than one equation or inequality.

A **disjunction** is a compound statement that uses the word *or*.





Disjunction: $x \le -3$ OR x > 2 Set builder notation: $\{x | x \le -3 \cup x > 2\}$

A disjunction is true if and only if at least one of its parts is true.

A **conjunction** is a compound statement that uses the word *and*.

Conjunction: $x \ge -3$ AND x < 2 Set builder notation: $\{x | x \ge -3 \cap x < 2\}$ A conjunction is true if and only if all of its parts are true. Conjunctions can be written as a single statement as shown.

$$x \ge -3 \ and \ x < 2 \to -3 \le x < 2$$

EXAMPLE

Solving Compound Inequalities

Solve each compound inequality. Then graph the solution set.



 $x + 3 \le 2 \text{ OR } 3x > 9$

Solve both inequalities for *x*.

$$x + 3 \le 2$$

$$x \le -1$$

The solution set is all points that satisfy $\{x \mid x \le -1 \text{ or } x > 3\}$.



$$(-\infty, -1] \cup (3, \infty)$$

B $-2x < 8 \text{ AND } x - 3 \le 2$

Solve both inequalities for *x*.

$$-2x < 8$$

$$x-3 \leq 2$$

$$x > -4$$

$$x \leq 5$$

The solution set is the set of points that satisfy both x > -4 and $x \le 5$, $\{x \mid -4 < x \le 5\}$

$$(-4, 5]$$

Solve each compound inequality. Then graph the solution set.



 $x + 3 > 7 \text{ OR } 3x \ge 18$

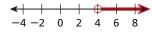
Solve both inequalities for x.

$$x + 3 > 7$$

$$3x \ge 18$$

$$x \ge 6$$

Because every point that satisfies $x \ge 6$ also satisfies x > 4, the solution set is $\{x | x > 4\}$.



 $(4, \infty)$



Solve each compound inequality. Then graph the solution set.

1a.
$$x - 2 < 1$$
 or $5x \ge 30$ **1b.** $2x \ge -6$ and $-x > -4$

1b.
$$2x \ge -6$$
 and $-x > -4$

1c.
$$x - 5 < 12$$
 or $6x \le 12$

1d.
$$-3x < -12$$
 and $x + 4 \le 12$

Recall that the **absolute value** of a number x, written |x|, is the distance from x to zero on the number line. Because absolute value represents distance without regard to direction, the absolute value of any real number is nonnegative.



Absolute Value

WORDS	NUMBERS	ALGEBRA
The absolute value of a real number x , $ x $, is equal to its distance from zero on a number line.	5 = 5 -5 = 5	$ x = \begin{cases} x \text{ if } x \ge 0 \\ -x \text{ if } x < 0 \end{cases}$

Absolute-value equations and inequalities can be represented by compound statements. Consider the equation |x| = 3.

Helpful Hint

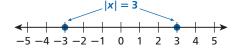
Think: Greator inequalities involving > or \ge symbols are disjunctions. Think: Less thand inequalities involving < or \le symbols are conjunctions.

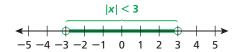
The solutions of |x| = 3 are the two points that are 3 units from zero. The solution is a disjunction: x = -3 or x = 3.

The solutions of |x| < 3 are the points that are less than 3 units from zero. The solution is a conjunction: -3 < x < 3.

The solutions of |x| > 3 are the points that are more than 3 units from zero. The solution is a disjunction:

$$x < -3 \text{ or } x > 3.$$









Absolute-Value Equations and Inequalities

For all real numbers x and all positive real numbers a:

$$|x| = a$$

$$x = -a \text{ OR } x = a$$

$$|x| < a$$

 $x > -a$ AND $x < a$

$$-a < x < a$$

$$x < -a \text{ OR } x > a$$

Note: The symbol \leq can replace <, and the rules still apply. The symbol \geq can replace >, and the rules still apply.

EXAMPLE 2 Solving Absolute-Value Equations

Solve each equation.

A
$$|x-7|=5$$

$$|x-7| = 5$$
 This can be read as "the distance from x to 7 is 5."
 $x-7=5$ or $x-7=-5$ Rewrite the absolute value as a disjunction.
 $x=12$ or $x=2$ Add 7 to both sides of each equation.

Add 7 to both sides of each equation.

B
$$|3x| + 5 = 14$$

$$|3x| = 9$$

$$3x = 9 \text{ or } 3x = -9$$

$$x = 3 \text{ or } x = -3$$

Isolate the absolute-value expression.

Rewrite the absolute value as a disjunction.

Divide both sides of each equation by 3.



Solve each equation.

2a.
$$|x+9|=13$$

2b.
$$|6x| - 8 = 22$$

You can solve absolute-value inequalities using the same methods that are used to solve an absolute-value equation.



Solving an Absolute-value Inequality

- 1. Isolate the absolute-value expression, if necessary.
- 2. Rewrite the absolute-value expression as a compound inequality.
- 3. Solve each part of the compound inequality for x.

EXAMPLE

In Example 3B, if you recognize that

|expression| > -8

solution immediately.

is always true,

you will know the

Solving Absolute-Value Inequalities with Disjunctions

Solve each inequality. Then graph the solution set.

A
$$|2x + 1| > 5$$

$$2x + 1 > 5$$
 or $2x + 1 < -1$

$$2x + 1 > 3 \text{ of } 2x + 1 < -3$$

 $2x > 4 \text{ or } 2x < -6$

$$2x > 4 \text{ or } 2x < -6$$

$$x > 2 \text{ or } x < -3$$

2x + 1 > 5 or 2x + 1 < -5 Rewrite the absolute value as a disjunction. Subtract 1 from both sides of each inequality.

Divide both sides of each inequality by 2.

$$\left\{ x \mid x > 2 \cup x < -3 \right\}$$

$$(-\infty, -3) \cup (2, \infty)$$

To check, you can test a point in each of the three regions.

$$|2(-4) + 1| > 5$$
 $|2(0) + 1| > 5$

$$|2(0) + 1| > 5$$

$$|2(5) + 1| > 5$$

$$\left|-7\right| > 5$$

B
$$|4x| + 16 > 8$$

$$|4x| > -8$$

Isolate the absolute-value expression.

$$4x > -8 \text{ or } 4x < 8$$

Rewrite the absolute value as a disjunction.

$$x > -2$$
 or $x < 2$ Divide both sides of each inequality by 4.



$$(-\infty, \infty)$$

The solution set is *all real numbers*, \mathbb{R} .



Solve each inequality. Then graph the solution set.

3a.
$$|4x - 8| > 12$$

3b.
$$|3x| + 36 > 12$$

EXAMPLE

Solving Absolute-Value Inequalities with Conjunctions

Solve each inequality. Then graph the solution set.

$$\frac{|3x-9|}{2} \le 12$$

$$|3x - 9| \le 24$$

$$3x - 9 \le 24$$
 and $3x - 9 \ge -24$

$$3x \le 33$$
 and $3x \ge -15$

$$x \le 11$$
 and $x \ge -5$

Multiply both sides by 2.

Rewrite the absolute value as a conjunction.

Add 9 to both sides of each inequality.

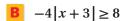
Divide both sides of each inequality by 3.

Helpful Hint

In Example 4B, if you recognize that

$$\left| \text{expression} \right| \leq -2$$

is never true, you will know the solution immediately. The solution set is $\{x | -5 \le x \le 11\}$.



$$|x+3| \le -2$$

$$x + 3 \le -2$$
 and $x + 3 \ge 2$

$$x \le -5$$
 and $x \ge -1$

Divide both sides by -4, and reverse the inequality symbol.

Rewrite the absolute value as a conjunction.

Subtract 3 from both sides of each inequality.

Because no real number satisfies both $x \le -5$ and $x \ge -1$, there is *no solution*. The solution set is \emptyset .



Solve each inequality. Then graph the solution set.

4a.
$$\frac{|x-5|}{2} \le 4$$

4b.
$$-2|x+5| > 10$$

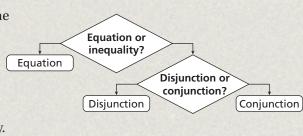
THINK AND DISCUSS


- **1.** Explain why the solution set to |7x| > -1 is all real numbers.
- **2.** Explain why there is no solution to $|x + 3| \le -2$. Give another example of an absolute-value equation that has no solution.
- **3.** Write an absolute-value inequality to model "the distance between *x* and 5 is greater than 10."



4. GET ORGANIZED

Copy and complete the graphic organizer.
Use the flowchart to explain the decisions and steps needed to solve an absolute-value equation or inequality.





GUIDED PRACTICE

1. Vocabulary A graph of an inequality on a number line with two parts is a ? . (conjunction, disjunction)

SEE EXAMPLE 1

Solve each compound inequality. Then graph the solution set.

2.
$$x-7 > -3 \text{ OR } 5x < -15$$
 3. $3x < 18 \text{ AND } x+4 > 2$

3.
$$3x < 18$$
 AND $x + 4 > 2$

4.
$$x - 2 > -5$$
 OR $5x > 25$

SEE EXAMPLE 2 Solve each equation.

5.
$$|x+5|=2$$

6.
$$|2x| - 6 = 4$$

7.
$$|-x|+4=7$$

SEE EXAMPLE 3 Solve each inequality. Then graph the solution set.

p. 152 **8.** $|2x-3| \ge 5$

9.
$$2|x-3| > 8$$

10.
$$|3x| + 8 > 5$$

SEE EXAMPLE 4 11.
$$|4x + 8|$$
 $3 < 8$

11.
$$\frac{|4x+8|}{3} < 8$$

12.
$$|9 - 3x| \le 6$$

13.
$$-5|x-3| \ge 15$$

Independent Practice

For See Example Exercises 14-15 1 16-19 2 20-23 3 24-27 4

Skills Practice p. S7 Application Practice p. S33

PRACTICE AND PROBLEM SOLVING

Solve each compound inequality. Then graph the solution set.

14.
$$2x - 3 \ge 7 \text{ OR } x + 5 < 2$$

15.
$$3x + 6 \le 21$$
 AND $4x - 2 \ge -6$

Solve each equation.

16.
$$|-3x| = 9$$

17.
$$|x+7|=2$$

18.
$$|3x - 9| = 6$$

19.
$$5|2x|-6=24$$

Solve each inequality. Then graph the solution set.

20.
$$|-2x| < 2$$

21.
$$|x+5| \ge 2$$

22
$$|8x| + 56 > 40$$

22.
$$|8x| + 56 \ge 40$$
 23. $|7x + 14| \ge 35$

24.
$$|-0.5x| > 1$$

25.
$$6|2x+5| > 66$$

26.
$$-8|x+4| > 48$$

25.
$$6|2x+5| > 66$$
 26. $-8|x+4| > 48$ **27.** $\frac{|8x+4|}{6} < 10$

Write a compound inequality for each graph.

Solve and graph.

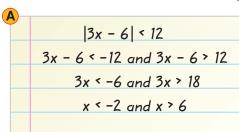
32.
$$5x-9 > 11$$
 AND $7x + 12 \le 62$

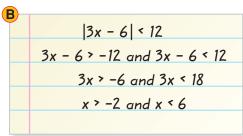
32.
$$5x-9 > 11$$
 AND $7x + 12 \le 61$ **33.** $7x + 4 \le 3x - 12$ OR $\frac{9x - 15}{5} > 6$

34.
$$4(3-2x) < -20$$
 AND $\frac{3}{2}x - 4 < 5$ **35.** $5x + 12 > 2x - 3$ OR $3 - 5x < -17$

35.
$$5x + 12 > 2x - 3 \text{ OR } 3 - 5x < -17$$

36. ##ERROR ANALYSIS ## Find and explain the error in one solution below.





Solve and graph.

37.
$$|5x - 8| = 27$$

38.
$$8|3x - 10| - 12 = 20$$
 39. $|4(2x - 5)| \ge 4$

39.
$$|4(2x-5)| \ge 4$$

40.
$$\left| \frac{2x+1}{5} \right| < 3$$

41.
$$\frac{|4x+5|}{3} + 9 > 15$$
 42. $|5-6x| - 10 \le 8$

42.
$$|5 - 6x| - 10 \le 8$$

- **43. Estimation** The table shows a sample of baseball bats considered to be within and outside the 32.5-inch-length class by the National Collegiate Athletics Association (NCAA). Write a possible absolute-value inequality to represent the bat lengths considered within the 32.5 inch class of bats.
- **44. Psychology** The IQ scores for the middle 50% of the population can be written as $\left| \frac{x - 100}{15} \right| \le \frac{2}{3}$, where *x* is a person's IQ. Write and solve a compound inequality to find an interval for the IQ scores for the middle 50% of the population.

Bat Lengths (in.)					
32.5-Inch Class	Outside 32.5- Inch Class				
32.60	32.18				
32.48	32.90				
32.36	32.77				
32.74	32.24				



Michelangelo's David was sculpted from a single block of Carrara marble. It is nearly 18 feet tall and weighs well over 9 tons.

- **Geology** Twenty cubic feet of marble can weigh 3400 pounds, plus or minus 100 pounds. Write and solve an absolute-value inequality for the possible weights of a cubic foot of marble.
- **46.** Business A grocery scale is accurate to within 1 ounce. Write the error in the price when weighing an item that costs \$9 per pound as an absolute value expression.
- **47.** Critical Thinking Is c|a+b| = |ca+cb| always, sometimes, or never true? Justify your answer.
- **48.** Manufacturing The acceptable tolerance of a machine part is 1 foot $\pm \frac{3}{64}$ in. Write the tolerance as an absolute-value equation in feet.

The solutions of an absolute-value equation are given. What is the equation?

49.
$$x = 2 \pm 3$$

50.
$$x = -\frac{5}{2} \pm \frac{9}{2}$$

51.
$$x = b \pm 2a$$

52. Astronomy During 2007, Earth will travel around the Sun along a path that is not a perfect circle. Earth will be closest to the Sun on January 20, at a distance of 91.4 million miles, and farthest on July 7, at a distance of 94.5 million miles. Write and solve an absolute-value inequality for the distance between Earth and the Sun throughout the year.



53. Write About It When is |x| = |-x|? When is |x| = -|x|? Explain.



54. This problem will help prepare you for the Multi-Step Test Prep on page 164.

For a livestock competition, the weight classes for goats are shown in this table.

- a. What is the center of each weight class?
- **b.** How would you express each weight class as an absolute-value expression?
- c. Is there exactly one class for any goat in the weight range shown in the table? Explain.
- **d. What if...?** Suppose just the upper range of the heavy class were increased by 1 lb. How would the absolute-value expression change to reflect the increase?

Goat Weight Classes				
Class	Weight Range (lb)			
Light	40–50			
Medium	50–60			
Heavy	60–73			



55. Which statement is equivalent to |x - y|?

 \triangle |x+y|

 $\bigcirc B |y-x|$

 \bigcirc x + v

 \bigcirc y-x

56. Which of the following is NOT a solution of $|x-8| \le 12$?

(F) x = 20

G x = 3

(H) x=-2

 $\int \int x = -10$

57. How many solutions does -5 |3x + 5| - 6 = 4 have?

(A) An infinite number (B) 2

(D) 0

58. A thermometer measures 5 body temperatures accurately to within $\pm 0.15^{\circ}$ F. Which of the following is an expression for the actual temperature t of a person if this thermometer measures the person's temperature as 98.5°F?

 $|t-98.5| \le 0.15$

(H) $|t - 98.5| \ge 0.15$

G $|t + 98.5| \le 0.15$

 $|t + 98.5| \ge 0.15$

CHALLENGE AND EXTEND

59. Solve
$$|3x - 8| = 5x$$
.

60. Solve $|5x + 2| + 3x \le 8$.

61. If x is an integer, which statement is equivalent to |x-3| < 16? Explain.

a. $|x-3| \le 16$

b. $|x-3| \le 15$

c. $|x-3| \le 17$ **d.** $|x-2| \le 16$

- **62.** Are the solution sets of |x + a| = b and |x| + a = b the same? Explain.
- **63.** Consider the equation (a + b) + c = a + (b + c).
 - a. What property of real numbers does this demonstrate?
 - **b.** Is |a+b|+c=a+|b+c| a true statement? Support your answer.
 - **c.** What can you conclude about this property with respect to absolute value?
- **64.** Technology A binary search repeatedly divides records of a sorted file in half until the correct record is found. For example, to find data in record 6 of an 8-record file, the binary search will examine records 1–8, then it would narrow the search to records 5-8, then 5-6, then locate the data in record 6. Write absolute-value statements for the records searched in the first three search intervals.

SPIRAL REVIEW

65. Travel Pamela filled her 15 gal gas tank before a trip. She added 13 gal after driving 385 mi and 14 gal after another 412 mi. Estimate the number of mi/gal her car got on this trip. (Previous course)

Determine the value of n. Identify the property demonstrated. (Lesson 1-2)

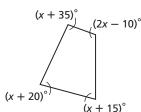
66. $7 \cdot n = 1$

67. 24 + 16 = (n + 4)4 **68.** (2 + 3) + n = 0

Geometry Find the measure of each angle in the quadrilaterals below. (Hint: The sum of the angle measures in a quadrilateral is 360°.) (Lesson 2-1)

69.

 $(2x + 20)^{\circ}$





Solving Absolute-Value Equations

A graphing calculator is helpful for visualizing solutions of absolute value equations.

Use with Lesson 2-9

Activity

1 Use a table to solve 2|x-3|=4.

Enter the left side of expression in the Y= editor. Press MATH and use the NUM menu for ABS(.

Use the defaults for 2nd window, and then


select 2nd GRAPH to see values

for 2|x-3| when x=0, 1, 2, 3, ...

Notice that $\mathbf{Y1} = 4$ when x = 1 and when x = 5. If you scroll up and down the table, you will see that the values of $\mathbf{Y1}$ get farther and farther from 4. The solution set is $\{1, 5\}$.







2 Use a graph to solve 2|x-3|=4.

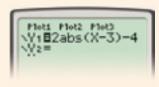
First get 0 on one side by adding -4 to both sides of the equation, obtaining the equation 2|x-3|-4=0

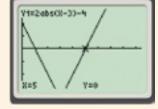
Enter the left side of the equation as **Y1**, and graph in the friendly window $\begin{bmatrix} 0, 9.4 \end{bmatrix}$ by $\begin{bmatrix} -3.2, 3.2 \end{bmatrix}$. TRACE to the solutions x=1 and x=5.


You can test x = 1 and x = 5 back in the original equation on the home screen.

You should check algebraically.

ebraically.
$$\frac{2|x-3|=4}{2|5-3|} \\
4
2(2) | 4
4
4
4$$







Try This

- **1.** Solve 3|x-1|=6 by using a table of values. Then solve by graphing.
- **2.** Solve 5|x+3|=0 by using a table of values. Then solve by graphing.
- 3. What happens when you solve 2|x+1| = -4 by using a table of values? What happens when you solve by graphing?

Absolute-Value Functions

Objective

Graph and transform absolute-value functions.

Vocabulary

absolute-value function

Who uses this?

Park rangers can use absolute value to monitor the movement of an animal as it passes a specific location. (See Exercise 30.)



An **absolute-value function** is a function whose rule contains an absolute-value expression. The graph of the parent absolute-value function f(x) = |x| has a \vee shape with a minimum point or vertex at (0, 0).



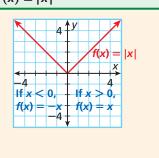
The Absolute-Value Parent Function f(x) = |x|

Domain: all real numbers

Range: nonnegative real numbers

Vertex: (0,0)

х	y = x
-10	10
-5	5
0	0
5	5
10	10



The absolute-value parent function is composed of two linear pieces, one with a slope of -1 and one with a slope of 1. In Lesson 2-6, you transformed linear functions. You can also transform absolute-value functions.

EXAMPLE

Remember!

g(x) = f(x) + k

g(x) = f(x - h)

Horizontal:

Vertical:

The general forms

for translations are

Translating Absolute-Value Functions

Let g(x) be the indicated transformation of f(x) = |x|. Write the rule for g(x) and graph the function.



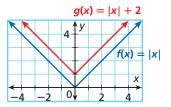
2 units up

$$f(x) = x$$

$$g(x) = f(x) + k$$

$$g(x) = x + 2$$
 Substitute.

The graph of g(x) = |x| + 2 is the graph of f(x) = |x| after a vertical shift of 2 units up. The vertex of g(x) is (0, 2).



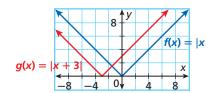
3 units left

$$f(x) = |x|$$

$$g(x) = f(x - h)$$

$$g(x) = |x - (-3)| = |x + 3|$$
 Substitute.

The graph of g(x) = |x + 3| is the graph of f(x) = |x| after a horizontal shift of 3 units left. The vertex of g(x) is (-3, 0).



Let g(x) be the indicated transformation of f(x) = |x|. Write the rule for g(x) and graph the function.

1a. 4 units down

1b. 2 units right

Because the entire graph moves when shifted, the shift from f(x) = |x|determines the vertex of an absolute-value graph.



Vertex of an Absolute-Value Function

The graph of g(x) = |x - h| + k is the image of f(x) = |x| after a horizontal shift of h units and a vertical shift of k units so that the vertex is at (h, k).

EXAMPLE

Translations of an Absolute-Value Function

Translate f(x) = |x| so that the vertex is at (-5, 3). Then graph.

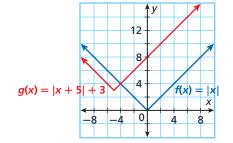
$$g(x) = |x - h| + k$$

$$g(x) = |x - (-5)| + 3$$
 Substitute.

$$g(x) = |x + 5| + 3$$

The graph of g(x) =|x+5|+3 is the graph of f(x) = |x| after a vertical shift up 3 units and a horizontal shift left 5 units.

The graph confirms that the vertex is (-5, 3)





2. Translate f(x) = |x| so that the vertex is at (4, -2). Then graph.

Absolute-value functions can also be stretched, compressed, and reflected.

EXAMPLE

Transforming Absolute-Value Functions

Perform each transformation. Then graph.

A Reflect the graph of f(x) = |x + 2| + 1 across the x-axis.

$$g(x) = -f(x)$$

Take the opposite of the entire function.

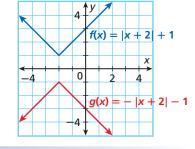
$$g(x) = -(|x+2|+1)$$

Distribute the negative sign.

The vertex of the graph of

$$g(x) = -|x + 2| - 1$$
 is $(-2, -1)$.

The graph is reflected across the *x*-axis.



Remember!

Reflection across x-axis:

$$g(x) = -f(x)$$

Reflection across v-axis:

$$g(x) = f(-x)$$

Perform each transformation. Then graph.

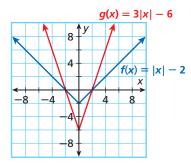
Stretch the graph of f(x) = |x| - 2 vertically by a factor of 3.

$$g(x) = af(x)$$

$$g(x) = 3(|x| - 2)$$
 Multiply the entire function by 3.

$$g(x) = 3|x| - 6$$

The graph of g(x) = 3|x| - 6 is the graph of f(x) = |x| - 2 after a vertical stretch by a factor of 3. The vertex of g is at (0,-6).



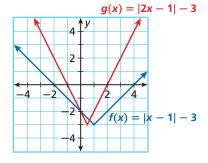
Compress the graph of f(x) = |x - 1| - 3 horizontally by a factor of 0.5.

$$g(x) = f\left(\frac{1}{h}x\right)$$

$$g(x) = \left| \frac{1}{0.5} x - 1 \right| - 3$$
 Substitute 0.5 for b.

$$g(x) = |2x - 1| - 3$$
 Simplify.

The graph of g(x) = |2x - 1| - 3 is the graph of f(x) = |x - 1| - 3 after a horizontal compression by a factor of 0.5. The vertex of g is $\left(\frac{1}{2}, -3\right)$.



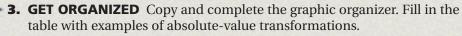


Perform each transformation. Then graph.

- **3a.** Reflect the graph of f(x) = -|x-4| + 3 across the *y*-axis.
- **3b.** Compress the graph of f(x) = |x| + 1 vertically by a factor of $\frac{1}{2}$.
- **3c.** Stretch the graph of f(x) = |4x| 3 horizontally by a factor of 2.

THINK AND DISCUSS

- **1.** Explain why the vertex of f(x) = |x| stays the same when the graph is stretched but not when the graph is shifted.
- **2.** Tell what the graph of y = |-x| looks like.



Transformation	Absolute-Value Function	Transformed Function	Graph
Vertical translation			
Horizontal translation			
(h, k) translation			
Stretch			
Compression			
Reflection			



Remember!

compression:


Vertical stretch and

g(x) = af(x)

Horizontal stretch

and compression:

 $g(x) = f\left(\frac{1}{h}x\right)$



GUIDED PRACTICE

- **1. Vocabulary** Explain the reason for the shape of the graph of an *absolute-value function*.
- SEE EXAMPLE p. 158

Let g(x) be the indicated transformation of f(x) = |x|. Write the rule for g(x) and graph the function.

2. 5 units down

3. 4 units left

SEE EXAMPLE

Translate f(x) = |x| so that the vertex is at the given point. Then graph.

SEE EXAMPLE

p. 159

Perform each transformation. Then graph.

- **6.** Reflect the graph of f(x) = |2x + 3| 4 across the *y*-axis.
- **7.** Stretch f(x) = |x + 3| vertically by a factor of 2.
- **8.** Compress f(x) = |x + 3| horizontally by a factor of $\frac{2}{3}$.

PRACTICE AND PROBLEM SOLVING

For See Exercises Example
9-11 1
12-14 2
15-17 3

Let g(x) be the indicated transformation of f(x) = |x|. Write the rule for g(x) and graph the function.

- **9.** 2 units right
- **10.** 1 unit down
- 11. 4 units left

Translate f(x) = |x| so that the vertex is at the given point. Then graph.

- **12.** (8, 0.5)
- **13.** (1.5, 4.5)
- **14.** (-2.5, 3)

Extra Practice

Skills Practice p. S7 Application Practice p. S33 Perform each transformation. Then graph.

- **15.** Reflect f(x) = |x 5| + 2 across the *x*-axis.
- **16.** Compress f(x) = |2x| 3 vertically by a factor of $\frac{1}{4}$.
- **17.** Stretch f(x) = |2x| 3 horizontally by a factor of $\frac{3}{2}$.
- **18. Football** Yard lines of a football field have the relationship shown in the table below (0 yard lines are the goal lines).

	Football Field Yard Lines										
Distance from One End Zone (yd)	0	10	20	30	40	50	60	70	80	90	100
Marked Yard Line	0	10	20	30	40	50	40	30	20	10	0

- **a.** Write an absolute-value function to find the marked yard line for a given distance from the end zone. (*Hint*: Graph the ordered pairs to find the transformation from f(x) = |x|.)
- **b.** What yard line is 195 feet from the end zone?
- **c. What if...?** Suppose the absolute-value function is based on the distance from the end zone *in feet*. How would this relationship affect the function?

State the transformation from the graph of f(x) = |x|. Then graph the transformed function.

19.
$$g(x) = |x| - 6$$

20.
$$g(x) = |x - 6|$$

21.
$$g(x) = 2|x-1|$$

Find the vertex of the graph of each function.

22.
$$g(x) = |x - 12| + 8$$

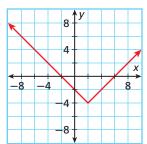
23.
$$g(x) = |x + 5| + 9$$

24.
$$g(x) = 6 + |x - 7|$$

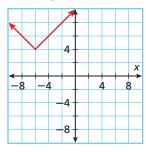


- **25.** Write About It How do the slopes of the two parts of an absolute-value function compare? Justify your answer and give examples.
- **26. Critical Thinking** Name two different transformations that move f(x) = |x| 4 units up.

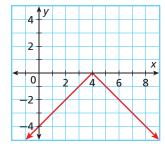
Find an absolute-value function for each graph.



28.



29.



30. Zoology Park rangers track a panther by using a radio transmitter. The panther's distance from the ranger station can be modeled by the function $d = \left| 760 - \frac{4}{3}t \right| + 10$, where d is distance in meters and t is the time in seconds since the rangers started timing.



- a. How fast is the panther walking along the path?
- **b.** Find the vertex of the function. How long will it take the panther to reach its closest point to the ranger station?
- **c.** How long will the panther be within 200 meters of the ranger station?
- **d.** How far from the ranger station will the panther be after 15 minutes?
- 31. Critical Thinking Compare vertical stretch to horizontal compression. How are they different? How are they the same?



32. This problem will prepare you for the Multi-Step Test Prep on page 164.

For a livestock competition, the weight classes for hogs are shown in this table.

- **a.** What is the center of each weight class?
- **b.** Write functions in terms of y for the range of each weight class. Specify the domain for each.
- **c.** Graph the functions on the same coordinate plane for the relevant domain.
- **d.** Where would the functions overlap without the domain restrictions?
- **Hog Weight Classes** Weight Class Range (lb) Light 200-230 230-250 Heavy



- 33. Which function best describes the graph shown?

 - **A** y = |x 2| **C** y = -|x| 2
 - **B** y = |-x| + 2 **D** y = -|x + 2|
- 34. The graph of which function is the same as the graph of f(x) = |x|?



G
$$g(x) = -\left|\frac{1}{x}\right|$$
 J $g(x) = -|x|$

- 35. At which of the following points are the x-intercepts found for the graph of f(x) = |3x| - 9?
 - \bigcirc (9, 0) and (-9, 0)

 \bigcirc (0, 9) and (0, -9)

B (3, 0) and (-3, 0)

- \bigcirc (0, 3) and (0, -3)
- **36.** For which function does y correspond to a nonnegative real number?

(F)
$$y = |x| - 3$$

G
$$y = |x - 3|$$

H
$$y = -|3 - x|$$

- **G** y = |x 3| **H** y = -|3 x| **J** y + 3 = |x + 3|
- 37. If g(x) is the reflection of f(x) = |x + 1| 2 across the y-axis, at which of the following points does the graph of g(x) cross the x-axis?
 - (-3, 0) and (-1, 0)

 \bigcirc (-3, 0) and (1, 0)

B (3,0) and (-1,0)

D (3, 0) and (1, 0)

CHALLENGE AND EXTEND

38. Graph y < |x + 2|.

39. Graph $|y| \le 4$ on a coordinate plane.



- **40. Geometry** Graph the triangle that is above the x-axis below the graph of f(x) = -|2x| + 8. Find the area.
 - **41.** Write an absolute-value equation for $f(x) = \begin{cases} 2x + 6 \text{ if } x \ge -3 \\ -2x 6 \text{ if } x < -3 \end{cases}$. Then graph.
 - **42.** Graph x = |y|. Is the graph a function? Explain.

SPIRAL REVIEW

Perform the indicated operation. Write each answer in scientific notation. (Lesson 1-5)

43.
$$(1.5 \times 10^{-4})(5.0 \times 10^{13})$$

43.
$$(1.5 \times 10^{-4})(5.0 \times 10^{13})$$
 44. $(9.8 \times 10^{7})(8.9 \times 10^{-7})$ **45.** $(8.1 \times 10^{3})^{2}$

45.
$$(8.1 \times 10^3)^2$$

46.
$$\frac{6.2 \times 10^7}{3.1 \times 10^{-4}}$$

47.
$$\frac{1.9 \times 10^{-6}}{9.5 \times 10^{18}}$$
 48. $\frac{2 \times 10^{-3}}{5 \times 10^{-3}}$

48.
$$\frac{2 \times 10^{-3}}{5 \times 10^{-3}}$$

Perform the given transformation on the point (3, -5), and give the coordinates of the translated point. (Lesson 1-8)

49. 2 units left, 6 units up

50. 10 units down

51. 3 units right

- **52.** reflected across the *x*-axis
- **53.** 1 unit right, 5 units down
- **54.** reflected across the γ -axis

Solve. (Lesson 2-1)

55.
$$-2x + 3(1-x) = -\frac{10x}{2}$$

56.
$$0.75(-4x - 12) = -3(3 + x)$$





Applying Linear Functions

Data Dilemma The Livestock Show and Rodeo School Art Program is an annual competition for students. Participants in grades ranging from kindergarten through 12 must submit an original art project based on Western culture, history, or heritage. Projects are judged by the

> show's School Art Committee. Each school district selects the top 20 students to compete in this annual citywide competition. The scores for the top entries in the East District are shown in the table.

The Art Committee guidelines state that the top score awarded in district competitions should be 100. The East District judges have decided to add 5 points to each score in order to comply with the competition guidelines.

- 1. Create a table to show the new scores. Compare the mean and median of the original scores with those of the modified scores.
- **2.** Graph the original scores using the entry number as the *x*-coordinate and the score as the *y*-coordinate. Describe the parent function to which this graph belongs.
- **3.** Predict how the graph of the modified scores will compare with the graph of the original scores. Graph the modified scores on the same graph as the original scores to check your prediction.
- **4.** If y = f(x) represents the function rule for the original scores, determine a function rule for the modified scores. Explain.
- **5.** One judge suggested that the original scores should be multiplied by a factor that would make the highest score 100 points. What factor should be used?
- **6.** Make a table showing the new scores. Compare the mean and median of the original scores with those of these new scores.
- **7.** Graph the newest set of scores on the same graph as the original scores, and describe the transformation.
- **8.** Which method do you think the judges should use to adjust the scores? Explain your answer.

Compe Res	
Entry	Score
1	95
2	93
3	92
4	91
5	90
6	90
7	89
8	87
9	86
10	85
11	84
12	83
13	82
14	81
15	80
16	79
17	77
18	74
19	71
20	65



7 2-6 Transforming Linear Functions

Let g(x) be the indicated transformation(s) of f(x). Write the rule for g(x).

- **1.** f(x) = x; horizontal translation 5 units right
- **2.** f(x) = 2x; vertical stretch by a factor of 5
- **3.** f(x) = x + 6; vertical compression by a factor of $\frac{1}{2}$ followed by a horizontal
- **4.** f(x) = 3x 5; vertical translation 6 units up followed by a horizontal stretch by a factor of $\frac{3}{2}$

Curve Fitting with Linear Models

5. Lea keeps track of the number of hours she works in a week and her income for the week. Here are the results from a randomly selected sample of weeks.

Hours	8	23	18	30	12	28
Income (\$)	152	465	315	530	240	525

- **a.** Draw a scatter plot of the data using hours as the independent variable.
- **b.** Use your graphing calculator to find the correlation coefficient and the equation of the line of best fit for the data. What does the slope of the line of best fit mean for Lea?
- **c.** Use your equation to predict how much Lea would make in a 40-hour week.

Solving Absolute-Value Equations and Inequalities

Solve each equation.

6.
$$|9-2x|=15$$

7.
$$2|x| - 12 = 16$$

7.
$$2|x| - 12 = 16$$
 8. $\frac{|3x - 4|}{-5} = 6$ 9. $|2x - 5| = x + 3$

9.
$$|2x - 5| = x + 3$$

Solve each inequality. Then graph the solution.

10.
$$|5x + 15| > 20$$

11.
$$\left| \frac{x-2}{4} \right| \le 5$$

10.
$$|5x+15| > 20$$
 11. $\left|\frac{x-2}{4}\right| \le 5$ **12.** $-3|5x-8|-5 \ge 6$ **13.** $|12-4x|-4 > 20$

2-9 Absolute-Value Functions

Translate f(x) = |x| so that the vertex is at the given point. Then graph.

14.
$$(0, -4)$$

16.
$$(-2, 0)$$

- **17.** A food order at a restaurant is paid for with a \$10 bill.
 - a. What function represents the difference between the cost of the food and the change returned? Assume that this difference is nonnegative.
 - **b.** Graph the function.

CHAPTER 2

Study Guide: Review

Vocabulary

absolute value 151	identity 92	rate
absolute-value function 158	indirect measurement99	ratio
boundary line 124	inequality	regression
conjunction 150	line of best fit	similar99
	linear equation in	slope 106
	one variable 90	slope-intercept form 107
correlation	linear function	solution set of
coefficient 143	linear inequality 124	an equation90
disjunction	point-slope form	<i>x</i> -intercept 106
equation 90	proportion 97	<i>y</i> -intercept 106

Complete the sentences below with vocabulary words from the list above.

- **1.** If there are no values that make an equation true, then the equation is a(n) ____?___.
- **2.** The equation y 5 = 2(x 1) is in ____?__.
- **3.** ___ ? __ is the strength and direction of the linear relationship between two variables.

2-1 Solving Linear Equations and Inequalities (pp. 90–96)

EXAMPLES

Solve.

■
$$5(x+4) = 3x - 2$$

 $5x + 20 = 3x - 2$ Use the Distributive
Property.
 $2x + 20 = -2$ Subtract 3x from both sides.
 $2x = -22$ Subtract 20 from both sides.
 $x = -11$ Divide both sides by 2.

■
$$\frac{15-3x}{2} < 12$$

 $15-3x < 24$
 $-3x < 9$
 $x > -3$

Multiply both sides by 2.
Subtract 15 from both sides.
Divide both sides by –3x, and reverse the inequality.

EXERCISES

Solve.

4.
$$35 = 7(2x - 8)$$

5.
$$3x + 12 - 9x = 12 - 6x$$

6.
$$4(3x + 5) = 12 - 2x$$

7.
$$3x - 5(x + 3) = 16 - 4x$$

8.
$$\frac{5}{2}(3x - \frac{3}{2}) - \frac{3}{4} = \frac{2}{3}x + 4$$

9. Magnets cost \$10 plus \$1.25 each to produce. You sell them for \$1.75. How many magnets were sold if you made a profit of \$60?

10.
$$24 \ge 6x - 18$$

11.
$$8x + 12 < 5x - 20$$

12.
$$\frac{13-5x}{8} \ge -4$$

Write an equation or inequality, and solve.

13. Ali's health club membership costs \$19.95 per month. Ali pays \$2.75 each time he works out. If Ali wants to spend less than \$50 per month at the health club, how often can he visit?

EXAMPLE

Solve the proportion.

$$20(x+2) = (12)(15)$$

20(x+2) = (12)(15) Set cross products equal.

$$20x + 40 = 180$$

$$20x = 140$$

$$x = 7$$

EXERCISES

Solve each proportion.

14.
$$\frac{12}{x} = \frac{4}{11}$$

15.
$$\frac{-9}{4} = \frac{3x}{20}$$

16.
$$\frac{x-3}{4} = -\frac{5}{3}$$

17.
$$\frac{4}{5-2x} = \frac{3}{3x-1}$$

18. If a flagpole that is 20 feet tall casts a 6 foot shadow, how long a shadow would a building that is 15 feet tall cast at the same time of day?

Graphing Linear Functions (pp. 105-112)

EXAMPLES

Find the intercepts. Then graph.

$$2x - 3y = 12$$

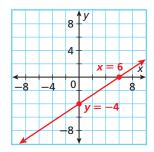
$$2x = 12$$

$$x = 6$$

$$-3y = 12$$

$$y = -4$$

Set y equal to 0 to find the x-intercept. Set x equal to 0 to find the y-intercept.



Write each function in slope-intercept form. Then graph.

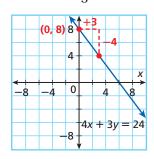
$$4x + 3y = 24$$

$$3y = -4x + 24$$

Isolate the y-term.

$$y = -\frac{4}{3}x + 8$$

Divide both sides by 3.



EXERCISES

Determine whether the data set could represent a linear function.

х	1	4	7	10
f(x)	3	-2	-7	-12

Find the intercepts. Then graph.

20.
$$2x + 5y = 10$$

21.
$$-6x + 9y = -18$$

22.
$$8x = 12y - 18$$

23.
$$y = 6 - 4x$$

Write each function in slope-intercept form. Then graph.

24.
$$6x + 3y = 15$$

25.
$$5x - 3y = -9$$

26.
$$9x = 12 - 6y$$

27.
$$\frac{8}{9}x + \frac{4}{3}y = 12$$

Determine whether each line is vertical or horizontal. Then graph.

28.
$$-3 = x$$

29.
$$y = \frac{5}{2}$$

30. A rock climber is descending down a 500-ft-tall cliff. After 8 min, the rock climber has descended to a height of 280 ft. Find the height as a linear function of the time, and graph the function.

EXAMPLE

Write the equation of the line through (3, 4) and (5, 10) in slope-intercept form.

Find the slope
$$m = \frac{10 - 4}{5 - 3} = 3$$

Write an equation:

Method 1

$$y-y_1 = m(x-x_1)$$
 $y = mx + b$
 $y-4=3(x-3)$ $y=3x+b$
 $y-4=3x-9$ $4=3(3)+b$
 $y=3x-5$ $y=3x-5$ $y=intercept$

EXERCISES

Write the equation of each line in slope-intercept form.

- **31.** passing through (4, 6) with slope $\frac{1}{2}$
- **32.** passing through (2, 6) and (3, 9)
- **33.** through (4, -2) and parallel to $y = \frac{3}{2}x + 9$
- **34.** through (-3, 4) and perpendicular to $y = \frac{3}{2}x + 9$

Linear Inequalities in Two Variables (pp. 124–131)

EXAMPLE

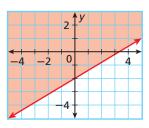
Solve for y. Graph the solution.

■
$$3x - 5y \le 10$$

$$-5y \le -3x + 10$$

$$y \ge \frac{3}{5}x - 2$$

Use a solid boundary line and shade the region above the boundary.



EXERCISES

Solve for y. Graph the solution.

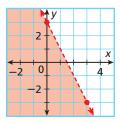
35.
$$y > -3$$

36.
$$y \le x + 3$$

37.
$$2x + 4y > -12$$

38.
$$6x - 2y > 8$$

- **39.** Write an inequality for the graph.
- **40.** A gallery offers a limited-access ticket for \$12 and a standard ticket for \$21. More than \$2520 in tickets were sold. Write and graph an inequality for the numbers of each type of ticket sold.



2-6 Transforming Linear Functions (pp. 134–140)

EXAMPLE

Let g(x) be the indicated transformation of f(x) = x. Write the rule for g(x).

horizontal shift 5 units left followed by a horizontal stretch by a factor of 3

Translating f(x) 5 units left replaces each x with (x + 5).

Let
$$h(x) = f(x+5)$$

Replace each x with $\left(\frac{x}{3}\right)$.

$$g(x) = h\left(\frac{x}{3}\right) = \frac{x}{3} + 5$$

EXERCISES

Let g(x) be the indicated transformation of f(x) = x. Write the rule for g(x).

- 41. horizontal shift 8 units right
- **42.** vertical shift 5 units up followed by a vertical stretch by a factor of 3
- **43.** horizontal shift 3 units left followed by a vertical shift down 7 units
- **44.** vertical shift 5 units up followed by a reflection across the *x*-axis
- **45.** horizontal shift 12 units right followed by a reflection across the *y*-axis

EXAMPLE

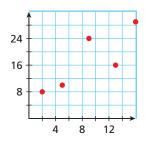
■ Make a scatter plot of the data. Find the correlation coefficient r and the equation of the line of best fit.


The scatter plot is shown at right

Use **LinReg** on your graphing calculator.

 $r \approx 0.834$. The equation of the line of best fit is $y \approx 1.32x + 5.56$.

Х	2	5	9	13	16
у	8	10	24	16	29





EXERCISES

- **46.** Find the following for this set of data on median income and median home price.
 - **a.** Make a scatter plot of the data using median income as the independent variable.
 - **b.** Find the correlation coefficient *r* and the line of best fit for these data.

Median Income (thousands)	Median Home Price (thousands)
69.5	130.2
46.3	94.5
56.7	115.5
65.2	106.4
54.7	98.6
59.6	115.5

Solving Absolute-Value Equations and Inequalities (pp. 150-156)

EXAMPLE

Solve the inequality. Then graph the solution set.

 $|2x + 8| - 10 \le 2$

$$|2x + 8| \le 12$$

 $2x + 8 \le 12$ and $2x + 8 \ge -12$ Conjunction

 $2x \le 4$ and $2x \ge -20$

 $x \le 2$ and $x \ge -10$

The solution set is $\{x \mid -10 \le x \le 2\}$



EXERCISES

Solve.

47.
$$|x-8|=20$$

48.
$$\left| \frac{x-6}{5} \right| = 12$$

49.
$$4|3x - 8| + 16 = 2$$

Solve each inequality. Then graph the solution.

50. 3x + 6 > 15 or 5x + 13 < -12

51.
$$2(3x+6) \le 32 + 2x$$
 AND $5x + 15 \ge 2x + 9$

52. |4x - 8| < 4

53.
$$|5x + 10| \ge 30$$

2-9 Absolute Value Functions (pp.158–163)

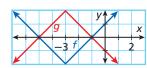
EXAMPLE

■ Reflect the graph of f(x) = |x + 3| - 2 across the *x*-axis, and graph the function.

$$g(x) = -\left(\left|x + 3\right| - 2\right)$$

$$g(x) = -f(x)$$

$$g(x) = -|x+3| + 2$$



EXERCISES

Translate f(x) = |x| so the vertex is at the given point.

Perform each transformation. Then graph.

- **56.** f(x) = |x-4| + 1 reflected across the *y*-axis
- **57.** f(x) = |3x + 1| compressed vertically by $\frac{1}{3}$
- **58.** f(x) = |x-3| + 5 reflected across the *x*-axis

CHAPTER 2



Solve.

1.
$$5(3x-4)-12=73$$

2.
$$2x + 12 - 8x = 9 - x - 5x$$

3.
$$4(3-3x)-8x=15-2(5x+8)$$

4.
$$\frac{-5}{4} = \frac{12}{x}$$

$$5. \ \frac{3x-9}{15} = \frac{18}{12}$$

6.
$$\frac{2}{2x-5} = \frac{3}{x+1}$$

7. Tim and Kim took 4.6 hours to complete a 25.3 mile kayaking trip. If they want to paddle for 3 hours on their next trip, how far should they plan to go?

Graph.

8.
$$y = \frac{5}{3}x - 4$$

9.
$$6x + 8y = 24$$

10.
$$6x + 2y < 10$$

Write the equation of each line in slope-intercept form.

- **11.** passing through (9, 12) and (7, 2)
- **12.** parallel to 9x 5y = 8 and through (-10, 2)
- **13.** perpendicular to $y = -\frac{2}{7}x + 3$ and through (6, 4)
- **14.** The Spanish Club is selling T-shirts and hats and would like to raise at least \$2400. It sells T-shirts for \$15 and hats for \$8. Write and graph an inequality representing the number of T-shirts and hats the club must sell to meet its goal.

Let g(x) be the indicated transformation(s) of f(x) = x. Write the rule for g(x).

15. vertical stretch by a factor of 4

- **16.** horizontal translation 6 units right
- 17. horizontal compression by a factor of $\frac{1}{6}$ followed by a vertical shift 4 units down
- **18.** A consumer group is studying how hospitals are staffed. Here are the results from eight randomly selected hospitals in a state.

Full-Time Hospital Employees								
Hospital Beds	23	29	35	42	46	54	64	76
Full-Time Employees	69	95	118	126	123	178	156	176

- **a.** Make a scatter plot of the data with hospital beds as the independent variable.
- **b.** Find the correlation coefficient and the equation of the line of best fit. Draw the line of best fit on your scatter plot.
- **c.** Predict the number of beds in a hospital with 80 full-time employees.
- **19.** Solve |12 + 4x| 6 = 26.

Solve and graph.

20.
$$16 \le \frac{24 - 8x}{5}$$

21.
$$|3x - 9| > 12$$

22.
$$3|12-4x|+4 \le 28$$

- **23.** A pollster predicts the actual percent *p* of a population that favors a political candidate by using a sample percent *s* plus or minus 3%. Write an absolute-value inequality for *p*.
- **24.** Translate f(x) = |x| so that its vertex is at (4, -2). Then graph.
- **25.** Find g(x) if f(x) = |2x| 3 is stretched horizontally by a factor of 3 and reflected across the *x*-axis.



FOCUS ON ACT

The ACT measures college-preparedness by testing skills in English, mathematics, reading, and science. The Mathematics Test is a 60-minute test with 60 multiple-choice questions. There is no penalty for incorrect answers.



All questions on the ACT Mathematics Test can be answered without using a calculator, but you are allowed to use one. If you bring a calculator to the test center, make sure it is one of the types of calculators approved for the test, as many types are prohibited.

You may want to time yourself as you take this practice test. It should take you about 5 minutes to complete.

- 1. In a school choir, the ratio of boys to girls is 3:5. If there are a total of 24 singers in the choir, how many girls are in the choir?
 - **(A)** 6
 - **(B)** 9
 - **(C)** 14
 - **(D)** 15
 - **(E)** 40
- 2. If 12 3(x + 2) = x + 8, then what is the value of x?
 - (A) $-\frac{5}{2}$
 - **(B)** $-\frac{1}{2}$
 - (C) $\frac{1}{2}$
 - **(D)** $\frac{3}{2}$
 - **(E)** $\frac{5}{2}$
- **3.** What are the values of x where 2|x + 4| < 6?

(A)
$$x < -1$$
 and $x < -7$

(B)
$$x > -1$$
 or $x < -7$

(C)
$$x < -1$$
 or $x > -7$

(D)
$$x > -1$$
 and $x < -7$

(E)
$$x < -1$$
 and $x > -7$

4. Line ℓ passes through (1,-3) and is perpendicular to $y = \frac{1}{5}x - 7$. What is the equation of line ℓ ?

(A)
$$y = -5x + 2$$

(B)
$$y = -5x - 2$$

(C)
$$y = \frac{1}{5}x - \frac{14}{5}$$

(D)
$$y = -\frac{1}{5}x - \frac{14}{5}$$

(E)
$$y = 5x + 2$$

5. Which of the following inequalities is equivalent to $-3y - 5x \le 15$?

(A)
$$y \ge \frac{5}{3}x + 5$$

(B)
$$y \le -\frac{5}{3}x - 5$$

(C)
$$y \ge -\frac{5}{3}x - 5$$

(D)
$$y \ge \frac{5}{3}x - 5$$

(E)
$$y \le -\frac{5}{3}x + 5$$

6. In a state park, any trout caught that weighs less than 10 oz or greater than 30 oz must be returned to the water. Which of the following represents the weights of trout that may be kept?

(A)
$$|x - 20| \le 10$$

(B)
$$|x - 10| \le 10$$

(C)
$$|x - 10| \ge 20$$

(D)
$$|x - 30| \ge 10$$

(E)
$$|x - 20| \le 30$$

Gridded Response: Write Gridded Responses

To answer a gridded-response test item, you must write your answer correctly in the top of the provided grid and fill in the bubbles accurately, or the item will be marked as incorrect. Answers may be gridded using several correct formats.

The answer to a gridded-response item is always a *whole number*, a *fraction*, or a *decimal*. Non-numerical signs and symbols, such as units of measure, the percent sign, the degree sign, the negative sign, variables, and commas, cannot be gridded.

EXAMPLE 1

Gridded Response: Solve the equation. 25 - 3(5x - 4) = 32

1	/	3			0		3	3	3
\bigcirc		\bigcirc	\bigcirc	\bigcirc	\bigcirc	\bigcirc	0	\bigcirc	Ø
$ \odot $	$ \odot $	$ \odot $	$ \odot $	$ \odot $	$ \odot $	•	$ \odot $	$ \odot $	$ \odot $
0	0	0	0	0	0	0	0	0	0
1	1	1	1	1	1	1	1	1	1
2	2	2	2	2	2	2	2	2	2
<u>(3)</u>	(<u>3</u>)	3	<u>(3)</u>	<u>(3)</u>	(<u>3</u>)	<u>(3)</u>	3	3	3
(4)	(4)	(4)	(4)	(4)	(4)	(4)	(4)	(4)	(4)
(5)	(5)	(5)	(5)	(5)	(5)	(5)	(5)	(5)	(5)
6	<u>(6)</u>	<u>6</u>	6	<u>6</u>	6	6	6	6	6
$\widetilde{\sigma}$	$\widetilde{\boldsymbol{7}}$	$\widetilde{\boldsymbol{7}}$	$ \check{\mathfrak{T}} $	$\widetilde{\sigma}$	$\tilde{\sigma}$	$ \check{\mathfrak{D}}$	$\tilde{\sigma}$	(7)	$\tilde{\sigma}$
8	8	8	8	8	8	8	8	8	8
9	9	9	9	9	9	9	9	9	9

$$25 - 3(5x - 4) = 32$$
$$25 - 15x + 12 = 32$$
$$-15x = -5$$
$$x = \frac{5}{15} = \frac{1}{3}$$

Grid $\frac{1}{3}$ or its rounded decimal equivalent 0.333 or .3333:

Write your answer in the boxes at the top of the grid. Put only a digit, the fraction bar, or the decimal point in each box.

Put the first digit of your answer in the box on the left OR put the last digit of your answer in the box on the right. Do not leave a blank box in the middle of an answer.

Shade the bubble of each digit or symbol in its corresponding column.

EXAMPLE 2

Gridded Response: Find the slope of the line that passes through (-2, -5) and (8, 10).

$$m = \frac{y_2 - y_1}{x_2 - x_1} = \frac{10 - (-5)}{8 - (-2)} = \frac{15}{10} = 1\frac{1}{2}$$

The slope of the line is $1\frac{1}{2}$, but a mixed number must be converted to either a decimal or an improper fraction before the answer can be written on the grid.

Grid the answer 1.5 or $\frac{3}{2}$ following the instructions in Example 1.

Read each statement, and then answer the questions that follow.

Sample A

A student solved a proportion for x and got $\frac{4}{5}$ as a result. He then gridded his answer as shown.

4		/		5
	○ ○ ○ ○ ○ ○ ○ ○ ○ ○ ○	() () () () () () () () () ()	\bigcirc 0 0 1 2 3 4 5 \bigcirc	
6 7 8 9	6789	6789	6786	6789

- **1.** Is it possible to grid fractional answers? Explain.
- **2.** If the student solved the proportion correctly, why was the answer marked as incorrect?
- 3. Describe one way to correctly grid the response $\frac{4}{5}$.

Sample B

What is the *x*-intercept of the linear function 6x + 9y = 18?

Wyatt found that the x-intercept point occurs at (3,0), and then he filled out the grid.

_	_	_	_	_
				3
\bigcirc	\bigcirc	\bigcirc	\bigcirc	\bigcirc
\odot	\odot	$ \odot $	\odot	\odot
0	0	0	0	0
1	1	1	1	1
2	2	2	2	2
3	3	3	3	3
4	4	4	4	4
(5)	(5)	(5)	(5)	(5)
6	6	6	6	6
7	7	7	7	7
8	8	8	8	8
9	9	9	9	9

- **4.** Will Wyatt's answer be marked as correct? Explain.
- 5. Anita got the same answer as Wyatt, but her answer was marked as correct. She did not place the 3 in the last column. Describe Anita's grid.



When filling out a grid, be sure to completely fill in the bubbles, and be careful not to rip the paper.

Sample C

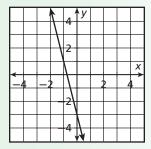
For a gridded-response test item, Jill had to determine the slope of a linear function. She correctly determined the slope to be $2\frac{1}{2}$ and then gridded her answer as shown.



- **6.** Read the number in the answer box grid. What number is recorded in the grid?
- 7. Why does gridding a mixed number result in an incorrect response?
- **8.** Write a decimal equivalent for $2\frac{1}{2}$, and then write $2\frac{1}{2}$ as an improper fraction. Explain how to correctly grid these values.

Sample D

Daniel is taking an exam where he has to determine the *y*-intercept of the function shown below.



- **9.** Is the *y*-intercept a positive or negative value?
- **10.** Explain why the answer to this test item cannot be recorded on an answer grid.

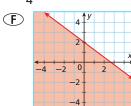


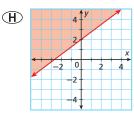


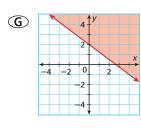
CUMULATIVE ASSESSMENT, CHAPTERS 1-2

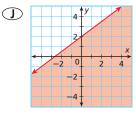
Multiple Choice

- **1.** For which function is q(-3) > q(5)?
 - \bigcirc q(x) = 5x 9
 - **B** $q(x) = x^2 12$
 - \bigcirc $g(x) = (x + 5)^2$
 - **D** $q(x) = (x-9)^2$
- 2. A television commercial claims that 4 out of every 5 dentists surveyed preferred Freshen toothpaste to the leading brand. If 120 dentists in the survey preferred Freshen, how many dentists participated in the survey?
 - (F) 30
- (H) 150
- **G** 96
- **J** 180
- **3.** Which is an equation of a line with a slope of -3that passes through (-2, 7)?
 - **A** y = -3x 1
 - **B** y = -3x + 1
 - \bigcirc y = -3x + 13
 - ① $y = -\frac{1}{3}x + 1$
- 4. Which of the following shows the graph of $y + \frac{3}{4}x \ge 2$?









- **5.** In which of the following number sets does -3NOT belong?
 - **A** Integers
- (C) Real numbers
- (B) Rational numbers (D) Whole numbers
- **6.** What is a reasonable slope of the line of best fit of the salary data for teachers in a New York school district, as shown in the table below?

Salaries of Teachers					
Years of Experience	Salary				
0	\$33,407				
2	\$34,273				
5	\$37,882				
8	\$40,185				
10	\$42,977				
12	\$45,864				
15	\$53,811				

- (F) 450
- (H) 1275
- **G** 750
- (J) 2650
- 7. Which shows a reflection across the x-axis and a vertical translation of 3 units down of the parent function y = |x|?
 - **A** y = -|x 3|
- y = -|x| 3
- **B** y = |x| 3
- **D** y = |x 3|
- **8.** Simplify the expression $4\sqrt{50} + 3\sqrt{72}$.
 - (F) $4\sqrt{7}$
- (H) $12\sqrt{5}$
- **G** $7\sqrt{112}$
- \sqrt{J} 38 $\sqrt{2}$
- **9.** Find the slope of the line -3y = 6x + 12.
 - \bigcirc -4
- **B** −2



When a word problem contains information about dimensions used to solve a problem, you might find it useful to draw a diagram. The diagram should be clearly labeled and sketched close to scale.

- **10.** A lamppost casts a shadow that is 24 feet long. Tad, who is 6 feet tall, is standing directly next to the lamppost. His shadow is 15 feet long. About how tall is the lamppost?
 - F 10 feet
 - **G** 15 feet
 - (H) 33 feet
 - (J) 60 feet
- **11.** What is the effect on the graph of y = 2x + 2 when it is changed to y = 2x 2?
 - A The slope of the line becomes steeper.
 - **B** The line slants down and right instead of up and right.
 - The *y*-intercept is translated 4 units down.
 - **D** The line is reflected across the *y*-axis.
- **12.** The cost of renting a moving van is \$39.95 plus \$0.40 per mile. Which equation best represents the relationship between cost *c* and the number of miles driven *m*?
 - \mathbf{F} c = 39.95 + 0.40
 - **G** c = 39.95m + 0.40
 - (H) c = 39.95 + 0.40m
 - \int c = 39.95m + 0.40m

Gridded Response

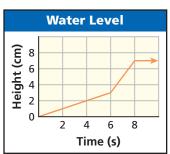
- 13. The baseball statistic "total bases" is calculated by adding the number of singles, twice the number of doubles, three times the number of triples, and four times the number of home runs. In 2001, a player collected 411 total bases, including 49 singles, 32 doubles and 2 triples. How many home runs did the player hit that year?
- **14.** The function g(x) is the reflection across the y-axis of $f(x) = -\frac{2}{3}x 5$. What is the slope, to the nearest hundredth, of g(x)?
- **15.** Evaluate $h^2 hk + 2k^3 2$ for h = 4 and k = -1.
- **16.** Write the product of $(1.2 \times 10^{-8})(6.8 \times 10^{10})$ in standard form.
- 17. What is the *y*-intercept of 3x + 4y = 24?

Short Response

- **18.** Consider the inequality $|5x + 6| \ge 11$.
 - a. Solve the inequality.
 - **b.** Graph your solution on a number line.
- **19.** The city would like to construct a community amphitheater in the park. The stage of the amphitheater should be 25 feet across and 12 feet deep. The production group that uses the facility has anticipated that at least 5 feet of space should be a sufficient amount for each row. The area allotted for placement of the amphitheater's stage and seating is 2000 ft².
 - a. Write an equation that can be used to determine the maximum number of rows that can be constructed.
 - **b.** Determine the maximum number of rows that can be constructed.
 - c. Suppose the city would like to construct a fence at least 200 feet away from the stage and all of the seats. Find the perimeter of fencing needed.

Extended Response

20. A container is filled with water at a constant rate. The water level over time is shown in the graph.



- **a.** What does the flat portion of the graph represent?
- **b.** Sketch a possible shape for the container.
- **c.** Suppose the container is filled twice as fast. Sketch a graph to represent the situation, and identify the transformation of the original graph that it represents.
- d. Suppose the container initially contains 2 cm of water. Would the new graph be a vertical translation of the original graph? Justify your answer.





Problem Solving on Location

PENNSYLVANIA




The Philly Cheese Steak Sandwich

Philadelphia's best-known sandwich was created in 1930 when a hot dog vendor tossed some steak and onions onto the grill and then served them on a hot dog bun. Cheese was soon added to the recipe, and the Philly cheese steak sandwich has been a local specialty ever since.

Choose one or more strategies to solve each problem.

- 1. At Geno's Steaks, the busiest shift of the week is on Saturday from 11:00 A.M. to 7:00 P.M. During that time Geno's makes an average of 1.5 cheese steak sandwiches a minute. Use the recipe below. How many pounds of steak are needed to get through this shift?
- 2. At Pat's King of Steaks, a plain steak sandwich costs \$5.75 and a cheese steak sandwich costs \$6.00. A tour group bought 32 sandwiches for a total of \$189.00. How many of each type did they buy?
- 3. In 1930, the first steak sandwich sold for 2 cents. In 2004, a cheese steak sandwich cost \$6. Assuming that cost is a linear function of time, predict the cost of a cheese steak sandwich in 2011.
- **4.** You can expect to find a line at many cheese steak stands, but service is quick. Once an order is placed, the sandwich is made and served in 1 minute and 15 seconds. Suppose it takes 18 seconds for each person in line to place an order. What is the maximum number of people who can be in line ahead of you if you want to have your sandwich in less than 10 minutes from the time you get in line?





Philly Cheese Steak Recipe

5 oz steak 2 1/2 oz. American cheese Fried onions 9 1/2 in. roll

Thinly slice steak and fry on grill. Just before it's done, cover with cheese and cook until melted. Serve on roll, topped with onions.



Cherry-Crest Farm, located in the heart of Pennsylvania Dutch Country, welcomes visitors by telling them to get lost—in an enormous cornfield maze! The design of the maze changes from year to year, but it always includes bridges and tunnels. There are also clues to discover along the way.

Find a Pattern Make a Table Solve a Simpler Problem Use Logical Reasoning

Draw a Diagram Make a Model

Guess and Test Work Backward

Use a Venn Diagram Make an Organized List

Problem Solving **Strategies**

Choose one or more strategies to solve each problem.

- 1. Corn is usually planted at 30,000 plants per acre. The Amazing Maize Maze measures 360 feet by 660 feet. Assuming that 60% of that area is covered with corn plants, about how many plants form the maze? (*Hint*: 1 acre = $43,560 \text{ ft}^2$)
- 2. Admission to Cherry-Crest Farm is \$11 for adults and \$9 for children. One group of visitors paid \$213 for admission, and there were more adults than children in the group. How many of each were in the group?

For 3, use the table.

3. Getting through the maze depends on two things: the speed at which you walk and your luck in choosing the right path. The table shows the average walking speeds of eight visitors and the time it took them to exit the maze. Predict the time it would take you to exit the maze if you walked at an average speed of 3.5 mi/h.

Average Walking Speed (mi/h)	2.5	3.0	4.0	3.1	2.8	3.9	4.0	2.7
Time to Exit Maze (min)	72	61	45	58	66	50	51	69

4. For most visitors, the time in minutes that it takes to exit the maze satisfies the inequality $|t-60| \le 15$.

However, people who have already been through the maze usually improve their time by about 7 minutes. What are the minimum and maximum times it takes to exit the maze for repeat visitors?

